# FAFL

### **Fiber Optic Cable Hardware**





SB01 with 12 splice capacity tray



SB01 with 72 splice capacity tray



Top view of new SB01 gasket (AFL No. C11508-1)

### **SB01 Splice Enclosure**

AFL's splice enclosure provides protection from all types of elements. From weather to bullets, the iron and steel construction requires no additional protective covering. Furnished with four plugged cable ports (2 aluminum and 2 plastic) for either All-Dielectric Self-Supporting (ADSS) or Optical Ground Wire (OPGW) cables, the splice enclosure can be pre-mounted to a structure before completion of the splicing phase.

With an internal capacity to store approximately 25 feet of buffer tube, the closure is more cost-effective, eliminating the need for an external coil storage bracket (with exception to stainless steel tube optical ground wire designs). The 72-fiber circular fiber tray, constructed of high impact-resistant Lexan®, enables management of up to 144 fibers.

The tray's black base and clear lid enable easy accessibility.

Ideal for electric utilities and optical cable installers, the splice enclosure is versatile and costeffective for new and existing installations.

#### **Features**

- Up to 144-fiber splice capacity, depending on cable design
- Customizable kit with no special re-entry kits required
- Splice tray constructed of high impact-resistant Lexan®
- Manufactured of iron and steel; bullet-resistant
- Pre-mountable enabling easy re-entry and access
- Unique new gasket with top-center radius eliminates the need for RTV sealant
- New C11508-1 gasket can be retrofitted to existing splice closures

### **Ordering Instructions - Step 1**

DESCRIPTION	AFL NO.
Splice Enclosure including one splice tray for 12 single fused fiber capacity, sealant, organizer tray for additional trays.	SB01
Splice Enclosure including one splice tray for 72 single fused fiber capacity. <b>Protection sleeves not included.</b>	SB01-72
Splice Enclosure including two splice trays for 72 single fused fiber capacity, a total of 144 splices. <b>Protection sleeves not included.</b>	SB01-144

Cable connector kits required to complete installation are sold separately. Refer to "Ordering Instructions" Steps 2 and 3 on the following pages to complete your order.

#### **Ordering Instructions - Step 2**

CONNECTOR KIT	APPLICATION	
SLCK, SCK, APCK	Optical Ground Wire	
BCK	All-Dielectric Self-Supporting (ADSS) Fiber Optic Cable Loose Tube Fiber Optic Cable	

Refer to page on connector kits for AFL number set-up.

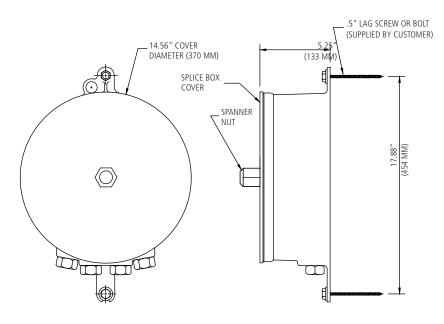


# SB01 Splice Enclosure (cont.)

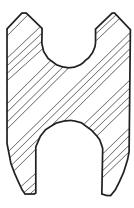
### **Specifications**

PARAMETER	VALUE
Maximum Tray Capacity (depending on tray type)	4 ST1 Trays or 2 ST72 Trays
Maximum Fiber Count (depending on tray type)	48 with ST1; 144 with (2) ST72
Weight	52 lbs. (23.57 kg)
Diameter	14.56 in. (370 mm)
Height (with cover)	5.25 in (133.35 mm)
Mounting Distance (hole to hole)	17.88 in (454.15 mm)

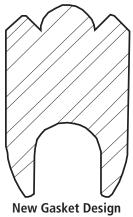
### **Dimensions**



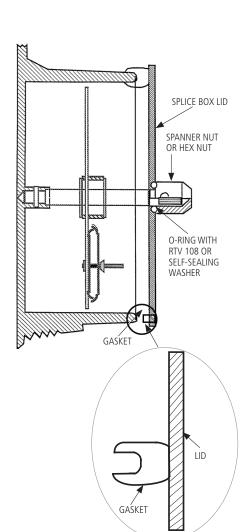
**NOTE:** Banding and steel tower adapters are available in lieu of bolts.



Old Gasket Design



(AFL No. C11508-1)





# Connector Kits for Opti-Guard and SB01 Splice Enclosures—OPGW Cable

### **Connector Kit: Optical Ground Wire**



Optical Ground Wire Connector Kit

OPGW Connector Kit

Inner Layer
Cable Type
Range Code in
SLCK = Slotted Core
SCK = MiniCore, HexaCore or PentaCore
APCK = CentraCore, AlumaCore

XXX/XXX

Cable Diameter
Range Code in
Decimal Inches
Decimal Inches
(see Table 1)
(see Table 2)

**Ordering Example:** For 0.571" diameter SX-67/49/571, which has a layer 1 total diameter of 0.358", the AFL number is SCKB569/583.

### **Table 1 – Inner Layer Range Codes**

RANGE CODE	SLOTTED CORE DIAMETER	MINICORE, HEXACORE OR PENTACORE LAYER 1 DIAMETER	CENTRACORE OR ALUMACORE PIPE DIAMETER
А	0.185 - 0.227	0.000 - 0.230	0.185 - 0.227
В	0.228 - 0.264	0.231 - 0.500	0.228 - 0.264
С	0.265 - 0.300	0.501 - 0.636	0.265 - 0.300
D	0.301 - 0.374	_	0.301 - 0.374
E	0.375 - 0.479	_	0.375 - 0.479
F	0.480 - 0.550	_	0.480 - 0.550
G	0.551 - 0.630	_	0.551 - 0.630
Н	0.631 - 0.700	_	0.631 - 0.700

### **Table 2 - Cable Diameter Range Codes**

RANGE CODE	CABLE DIAMETER RANGE	
KANGE CODE	MIN.	MAX.
225/240	0.225	0.240
241/255	0.241	0.255
256/271	0.256	0.271
272/286	0.272	0.286
287/302	0.287	0.302
303/318	0.303	0.318
319/333	0.319	0.333
334/349	0.334	0.349
350/365	0.350	0.365
366/380	0.366	0.380
381/396	0.381	0.396
397/412	0.397	0.412
413/427	0.413	0.427
428/443	0.428	0.443
444/459	0.444	0.459
460/474	0.460	0.474
475/490	0.475	0.490

RANGE CODE	CABLE DIAMETER RANGE	
KANGE CODE	MIN.	MAX.
491/506	0.491	0.506
507/521	0.507	0.521
522/537	0.522	0.537
538/553	0.538	0.553
554/568	0.554	0.568
569/583	0.569	0.583
584/599	0.584	0.599
600/615	0.600	0.615
616/630	0.616	0.630
631/646	0.631	0.646
647/662	0.647	0.662
663/677	0.663	0.677
678/693	0.678	0.693
694/708	0.694	0.708
709/727	0.709	0.727
728/740	0.728	0.740





### Connector Kits for Opti-Guard and SB01 Splice Enclosures— Black Jacket Cable

### **Connector Kit: All-Dielectric Self-Supporting Fiber Optic Cable**



All-Dielectric Self-Supporting Connector Kit







**Ordering Example:** For 0.528" diameter ADSS, the AFL number is BCK522/537.

#### **Connector Kit: Loose Tube Fiber Optic Cable**



Armored Loose Tube Connector Kit







Blank = No Additional Connector Assembly Required

F=1" Flexible Conduit Connector Required

A = Armor Ground Assembly Required

B = Armor Ground Assembly and 1" Flexible Conduit Connector Required

**Ordering Example:** For 0.510" armored loose tube (duct) cable with flexible conduit and armor ground connections, the AFL number is BCK507/521B.

#### Table 1

RANGE CODE	CABLE DIAM	ETER RANGE
KANGE CODE	MIN.	MAX.
225/240	0.225	0.240
241/255	0.241	0.255
256/271	0.256	0.271
272/286	0.272	0.286
287/302	0.287	0.302
303/318	0.303	0.318
319/333	0.319	0.333
334/349	0.334	0.349
350/365	0.350	0.365
366/380	0.366	0.380
381/396	0.381	0.396
397/412	0.397	0.412
413/427	0.413	0.427
428/443	0.428	0.443
444/459	0.444	0.459
460/474	0.460	0.474
475/490	0.475	0.490

DANCE CODE	CABLE DIAMETER RANGE	
RANGE CODE	MIN.	MAX.
491/506	0.491	0.506
507/521	0.507	0.521
522/537	0.522	0.537
538/553	0.538	0.553
554/568	0.554	0.568
569/583	0.569	0.583
584/599	0.584	0.599
600/615	0.600	0.615
616/630	0.616	0.630
631/646	0.631	0.646
647/662	0.647	0.662
663/677	0.663	0.677
678/693	0.678	0.693
694/708	0.694	0.708
709/727	0.709	0.727
728/740	0.728	0.740





### **SB01 Splice Enclosures Accessories**

### **Ordering Instructions - Step 3**

The SB01 includes accessories that allow for up to 12 fiber splices. Additional components shown below may be ordered when more than 12 splices are required.



### **Splice Tray**

The SB01 Splice Tray organizes and protects the fiber splices.

#### **Features**

- 12 single-fused fiber splice capacity
- Includes 13 splice protection sleeves

### **Ordering Information**

MODEL	AFL NO.
SB01 Splice Tray	ST1



### **TT1 Transition Tray**

The SB01 Transition Tray is used to divide fibers into groups for routing into splice trays. To be used for OPGW cables containing stainless steel tubes.

#### **Features**

- 48 fiber capacity
- Used in conjunction with SB01 Furcation Kit
- Not required for ST1-72 tray
- Not required with AlumaCore OPGW designs

#### **Ordering Information**

MODEL	AFL NO.
SB01 Transition Tray	TT1



### 72 Fiber Splice Tray

The 72 Fiber Splice Tray is used to organize and protect up to 72 single fused fibers in the SB01 splice enclosure.

### **Features**

- 72 single-fused fiber splice capacity
- Protection sleeves sold separately

### **Ordering Information**

MODEL	AFL NO.
72 Fiber Splice Tray	ST1-72



### **SB01 Furcation Kit**

The SB01 Furcation Kit includes the materials required to properly divide fibers into groups inside the SB01 splice enclosure.

#### **Features**

- Contains tubing to protect and guide fibers inside the splice enclosure
- Includes cable ties to secure buffer tubes to the splice tray

### **Ordering Information**

MODEL	AFL NO.
SB01 Furcation Kit	SB01FK