SINGLE CIRCUIT **TRACK**

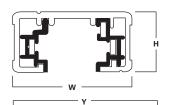
FEATURES

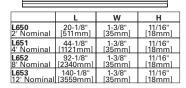
- Miniature track provides versitility for every lighting need
- Miniature track is only 11/16" (17.5mm) deep by 1-3/8" (35mm) wide
- Connectors simply push into the ends of the track eliminating splicing
- Entire track system is fully polarized and grounded
- Channel is extruded aluminum with .060" nominal wall thickness
 Solid copper buss bars encased in rigid extruded PVC insulators
- Polarized connectors and end caps are molded polycarbonate
- Electrical capacity is 20 Amps
- Finishes: White (P) and Black (MB)

Compliances may not apply to all product configurations. Please consult the product spec sheet for compliance details. COMPLIANCES: UL/cUL Listed, CSA Listed









ORDERING INFORMATION

SAMPLE NUMBER: L651MB

Track	Finishes	Connectors (Order Separately)	Accessories (Order Separately)	Current Limiters (Order Separately)
L650=2' Miniature Single Circuit Track System L651=4' Miniature Single Circuit Track System L652=8' Miniature Single Circuit Track System L653=12' Miniature Single Circuit Track System	MB=Black P=White	DE600=Dead End L900=Cutbox Box Cover L901=Live End Connector L903=Straight Connector L903=Straight Connector L904="L" Connector L905="T" Connector L906="X" Connector L906="X" Connector L907=Outlet Box for Use with T-Bar Ceiling L908=Mini Joiner L909=Floating Canopy Connector L909=Cord and Plug Connector L979=Conduit Continuation Kit L980=Live End Conduit Adapter Finishes MB=Black P=White	L48=48" Steel Stem L951=Wire Way Cover for Pendant Assembly Kit L983=T-Bar Attachment Clip L992=Pendant Kit assembly L994=Pendant Adapter Finishes MB=Black P=White	Current Limiter-Center Feed LC903CB120=120W (1A @ 120V) LC903CB120=120W (10A @ 120V) LC903CB300=300W (2.5A @ 120V) LC903CB600=600W (5A @ 120V) LC903CB960=960W (8A @ 120V) Current Limiter-End Feed LC901CB120=120W (1A @ 120V) LC901CB1200=1200W (10A @ 120V) LC901CB300=300W (2.5A @ 120V) LC901CB600=600W (5A @ 120V) LC901CB600=600W (5A @ 120V) LC901CB600=600W (5A @ 120V) LC901CB960=960W (8A @ 120V) Finishes MB=Black P=White

CONNECTORS AND ACCESSORIES



L900 Outlet Box Cover



L901 Live End Connector



L902 Flexible Connector



L903 Straight Connector




L904 L Connector



L905 T Connector



L906 X Connector



L907 Outlet Box for use with T-Bar Ceiling



L908 Mini Joiner



L909 Floating Canopy and Connector



L950 Cord and Plug Connector



L951 Wire Way Cover for Pendant Assembly Kit



L979 Conduit Continuation Kit



L980 Live End Conduit Adapter



L983 T-Bar Attachment Clip



L992 Pendant Kit Assembly



L994 45° Pendant Adapter



DE600 Dead End



LC901 Current Limiter

Specifications and dimensions subject to change without notice. Consult your Cooper Lighting Representative or visit www.cooperlighting.com for available options, accessories and ordering information.