


# CLASS CC AND MIDGET FUSE BLOCK ACCESSORIES

### FBDIN1 Rail Adapter



#### Features/Benefits

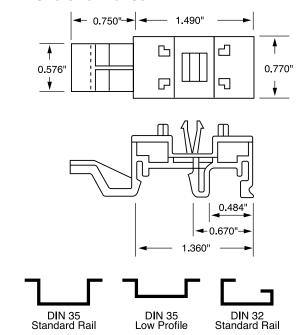
- DIN Rail adaptor for 30 A Midget, Class CC and Class G fuse blocks
- Patented design with no tools necessary for installation
- Permits snap-mounting of 30 A Midget, Class CC and Class G fuse blocks to standard and low profile 35 mm symmetrical DIN rails and 32 mm asymmetrical DIN rails
- Easy removal via disconnect tab

#### **Web Resources**

For additional technical information visit:

Littelfuse.com/fbdin1

#### **Dimensions Inches**



#### **Recommended Fuse Blocks**

Midget-Style, Class CC and Class G

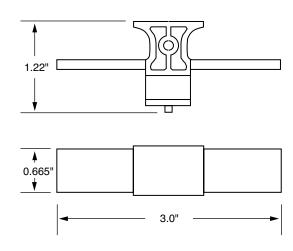
\*New LF Series fuse holders with built-in DIN rail mount available.

## SPL001 Cover Puller



#### Features/Benefits

- 600 V 1/10-30 A Class CC and Midget fuse cover puller that offers increased protection when removing fuses
- Simple removal without the need for a separate puller
- Meets Dead Front requirements
- Easily gangable with 1/8" diameter wire
- For use with all 600 V Class CC and Midget 1/10-30 A fuses
- Label provided for easy fuse identification



#### **Recommended Fuse Blocks**

L60030C99 L60030M

#### Web Resources

For additional technical information visit:

Littelfuse.com/spl001