

FEATURES & SPECIFICATIONS

INTENDED USE — Specification-grade emergency ballast operates one or two lamps (4' or shorter) or one 8' lamp. Factory or field installed within fluorescent fixture ballast channel. Upon interruption of normal power battery pack automatically strikes and operates lamps at reduced light output, providing glare-free illumination for 90 minutes.

CONSTRUCTION — Durable thermoplastic/metal housing resists impact, scratches, and corrosion. UL-94V-0 flame rating.

Reduced-profile footprint fits in the tightest applications.

Polarized quick-connect pilot light/test switch assembly simplifies installation.

Pilot light and test switch provide visual and manual means of monitoring system operation.

U.S. Patent No. 6,522,147; 5,814,971; 6,577,136; D550,154.

PERFORMANCE — Lamp selector switch optimizes single or dual lamp performance.

Operates one or two 2'-4' fluorescent T8_T12 lamps, one 2'-4' fluorescent T5, T8, or T12, H0, long compact (biax) or one 6'-8' fluorescent T8_T12 for 90 minutes. Compatible with T8 and T5 electronic, T12 magnetic, instant start, rapid start, and slimline ballasts. New AC ballasts with EOL (end of life) protection may require EOL accessory (ELA PSPRSB) to ensure normal AC mode operation.

ELECTRICAL — Multi-voltage input capability (120V-277V; 50-60 Hz).

Constant current-type charger. Input circuit provides high efficiency and reliable operation.

High-efficiency push-pull inverter is the most effective method of converting DC power to AC power. It provides maximum light output, battery life and reliability.

BATTERY — Sealed, maintenance-free, high-temperature nickel-cadmium battery. Automatic battery recharge after 90-minute discharge. Fully charged after 24 hours.

INSTALLATION — Patented Quick-Disconnect connector system allows for quick and easy replacements at end of life without rewiring.

Mounts concealed within fixture wireway for clean appearance and protection against vandalism; or mounts on outside of fixture housing if internal space is limited. Two 1/2" holes in fixture channel permit mounting of test switch/pilot light behind fixture lens.

External mounting requires a remote mounting enclosure (ELA PSRME).

Compact size (13-5/16" L x 2-3/16" W x 1-3/16" H) fits in a variety of fluorescent fixtures: troffers, volumetric recessed, industrials, commercials and strips.

Unit wires two ways: on night light circuit (permanently energized) or on switchable circuit (unswitched circuit to battery charger and switched circuit to the fixture ballast). Unit will strike normally off lamp. Unit mounting centers are identical to a standard ballast.

LISTINGS — UL listed. 0° - 50°C (32° - 122°F). Meets UL 924, NFPA 101 (current Life Safety Code), NEC and OSHA illumination standards.

Standard unit is UL approved for installation in sealed and gasketed fixtures.

See PS1400DW specification sheet for product UL approved for use in wet and damp location fixtures.

WARRANTY — 5-year limited warranty. Complete warranty terms located at:

www.acuitybrands.com/CustomerResources/Terms and conditions.aspx

Note: Actual performance may differ as a result of end-user environment and application. Specifications subject to change without notice.

Catalog Number

Notes

Type

1400 Lumen Reduced-Profile

PS1400QD MVOLT



Q-D QUICK DISCONNECT

H - 1-3/16" W - 2-3/16" L - 13-5/16" Weight: 2.5 lbs (1.333 kg)

ORDERING INFORMATION

For shortest lead times, configure product using bolded options.

PS1400QD MVOLT		
Series	Options	
PS1400QD MVOLT Emergency ballast	PSBCEB2 SD	CEC Title 20 module ¹ Self-diagnostics ^{2,3,4}

Accessories: Order as separate catalog number. ELA TSPLP Remote or replacement test switch pilot light; mounts up to 25' away from fixture 5 ELA TSPLPSD Remote or replacement test switch pilot light for self-diagnostics; mounts up to 25' away from fixture 5 ELA PSMKSD External mounting kit for self-diagnostics module 5 ELA PSRME External mounting box enclosure PSQ500QD MVOLT, PS600QD and PS1400QD MVOLT 5 ELA PSPRSB Field-installabe interface for enhanced compatibility with lamp EOL protection ballasts 4.5 PSSD2 Field-installable self-diagnostics module 2

Notes

- 1 Not available with SD option.
- 2 Self-diagnostics (PSSD2) module ships separately. See PSSD2 spec sheet for more details.

Example: PS1400QD MVOLT PSBCEB2

- ${\it 3}\quad {\it Compatible with lamp EOL protection ballasts}.$
- 4 ELA PSPRSB not required with SD option.
- 5 See <u>ELA-RTS-TSPLP-PSTS-PSPRSB</u> and <u>ELA-PSMK-PSMKSD-PSDMT-PSRME</u> spec sheets for more details.

EMERGENCY PS1400QD MVOLT

SPECIFICATIONS

BATTERY				
Sealed Nickel-Cadmium				
Voltage	Typical Shelf life ¹	Typical life ¹	Maintenance ²	Optimum temperature³
9.4V	3 years	7-9 years	none	32–100° F

Notes

- 1 At 77°F.
- 2 All life safety equipment, including emergency lighting for path of egress must be tested in accordance with all National Fire Protection Association (NFPA) and local codes. Failure to perform the required testing could jeopardize the safety of occupants and will void all warranties.
- 3 Ambient temperature range where unit will provide capacity for 90 minutes. Higher and lower temperatures affect life and capacity. Consult factory for detailed information.

ELECTRICAL

	Maximum AC input			
Volts	Amps	Watts		
120	.27	3.3		
277	.29	3.2		

LAMP COMPATIBILITY

Туре	Descriptions	Length	Wattage	No. of Lamps
Linear	T5/T5H0	24"-48"	14-54	1
	T8/T12	24"-48"	16-40	1 or 2
	T8/T12	60"-96"	40-75	1 or 2
	T12 H0/VH0	24"-96"	35/215	1
CFL (4-pin)	Twin-Tube	N/A	9-55	1
	Quad-Tube	N/A	13-26	1 or 2
	Triple-Tube	N/A	18-32	1 or 2
	Triple-Tube	N/A	42	1
Other	Т9	Circuline	20-40	1
	2D	2D	28-38	1

INITIAL LUMEN OUTPUT TABLE

Туре	Description	1 Lamp (lm)	2 Lamps (lm)
	FP14/T5	800	NC
	FP245T5/H0	700	NC
T5/T5H0	FP28T5	1450	NC
	FP54T5/H0 (49W)	1100	NC
	FP54T5/H0 (54W)	900	NC
	F17T8	850	950
Т8	F32T8	1450	1450
	FB31T8	1400	1400
CFL	CF40	950	NC
	FT40DL28W	1050	NC

NC = Not compatible

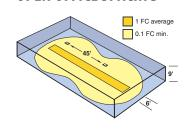
Initial lumen output measured at 25°C ambient temperature.

RECOMMENDED SPACING

One Footcandle Average Fixture-to-Fixture Spacing Guidelines PS1400QD MVOLT

	Application	T8 Lensed Troffer	T8 Parabolic	T8 Direct/Indirect
2x4	Open Office	47'	45'	47'
	Corrdior	57'	53'	59'
242	Open Office	47'	38'	47'
2x2	Corrdior	54'	49'	53

OPEN OFFICE SPACING

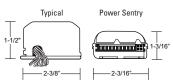


Meets Life Safety Code standard minimum illuminance of 0.1FC and average illuminance of 1.0 FC. Assumes 3 T8 lamps in each fixture, 6-foot wide path of egress, ceiling height 9' and reflectances of 80/50/20.

Fluorescent Battery Pack: PS1400QD MVOLT Fluorescent Fixture: 2x4 Parabolic Lamp Type: F32T8

MOUNTING

All dimensions are inches (millimeters).



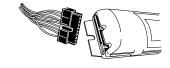
the tightest of applications

New reduced-profile design fits in

Cross section end view: Length: 13-5/16 inches Shipping weight: 2.0 lbs (0.68 kg).

KEY FEATURES

Quick-Disconnect wiring system



KEY OPTIONS

Self Diagnostics Module

