

# smartlockpro®

# Extra-Heavy Duty Self-Test GFCI Receptacles

Industrial & Hospital Grade




















# Extra-Heavy Duty Industrial & Hospital Grade Self-Test GFCI Receptacles



### Additional Features & Benefits

- Patented bridge contact design provides individual sets of contacts for GFCI receptacle face and downstream receptacles; no power will be delivered to receptacle face if improperly wired (line-load reversed)
- Improved immunity to high frequency noise reduces nuisance tripping
- Advanced electronics provides superior resistance to electrical surges and over-voltages
- Low-profile design is easy to install in all electrical boxes
- Patented SmartlockPro® protection prevents resetting when ground fault protection has been lost



### New Revision to UL Standard 943 for GFCIs

Underwriters Laboratories (UL) standards now require newly manufactured GFCIs to be auto-monitoring (self-testing) by conducting an internal test to confirm that protected power is available.

Our complete line of Class A self-test GFCIs periodically conduct an automatic internal test to confirm that protected power is available. If the GFCI detects a problem, one or more of the following will occur:

- Power will be denied (trip with the inability to reset)
- Trip with the ability to reset, subject to the next auto-monitoring test cycle or repeatedly trip
- Visual indication

### Status Indicator Light

Leviton GFCI devices feature an LED Status Indicator Light which provides a visual indication to the user of the status of GFCI protection. This is a convenient way to check the level of protection at-a-glance.

#### **GREEN LED - NORMAL OPERATION**

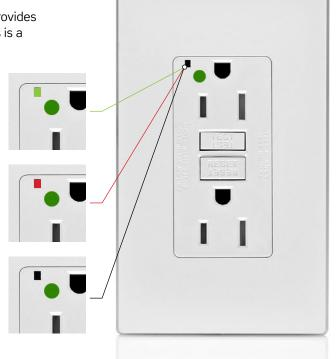
• GFCI has passed self-test and is providing power

#### **RED LED - ALERT!**

- Blinking Initial self-test upon first power up
- Solid or blinking Press TEST and RESET buttons to reset GFCI
- If GFCI will not reset OR solid or blinking red continues, replace device

#### **NO LED - NO POWER**

- GFCI in tripped state
- Press RESET button
- If GFCI will not reset, no power on the circuit



### **Extra-Heavy Duty Self-Test GFCI Receptacles**



#### **Ordering Information**

Extra-H	Extra-Heavy Duty Industrial Grade Self-Test GFCI Receptacles - Wallplate Not Included							
Color		Cat. No.			Cat. No.			
		NEMA	5-15R		NEMA 5-20R			
		15A-125V @ Receptacle 20A-125V Feed-Through				20A-125V @ Receptacle 20A-125V Feed-Through		
	WR & TR	Pilot Light	Isolated Ground	Leaded	WR & TR	Pilot Light	Isolated Ground	Leaded
Brown	G5262-WT	GFPL1-PL	*	*	G5362-WT	GFPL2-PL	*	*
Ivory	G5262-WTI	GFPL1-PLI	*	GFTR1-5LI	G5362-WTI	GFPL2-PLI	*	GFTR2-5LI
White	G5262-WTW	GFPL1-PLW	*	GFTR1-5LW	G5362-WTW	GFPL2-PLW	*	GFTR2-5LW
Black	G5262-WTE	GFPL1-PLE	*	*	G5362-WTE	GFPL2-PLE	*	*
Gray	G5262-WTG	GFPL1-PLG	*	*	G5362-WTG	GFPL2-PLG	*	*
Lt. Almd	G5262-WTT	GFPL1-PLT	*	*	G5362-WTT	GFPL2-PLT	*	*
Red	G5262-WTR	GFPL1-PLR	*	*	G5362-WTR	GFPL2-PLR	*	*
Orange	*	*	GFTR1-IGO	*	*	*	GFTR2-IGO	*

<sup>\*</sup>Available upon special request

## Available in the following configurations:

- Tamper-Resistant & Non-Tamper-Resistant
- Weather/ Tamper-Resistant
- Isolated Ground/ Tamper-Resistant
- Leaded/ Tamper-Resistant
- Pilot Light/ Tamper-Resistant

Extra-H	xtra-Heavy Duty Hospital Grade Self-Test GFCI Receptacles - Matching Wallplate Included									
Color			Cat. No.			Cat. No.				
			NEMA 5-15R				NEMA 5-20R			
	15A-125V @ Receptacle 20A-125V Feed-Through				20A-125V @ Receptacle 20A-125V Feed-Through					
	Non-TR TR		WR & TR*	Non	Non-TR TR		R	WR & TR*		
	Standard	NAFTA	Standard	NAFTA	Standard	Standard	NAFTA	Standard	NAFTA	Standard
Brown	GFNT1-HG	GFNT1-HF	GFTR1-HG	GFTR1-HF	GFWT1-HG	GFNT2-HG	GFNT2-HF	GFTR2-HG	GFTR2-HF	GFWT2-HG
Ivory	GFNT1-HGI	GFNT1-HFI	GFTR1-HGI	GFTR1-HFI	GFWT1-HGI	GFNT2-HGI	GFNT2-HFI	GFTR2-HGI	GFTR2-HFI	GFWT2-HGI
White	GFNT1-HGW	GFNT1-HFW	GFTR1-HGW	GFTR1-HFW	GFWT1-HGW	GFNT2-HGW	GFNT2-HFW	GFTR2-HGW	GFTR2-HFW	GFWT2-HGW
Black	GFNT1-HGE	GFNT1-HFE	GFTR1-HGE	GFTR1-HFE	GFWT1-HGE	GFNT2-HGE	GFNT2-HFE	GFTR2-HGE	GFTR2-HFE	GFWT2-HGE
Gray	GFNT1-HGG	GFNT1-HFG	GFTR1-HGG	GFTR1-HFG	GFWT1-HGG	GFNT2-HGG	GFNT2-HFG	GFTR2-HGG	GFTR2-HFG	GFWT2-HGG
L. Almd	GFNT1-HGT	GFNT1-HFT	GFTR1-HGT	GFTR1-HFT	GFWT1-HGT	GFNT2-HGT	GFNT2-HFT	GFTR2-HGT	GFTR2-HFT	GFWT2-HGT
Red	GFNT1-HGR	GFNT1-HFR	GFTR1-HGR	GFTR1-HFR	GFWT1-HGR	GFNT2-HGR	GFNT2-HFR	GFTR2-HGR	GFTR2-HFR	GFWT2-HGR

<sup>\*</sup>Wallplates not included with WR & TR configurations

#### **Additional Features & Benefits**

#### Weather-Resistant:

- Designed for wet and damp locations to meet the requirements of NEC® Section 406.8
- Nickel Plated steel strap and stainless steel screws
- Conformal coated PC board to protect critical components from moisture
- Cold impact resistance
- UV stabilized plastics

#### **NAFTA Compliant:**

 Suitable for installation where compliance with the Buy American Act is desirable

#### **Isolated Ground:**

- Isolated ground receptacles isolate the strap/ground lead to reduce electrical noise interference to sensitive electronic equipment
- Isolated ground terminal pre-wired with #12 AWG stranded wire for quick assembly

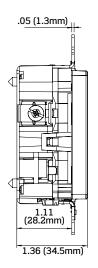
#### Leaded:

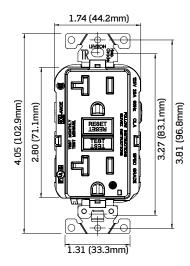
 Includes 6" long #12 AWG TEW line & load leads plus a ground wire to significantly reduce installation times

#### Pilot Light:

- Ideal for equipment protection on dedicated branch circuits
- High-visibility LED provides a visual indication of power status - ideal for applications where receptacles are not easily accessible

#### Typical for GFNT2-HG





#### **Specifications**

AC Horsepower Rating			
At Rated Voltage	1 HP		
Electrical Specifications			
Grounding	Self-Grounding Clip (Isolated Ground Model Separates Ground Terminal from Ground Strap)		
Pole	2		
Wire	3		
Short Circuit Current Rating	10kA		
<b>Environmental Specifications</b>			
Flammability	Rated V-0 per UL94		
Operating Temperature	-35°C to +66°C		
Material Specifications			
Face Material	PBT		
Body Material	Polycarbonate		
Terminal Screws	Plated Steel		
Terminal Screws (WR Only)	Stainless Steel		
Terminal Clamp	Brass		
Line Contacts	Brass		
Grounding Screws	Plated Steel		
Grounding Screws (WR Only)	Stainless Steel		
Strap Material	Galvanized Steel		
Strap Material (WR Only)	Nickel Plated Steel		
Ground Clip	Brass		
Shutter Mechanism (TR Only)	Acetal		
Mechanical Specifications			
Terminal ID	Brass-Hot, Green-Ground, Silver-Neutral		
Terminal ID – WR Only	Black-Hot, Green-Ground, Silver-Neutral		
Lead ID (Leaded Only)	Black-Hot, White -Neutral, Green-Ground		
Terminal Accom.	#14-#10 AWG Solid or Stranded		
Termination	Back & side wiring, external wire clamps (2 wires/terminal)		
Wire Leads (Leaded Only)	6" long #12 AWG TEW line & load leads plus ground lead		
Product ID	Ratings are permanently marked on device		
Standards & Certifications			
NEMA	WD-1 & WD-6		
ANSI	C-73		
Certification/Listing	UL, CSA, NOM-ANCE		
Applicable Standards	UL 943, UL 498, CSA C22.2 No. 42 & 144, FedSpec W-C-596		
Warranty			
Product Warranty	2 Year Limited		

### **Hospital Grade Guidelight Self-Test GFCI Receptacles**



#### **Ordering Information**

Hospital Grade Guidelight Self-Test GFCI Receptacles				
Color	Cat. No.	Cat. No.		
	NEMA 5-15R	NEMA 5-20R		
	15A-125V @ Receptacle 20A-125V Feed-Through 20A-125V Feed-Through			
	TR	TR		
Brown GFNL1-HG		GFNL2-HG		
Ivory GFNL1-HGI		GFNL2-HGI		
White	Vhite GFNL1-HGW GFNL2-HGW			
Black	Black GFNL1-HGE GFNL2-HGE			
Gray GFNL1-HGG		GFNL2-HGG		
Lt. Almd GFNL1-HGT GFNL2-HGT		GFNL2-HGT		
Red	GFNL1-HGR	GFNL2-HGR		

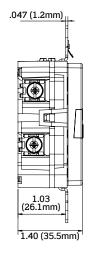
#### **Additional Features & Benefits**

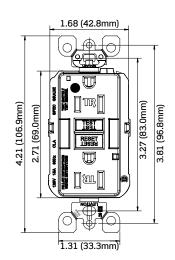
- Sensor provides automatic ON/OFF illumination based on ambient lighting
- Dual lens provides visible light with a variety of plugs or transformers
- Custom designed lenses with edge-mounted LEDs improve light dispersion
- Saves space by eliminating the need to use an outlet or a plug-in night light
- Power indication LED, white to match guidelight LED's
- Wallplate not included

#### **Specifications**

AC Horsepower Rating			
At Rated Voltage	1 HP		
<b>Electrical Specifications</b>			
Grounding	Self-Grounding		
Pole	2		
Wire	3		
Short Circuit Current Rating	10kA		
<b>Environmental Specifications</b>			
Flammability	Rated V-0 per UL94		
Operating Temperature	-35°C to +66°C		
Material Specifications			
Face Material	PBT		
Body Material	Polycarbonate		
Terminal Screws	Plated Steel		
Terminal Clamp	Brass		
Line Contacts	Brass		
Grounding Screws	Plated Steel		
Strap Material	Galvanized Steel		
Ground Clip	Brass		
Shutter Mechanism	Acetal		
Mechanical Specifications			
Terminal ID	Brass-Hot, Green-Ground, Silver-Neutral		
Terminal Accom.	#14-#10 AWG Solid or Stranded		
Product ID.	Ratings are permanently marked on device		
Standards & Certifications			
NEMA	WD-1 & WD-6		
ANSI	C-73		
Certification/Listing	UL, CSA, NOM-ANCE		
Applicable Standards	UL 943, UL 498, CSA C22.2 No. 42 & 144, FedSpec W-C-596		
Warranty			
Product Warranty	2 Year Limited		

#### Typical for GFNL1-HG





### Lev-Lok® Self-Test GFCI Receptacles



#### **Ordering Information**

Extra-Heavy Duty Industrial Grade Lev-Lok Self-Test GFCI Receptacles						
Color	Cat.	No.	Cat. No.			
	NEMA	5-15R	NEMA 5-20R			
		Receptacle eed-Through	20A-125V @ Receptacle 20A-125V Feed-Through			
	Non-TR TR		Non-TR	TR		
Brown	MGFN1	MGFT1	MGFN2	MGFT2		
Ivory	MGFN1-I	MGFT1-I	MGFN2-I	MGFT2-I		
White	MGFN1-W	MGFT1-W	MGFN2-W	MGFT2-W		
Black	MGFN1-E MGFT1-E		MGFN2-E	MGFT2-E		
Gray	MGFN1-GY	MGFT1-GY	MGFN2-GY	MGFT2-GY		
Lt. Almd	MGFN1-T MGFT1-T		MGFN2-T	MGFT2-T		
Red	MGFN1-R	MGFT1-R	MGFN2-R	MGFT2-R		

Extra-Heavy Duty Hospital Grade Lev-Lok Self-Test GFCI Receptacles						
Color	Cat. No.		Cat. No.			
	NEMA	5-15R	NEMA 5-20R			
	15A-125V @ Receptacle 20A-125V Feed-Through		20A-125V @ Receptacle 20A-125V Feed-Through			
	Non-TR	TR	Non-TR	TR		
Brown	MGFN1-HG	MGFT1-HG	MGFN2-HG	MGFT2-HG		
Ivory	MGFN1- HGI	MGFT1-HGI	MGFN2-HGI	MGFT2-HGI		
White	MGFN1-HGW	MGFT1-HGW	MGFN2-HGW	MGFT2-HGW		
Black	MGFN1-HGE	MGFT1-HGE	MGFN2-HGE	MGFT2-HGE		
Gray	MGFN1-HGG	MGFT1-HGG	MGFN2-HGG	MGFT2-HGG		
Lt. Almd	MGFN1-HGT	MGFT1-HGT	MGFN2-HGT	MGFT2-HGT		
Red	MGFN1-HGR	MGFT1-HGR	MGFN2-HGR	MGFT2-HGR		

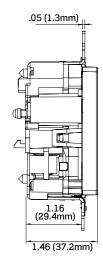
#### **Additional Features & Benefits**

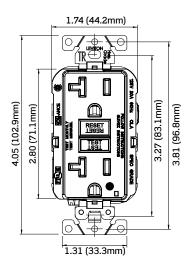
- Only Modular GFCI currently available on the market with feed-through terminals for downstream protection
- All modules have a Circuit ID Label for ease of identification
- Solid brass locking pins for strong, secure connection between receptacle & wiring module
- Use with Leviton Cat. MSTWL series wiring modules available with stranded or solid leads as well as push wire connectors
- Wallplate and wiring module not included

#### **Specifications**

AC Horsepower Rating				
At Rated Voltage	1 HP			
Electrical Specifications				
Grounding	Self-Grounding			
Pole	2			
Wire	3			
Short Circuit Current Rating	2kA			
Feed-Thru Current	20A			
<b>Environmental Specifications</b>				
Flammability	Rated V-0 per UL94			
Operating Temperature	-35°C to +66°C			
Material Specifications				
Face Material	PBT			
Body Material	Polycarbonate			
Terminal Screws (Load Side)	Plated Steel			
Terminal Clamp	Brass			
Line Contacts	Brass			
Strap Material	Galvanized Steel			
Ground Clip	Brass			
Shutter Mechanism (TR Only)	Acetal			
Mechanical Specifications				
Product ID.	Ratings are permanently marked on device			
Line Side Termination	Leviton Cat. MSTWL Wiring Modules			
Load Side Termination	#14- #10 AWG Solid or Stranded			
Standards & Certifications				
NEMA	WD-1 & WD-6			
ANSI	C-73			
Certification/Listing	cULus, NOM-ANCE			
Applicable Standards	UL 943, UL 498, CSA C22.2 No. 42 & 144, FedSpec W-C-596			
Warranty				
Product Warranty	2 Year Limited			

#### Typical for MGFT2-HG





### **DIN-Rail Self-Test GFCI Receptacles**



#### **Ordering Information**

Extra-Heavy Duty Industrial Grade DIN-Rail Self-Test GFCI Receptacle				
Color	Cat. No. Cat. No.			
	NEMA 5-15R NEMA 5-20R			
	15A-125V @ Receptacle 20A-125V Feed-Through 20A-125V Feed-Through			
Black	GFNT1-DIN GFNT2-DIN			

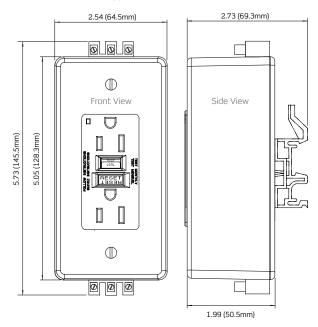
#### **Additional Features & Benefits**

- Mounting clip provides easy installation in equipment cabinets
- GFCI has two terminal blocks, one for the line side and one for feed-thru
- Terminal block accepts #22-#12 AWG conductors

#### **Specifications**

-				
AC Horsepower Rating				
At Rated Voltage	1 HP			
Electrical Specifications				
Grounding	Self-Grounding			
Pole	2			
Wire	3			
Short Circuit Current Rating	10kA			
<b>Environmental Specifications</b>				
Flammability	Rated V-0 per UL94			
Operating Temperature	-35°C to +66°C			
Material Specifications				
Face Material	PBT			
Enclosure Base	Polycarbonate			
Enclosure Cover	Polycarbonate			
Line Contacts	Brass			
Mechanical Specifications				
Product ID.	Ratings are permanently marked on device			
Standards & Certifications				
NEMA	WD-1 & WD-6			
ANSI	C-73			
Certification/Listing	cURus			
Applicable Standards	UL 943, UL 498, CSA C22.2 No. 42 & 144, FedSpec W-C-596			
Warranty				
Product Warranty	2 Year Limited			

#### Typical for GFNT1-DIN



**Visit our Website at:** www.leviton.com/industrial email: industrial@leviton.com

**Leviton Manufacturing Co., Inc.** 201 N Service Rd, Melville, NY 11747 Telephone: 1-800-323-8920 • FAX: 1-800-832-9538 Tech Line (8:30AM-7:30PM E.S.T. Monday-Friday): 1-800-824-3005

