24V Side-Lit Non-Encapsulated LED Tape Light

Source: 1.05W/ft. LED 70lm/ft.

Type		
Project		
Catalog No.		
Notes		_

PRODUCT DESCRIPTION

24V Side-Lit LED Tape has the same performance features as the standard tape light, but instead of project the light straight, the light is projected to the side, parallel to the mounting surface of the tape. For example, when mounted under a cabinet in a horizontal position, the light projects sideways toward the back splash with minimal LED image on the counter top.

FEATURES

- · Available in 16' roll, 12" section, and 4" section
- · 70 lumens per foot
- · Separable every 12", easily disconnected and connected without soldering
- · Field cuttable every 4" or 6 LEDs
- Easy to install; pre-applied 3M™ tape or 15 acrylic mounting clips (included with roll)
- · Single color illumination in 2700K or 3000K
- · No soldering or additional wiring is required

INCLUDED WITH EVERY 16' ROLL

(1) 16' Tape Light Roll with 12" separable sections, (15) Acrylic Mounting Clips with screws [NATL-401], and (1) 9" Power Line Interconnector [NATL-509].

SPECIFICATION

Construction: The tape can be cut every 4" at marked intervals, cutting does not effect circuit. LED Tape Light is also separable every 12", simply separate pieces as this eliminates soldering when using partial rolls.

Mounting: Each Tape Light includes pre-applied 3M™ adhesive tape for simple installation. Optional channels and clear acrylic clips are available.

LIMITATIONS

- · Not rated or warranted for enclosed applications
- · Tape light and most accessories are not rated for in-wall installation (NATL-W16-2 is rated for in-wall installations)
- · Do not install in where LED chips are exposed to direct sunlight, as damage to the phosphor will occur

ELECTRICAL

Input Voltage: 24V

Lumens / Wattage: 70lm / 1.05W per foot Color Temperature: 2700K or 3000K Color Rendering Index: 80 CRI Operating Temperature: -25°C to 45°C Dimming: Dimmable with Dimmable LED Driver

Maximum Run Length: 64'

LABELS AND LISTINGS

- cULus Listed for Damp Locations
- · 3-Year Limited Warranty







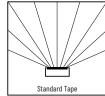


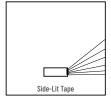
PRODUCT IMAGES & DIMENSIONS












24V Side-Lit Non-Encapsulated LED Tape Light

Length / Finish	CCT / CRI	Section Length
NUTP9-16LED = 16' Roll / Amber finish	27 = 2700K / 80 CRI	(blank) = 16' Roll
NUTP9-LED = Section / Amber finish	30 = 3000K / 80 CRI	/4 = 4" Section
		/12 = 12" Section

Example: NUTP9-LED30/12 = 12" 24V Side-Lit LED Tape Light, 3000 K / 80 CRI



24V Side-Lit Non-Encapsulated LED Tape Light Accessories





"Y" Splitter Cable

NATL-300W

Allows splitting the Tape Light from a run or driver, into two separate runs.



X-Splitter Cable

NATL-301W

Allows splitting the Tape Light from a run or driver, into three separate runs.



Interconnection Cable

NATL-202W 2" Cable NATL-206W 6" Cable NATI-218W 18" Cable NATL-236W 36" Cable NATL-272W 72" Cable

Allows easy linking of two Tape Light sections. Cables are flexible and can be moved in any direction, or be joined together for custom lengths.



Power Line Interconnector

NATI-509W 9" Cable

Connects any Tape Light run to a driver. (1) Power line interconnector is included with every Tape Light roll/kit.



Power Line Interconnector with On/Off Switch

NATL-511W 11" Cable

Allows individual switching on any Tape Light run, and connect LED Tape Light run directly to LED Driver.



Shrink Wrap Tube

NATL-400 Pack of 5

Seals connection made in the field Necessary to maintain cULus listing. Two shrink wrap tubes are included with every Tape Light roll and section.



End Cap

NATL-403 NATL-403W

Covers open end of Tape Light.



Clear Acrylic Mounting Clips

NATL-401

Black

White

Use in conjunction with adhesive backing to attach Tape Light to a surface. Pack of 15 clear acrylic mounting clips are included with every Tape Light roll.

Pack of 15



4' Plastic Channel

NATL-420B Black NATL-420W White


Mounts Tape Light to various surfaces. Tape Light snaps into the channel. Field cuttable.



Mounting Clips for Channels

NATL-CMC Pack of 15

Mounting clips for NATL-C23, NATL-C24 and NATL-C27. Pack includes 15 mounting clips.



4' Shallow Recessed Channel

Used to mount tape light recessed in a surface. Plastic diffuser and end caps included. Field cuttable.



4' Shallow Recessed Channel

NATI 2-C23A Aluminum

Used to mount tape light recessed in a surface. Diffused lens, end caps and mounting hardware are included. Field cuttable.

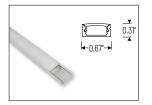


4' Shallow Channels

NATI-C24A NATL-C24B

Aluminum Black NATL-C24W White

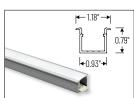
Used to mount tape light to various surfaces. Plastic diffuser and end caps included. Field cuttable.



4' Shallow Channel

NATL2-C24A Aluminum

Used to mount tape light to various surfaces. Diffused lens, end caps and mounting hardware are included. Field cuttable.



4' Deep Recessed Channel

NATL-C25A

Aluminum

Used to mount tape light recessed in a surface. Plastic diffuser and end caps included. Field cuttable.



4' Deep Recessed Channel

NATL2-C25A Aluminum

Used to mount tape light recessed in a surface. Diffused lens, end caps and mounting hardware are included. Field cuttable.



4' Deep Channels

NATL-C26A Aluminum NATL-C26W


Used to mount tape light to various surfaces. Plastic diffuser and end caps included. Field cuttable.



4' Deep Channel

NATL2-C26A

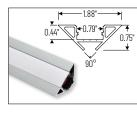
Used to mount tape light to various surfaces. Diffused lens, end caps and mounting hardware are included. Field cuttable.



4' J-Style Channel

surfaces. Field cuttable.

NATL-C27A Aluminum Used to mount tape light to various




4' Corner Channels

NATL-C28A	Aluminum
NATL-C28B	Black
NATL-C28W	White

Plastic diffuser and End caps included. Field cuttable



24V Side-Lit Non-Encapsulated LED Tape Light Drivers & Accessories



Notes



Direct Plug-In LED Driver

NATL-524W 24V 24W NATL-545W 24V 45W

Input Voltage: 120V Cable Length: 6'



Direct Plug-In LED Driver

NATL-596W 24V 96W

Input Voltage: 120V Input Wire: 44" Cord and Plug Output Wire: 58" Power line connector



Class II Hardwire LED Driver

NATL-5100HW 24V 81.6W

Input Voltage: 120-240V Dimming: Non-Dimmable Includes: 10' Power Line Connector



Class II Universal Dimming Driver

NPSU-60W/24 60W NPSU-96W/24 96W NPSU-3X96W/24 3x 96W

Input Voltage: 110-277V

Dimming: Triac, ELV, MLV, 0-10V, PWM Note: Power Line Connector(s) not

included



Class II Hardwire LED Driver **ELV** Dimming

NATLED-5040HW 24V 40W NATLED-5075HW 24V 75W

Input Voltage: 120V Dimming: ELV

Includes: 10' Power Line Connector



Class II Hardwire LED Driver MLV Dimmina

NMT-48/24C2D1

Input Voltage: 120V Dimming: Magnetic Low Voltage Includes: 10' Power Line Connector

48W



Class II Hardwire LED Driver with Breakers, MLV Dimming

120V input

277V input

NMT-303/24C2D1 NMT-303/24C2D2

Input Voltage: 120V or 277V Dimming: Magnetic Low Voltage

Breakers: (3) 100W Note: Power Line Connector(s) not

included



Class II Hardwire LED Driver with Regulator, MLV Dimming

NMTD-60/24D NMTD-96/24D 24V 60W 24V 96W

Input Voltage: 120-277V Dimming: Magnetic Low Voltage Regulator: Integral regulator for constant current and voltage Includes: 10' Power Line Connector



NEXUS® All-in-One LED Driver and Dimmer

NATL-SWEX60/24A 24V 60W NATL-SWEX100/24A 24V 100W

Input Voltage: 120V Dimming: Integral Dimmer

Description: Eliminates the driver and allows 120V input and 24V output from a single gang box. 100-5% dimming and on/off switch.



Power Line Connector

NALTL-10 10' Power Line 30' Power Line NALTL-30

For use with Class II drivers. Carries output from driver, requires power line interconnectors.

NATL-302W 5" Splitter

Splits power line connector into two separate leads, requires power line cable.



Touch Dimmer with Memory

NATL-518W

72W max., no power fail memory, touch on/off and hold to dim.



Low Voltage Splice Box

NATI -415W

Use to join low voltage lead to power line connector



Terminal Block

NATL-407 4-Way 2-3/8"L x 1-1/8"W x 7/8"D

NATL-408 8-Way 4"L x 1-1/8"W x 7/8"D



J-Clip

Square Clip

Wire Clip, Plastic - 10pk

NATL-404W NATL-405W Over the Wire NATL-406W



2' Wire Raceway

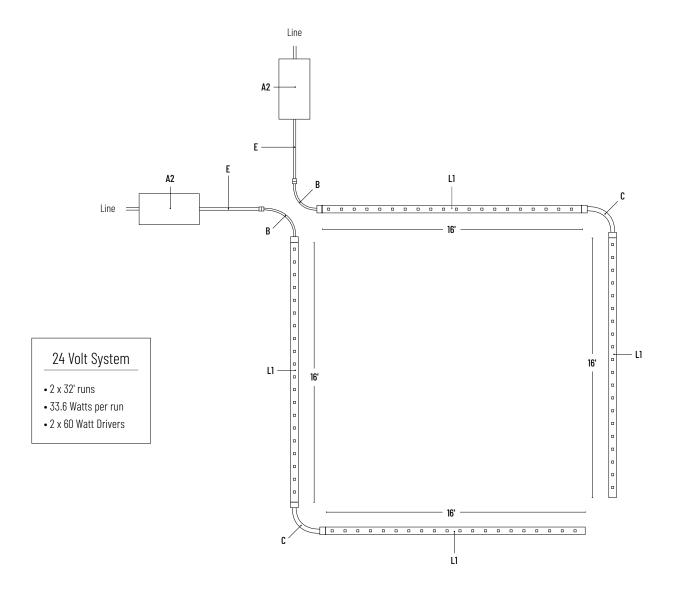
NATI-422B Black NATL-422W

Field-cuttable plastic. Includes wire channel with double faced tape and cover.



24V Side-Lit Non-Encapsulated LED Tape Light - Sample Layout

Туре		
Project		
Catalog No.		
Notes		



	DESCRIPTION	ITEM #
A2	24V 45W Plug-In LED Driver	NATL-545W
В	24V 9" Power Line Interconnector (one included with each Tape Light roll)	NATL-509
С	2" Interconnection Cable 6" Interconnection Cable 18" Interconnection Cable 36" Interconnection Cable 72" Interconnection Cable	NATL-202 NATL-206 NATL-218 NATL-236 NATL-272
E	10' Power Line Connector (one included with Class II drivers) 30' Power Line Connector	NALTL-10 NALTL-30
L1	24V 16' LED Tape Light Rolls (Disconnect every 12" or can be cut every 4", contains (16) 12" segments)	(4) NUTP9-16LED(CCT)
*Note: All drivers require power line interconnector to connect to tape.		

