

Visualization Solutions

PanelView Terminals (including ArmorView Plus 7 Terminals) and Industrial Computers, Monitors, and Thin Clients



Product Specifications PanelView 5310 PanelView 5510

PanelView Plus 7 Performance

PanelView Plus 7 Standard

PanelView Plus 6 MobileView

PanelView 800 VersaView 5000

Industrial Computers and Monitors





What's Inside

Topic	Page
Add Visualization to Your Control System	3
PanelView 5310 Terminals	17
PanelView 5510 Terminals	19
ArmorView Plus 7 Terminals	21
PanelView Plus 7 — Performance Terminals	23
PanelView Plus 7 — Standard Terminals	27
PanelView Plus 6 — 700, 1000, 1250, and 1500 Terminals	29
PanelView Plus 6 — 400 and 600 Terminals	33
PanelView Plus 6 — Compact Terminals	35
MobileView Tethered Operator Terminals	37
PanelView 800 Terminals	39
PanelView Terminal Accessories	41
VersaView 5000 Computers	59
6181P Integrated Display Computers	63
Hazardous Location Computers	69
Non-display Computers	71
VersaView 5100 Monitors	73
Industrial Monitors	75
Industrial Computer Accessories	77
HMI Software	85

This selection guide is meant to help you make initial decisions for the visualization products that are best suited for your system requirements. For detailed technical specifications, certifications, and environmental specifications, see the documentation links on the front cover of this selection guide.

For assistance and validation in final product selections, consider using the Configuration and Selection tools available at http://www.rockwellautomation.com/en/e-tools/index.html.

What's New

To help you optimize productivity, Rockwell Automation is expanding its product line by introducing the ArmorView™ Plus 7 terminals, which can easily be mounted on or near a machine. Because the ArmorVew Plus 7 terminals include the PanelView™ Plus 7 Performance terminals, they provide all of the features and functionality of the PanelView Plus 7 Performance terminals, plus the convenience of having machine or process information available near the source of the information.

For more information about ArmorView Plus 7 terminals or PanelView Plus 7 Performance terminals, including complete technical specifications, certifications, and environmental specifications, see the PanelView Plus 7 Performance Terminals Technical Data, publication <u>2711P-TD009</u>.

Add Visualization to Your Control System

As a machine builder or end user, you design control solutions with an eye toward how to improve safety, achieve higher levels of performance and efficiency, and better integrate with the rest of the manufacturing operation. To achieve these goals, you need a scalable, modular control system that offers safety, throughput, and information management capabilities to match the requirements of each application.

Visualization products from Rockwell Automation comprise a suite of scalable HMI software and operator interface hardware that provide plant floor machine operators, supervisors, engineers, and business managers a window to critical data and production and process information. All of this information can be obtained from the plant floor and displayed on a local HMI or remotely on a web browser.

Whether it's a machine-level or site-level HMI, a Windows CE platform, a smaller component HMI, or an industrial computer, Rockwell Automation has a portfolio of visualization solutions to match your system requirements. Use the following tables to help you decide which products to use.

To control a machine,	consider these options
If you want to use	Consider this product line
Open architecture with your own software:	VersaView® 5200 Thin Client
Small or Medium Computers	VersaView 5400
Large Computers	6181P or 6177R
Hazardous Location Computers	6181X
Display-only Monitors	VersaView 5100 6176M 6186M
Small HMI Systems	PanelView® 5310 PanelView 800 PanelView Plus 7 Standard PanelView Plus 6 Compact
Medium or Large HMI Systems	PanelView Plus 6 ArmorView™ Plus 7 Panelview Plus 7 Performance PanelView 5510 Mobile View

To control a si	te, consider these options
If you want to use	Consider this product line
Display-only Monitors	VersaView 5100 6176M 6186M
Thin Client	VersaView 5200 Thin Client
Small or Medium Computers	VersaView 5400
Large Computers	6181P or 6177R
Hazardous Location Computers	6181X

In addition, consider the following questions, along with the PanelView Terminal Comparison table on <u>page 4</u>, and the configuration diagrams beginning on <u>page 10</u>, to guide your selection:

- Which controller and communication network are you connecting to?
- Which development environment (runtime version) does the terminal need to support?
- Which terminal size and screen count do you need?
- How many controllers and alarms do you need?
- Which features are required and desired?

PanelView HMI Terminals

This table provides a quick glance at comparisons between the different PanelView HMI terminal platforms. Information about the PanelView Plus 7 Performance terminals also applies to the ArmorView Plus 7 product, which contains a PanelView Plus 7 Performance terminal.

PanelView Terminal Comparison

	PanelView 5510	PanelView 5310	PanelView Plus 7 Performance	PanelView Plus 7 Standard	PanelView Plus 6 (End of Life)	PanelView Plus 6 Compact (End of Life)	MobileView™	PanelView 800
	10 10 10 10 10 10 10 10 10 10 10 10 10 1	191				000000		
Connectivity								
CompactLogix® & ControlLogix® (L6, L7) Controllers	Yes (Studio 5000, v27+)	Yes (Studio 5000, v27+)	Yes	Yes	Yes	Yes	Yes	L1, L2, L3 ⁽⁴⁾
CompactLogix 5380 (L3) & ControlLogix 5580 (L8) Controllers	Yes (Studio 5000, v29+)	Yes (Studio 5000, v29+)	Yes	Yes	Yes	Yes	Yes	
CompactLogix 5480	Yes (Studio 5000, v31+)	Yes (Studio 5000, v31+)						
PLC-5/SLC Controllers - Ethernet	,		Yes	Yes	Yes	Yes	Yes	Yes
PLC-5/SLC/MicroLogix ¹³⁰ Controllers - Serial (DF1)	,	-	-	-	Yes	Yes	-	Yes
PLC-5/SLC Controllers - DH+ / ControlNet	,	-	-	-	Yes		-	
Micro800° Controllers	,	-	Yes	Yes	Yes	Yes	Yes	Yes
Third Party Controllers	,		Yes	Yes	Yes	Yes	Yes	
Development Environment								
Studio 5000® Erwironment	v30+(View Designer v4+)	v30+(View Designer v4+)		,	,	,		
FactoryTalk® ME Software	,	,	3.2, 4, 5.x, 6.x, 7, 8.x, 9.x	5.1, 6.x, 7.x, 8.x, 9.x	3.2, 4, 5.x, 6.x, 7, 8.x, 9.x	5.1, 7, 8.x, 9.x	3.2, 4, 5.x, 6.x, 7, 8.x, 9.x	,
Connected Components Workbench™ Software	,	-	-	-	-		-	7, 8.x, 9.x,10.x, 11.x, 12.x
Scale								
Screen Size (Rounded Inches)	7, 7W, 9W, 10, 12W, 15, 19	6, 7W, 9W, 10, 12W	7, 9W, 10, 12W, 15, 19	4W, 6, 7, 9W, 10, 12W, 15	4, 6, 7, 10, 12, 15	4, 6, 10	10W	4, 7, 10
Screen Count / Controllers / Alarms	100/4/4000 ⁽¹⁾	1000/1/1000	No limit (based on memory and CPU)	100 (50 replace, 50 on-top /1/500	No limit (based on memory and CPU)	25/1/200	No limit (based on memory and CPU)	50/1/400
High Performance Features								
High Speed on Screen Buttons	Yes	Yes	-	-	-	-		
Scalable Vector Graphics	Yes	Yes	-	-	-	-		
Property Binding	Yes	Yes	,	,	,	,	,	,
Automatic Rescaling	Yes	Yes	-	-	-		-	
Alignment Guides	Yes	Yes	-	-	-	-		
Events and Commands	Yes	Yes	-	-	-	-		
Navigation Button with on Screen Pop-up Menu	Yes (Hard)	Yes (Soft)	,	-		,	,	,
Predefined controller/network/terminal status screens	Yes	Yes	,	,	,	,	,	,
Smart Runtime Error Notifications	Yes	Yes	-	,	•	1	,	•

PanelView Terminal Comparison (Continued)

	PanelView 5510	PanelView 5310	PanelView Plus 7 Performance	PanelView Plus 7 Standard	PanelView Plus 6 (End of Life)	PanelView Plus 6 Compact (End of Life)	MobileView	PanelView 800
	1 1 1 1 1 1 1 1 1 1 1 1 1 1 1 1 1 1 1 1				mail and a second	200000		Trans
Alarming								
HMI-based Alarms	Future	Future	Yes	Yes	Yes	Yes	Yes	Yes
Automatic display of Logix-based Alarms	Yes	Yes		,	,			
Datalogging								
HMI-based Datalog	Yes (View Designer v4+)	Yes (View Designer v4+)	With CSV Export	With CSV Export	With CSV Export	With CSV Export	With CSV Export	With CSV Export
Controller-based Datalog	Yes (View Designer v5+)	Yes (View Designer v5+)	•	,	,	,	'	'
Graphics								
High Resolution and Wide Screens	Yes	Yes	Yes	Yes			Yes	Yes
Custom Graphic Reuse	Yes	Yes	Yes	Yes	Yes	Yes	Yes	Yes
Vector Graphics	Yes	Yes	-				•	,
Display Import / Export	Future	Future	Yes	Yes	Yes	Yes	Yes	•
Faceplates	Yes (View Designer v4+)	Yes (View Designer v4+)	Yes	Yes	Yes	Yes	Yes	Yes
Display Reuse with Parameters	Yes	Yes	Yes	Yes	Yes	Yes	Yes	•
Animation	Yes	Yes	Yes	Yes	Yes	Yes	Yes	1
Portrait / Landscape Display Mode	Future	Future	Yes	,	,	,	,	Yes
Multi-language Support								
Language Switching	Yes	Yes	Yes	Yes	Yes	Yes	Yes	Yes
Localized Keyboard	Future	Future	Yes	Yes	Yes	Yes	Yes	•
Remote Access								
Web HMI Server (Remote Viewing / Control)	Future – Remote client support	Future - Remote client support	FactoryTalk Viewpoint	FactoryTalk Viewpoint	FactoryTalk Viewpoint	FactoryTalkViewpoint	ı	ı
VNC Server	Yes (View Designer v4+)	Yes (View Designer v4+)	Yes	Yes	Yes	Yes	Yes - can be installed	Yes
HP Server	,	,	Yes	Yes	Yes	Yes	Yes - can be installed	Yes (not applicable to CompactLogix controller)
Remote Desktop Client		,	Yes	Yes	Yes	Yes	Yes	
VNC Client	,	-	Yes	Yes	Yes	Yes	Yes - can be installed	,
Other								
Device Level Ring	Yes		Yes	Optional			•	,
ActiveX Controls	,	,	Yes	Yes	Yes	Yes	Yes	,
Enhanced Write Filter			-				Yes	,
Emulator	Yes (View Designer v4+)	Yes (View Designer v4+)	Yes	Yes	Yes	Yes	/es	,
USB Input	Yes	Yes	Yes	Yes	Yes	Yes	Yes	Yes
Backup / Restore / Cloning	Load project from removable media (View Designer v4+)	Load project from removable media (View Designer v4+)	Yes	Yes	Yes	Yes	Yes	Yes
Operating system	None	None	Windows CE 6.0 ⁽²⁾	Windows CE 6.0 ⁽²⁾	Windows (E 6.0 ⁽²⁾	Windows CE 6.0 ⁽²⁾	Microsoft Windows Embedded Standard 7 SP1	None
Desktop	None	None	Secured Desktop Access	Secured Desktop Access	Secured Desktop Access	Secured Desktop Access	None	None
SD Card	Yes	Yes	Yes	Yes	Yes	Yes	Yes (internal only)	Yes
Power	2	26	AC or DC ⁽³⁾	20	AC or DC	26	×	۵۵
Recipes	1000	- Contract of the contract of	\\\	, v	Yor	\ \ \	Voc	Voc
recipe indiager	Logix Dased	Daspa xibon	. TG	S -3	S -%	:- Les	§ 3	£
IMACTOS	1		res	Yes	Tes	Tes	res	-

PanelView Terminal Comparison (Continued)

	PanelView 5510	PanelView 5310	PanelView Plus 7 Performance	PanelView Plus 7 Standard	PanelView Plus 6 (End of Life)	PanelView Plus 6 Compact (End of Life)	MobileView	PanelView 800
	10101 E20 10101 E20 20101 H							
Reporting								
Email	Yes (View Designer v6+)	Yes (View Designerv6+)	Yes	Yes	Yes	Yes	Yes	Yes (not applicable to CompactLogix controller)
Security								
Local Users	Yes	Yes	Yes	Yes	Yes	Yes	Yes	Yes
FactoryTalk Software Users	,		Yes	Yes	Yes	Yes	Yes	
Microsoft Active Directory Users	,		Yes	Yes	Yes	Yes	Yes	
Tags								
Logix Tag Extended Properties	Yes	Yes	-	-	-		,	,
Direct Reference Tags	Yes	Yes	Yes	Yes	Yes	Yes	Yes	Micro800 only
HMI Tags	,		Yes	Yes	Yes	Yes	Yes	Yes
Trending								
Real-time Irending	Yes	Yes	Yes	Yes	Yes	Yes	Yes	Yes
Historical Trending	Yes (View Designer v4+)	Yes (View Designer v4+)	Yes	Yes	Yes	Yes	Yes	,
Troubleshooting								
Smart Runtime Error Notifications	Yes	Yes	-					-
Device Diagnostic Screens (PLC and HMI)	Yes	Ves	Faceplates + ActiveX control	Faceplates + ActiveX control	Faceplates + ActiveX control	Faceplates + ActiveX control	Faceplates + ActiveX control	
Viewers								
PDF	Yes (View Designer v4+)	,	Yes	Yes	Yes	Yes	Yes	,
Excel	,	,	Yes	,	Optional	,	,	,
PowerPoint	,	,	Yes	,	Optional	,	,	,
Word	,	-	Yes	-	Optional			
Web Browser	,	,	Yes	,	Optional	,	Yes	
Media Player	-	-	Yes	-	Optional	1	1	
Certifications	All CT. MCC. DCM. DallC.	All CF. IVCC. DCMA. Dallic.		ATTL CT. IVCC. DCAA. D-11C.				
Major Certifications	CULUS; LE; KUL; KUM; KOHS; EAC	CULUS; LE; RCLC; RCM; ROHS; EAC	cULus; CE; KCC; RCM; RoHS	CULUS; CE; RCC; RCM; ROHS; EAC	cULus; CE; KCC; RCM; RoHS	cULus; CE; KCC; RCM; RoHS	cULus; CE; RCM; RoHS	cULus; CE; KCC; RCM; RoHS
Hazardous Locations	Class I Div 2	-	Class I Div 2	Class I Div 2; ATEX Zone 2, 22,	Class I Div 2	Class I Div 2		
INMETRO	,	,	,	Yes	,	,	,	,
Marine Certification	Yes	,	,	,	Yes	,	,	Yes
Modified Terminals								
Conformal Coating	Future	Future	Touch Models 7 in, 9 in. (wide), 10 in,, 12 in. (wide), 15 in,, 19 in Touch/Keypad Model 15 in.	1	7 in, 12 in.	1	,	ı
High Bright Display	Future	,	,		12 in.	,	,	
On-Machine	Future		12 in. (wide) ArmorView	-	-	-		
Stainless Steel	Future	ı	9 in. (wide) Brandless 12 in. (wide) Brandless	ı	ı	ı	1	ı
Illuminated E-stop	,				1	1	Gen 2 Only	
Configurable Junction Box ID	,		-	-	-	-	Gen 2 Only	

PanelView Terminal Comparison (Continued)

	PanelView 5510	PanelView 5310	PanelView Plus 7 Performance	PanelView Plus 7 Standard	PanelView Plus 6 (End of Life)	PanelView Plus 6 Compact (End of Life)	MobileView	PanelView 800
	10101	300						-
Display								
	LED backlit LCD, 24-bit 16.7M colors, widescreen options	LED backlit LCD, 24-bit 16.7M colors, widescreen options	LED backlit LCD, 262K colors, widescreen options	LED backlit LCD, 262K colors, widescreen options	LED backlit LCD, 262K colors, grayscale options	LED backlit LCD, 262K colors, grayscale options	LED backlit LCD, 262K colors	LED backlit LCD, 65K colors, widescreen options
Input type								
	touch screen keypad/ touchscreen	touch screen	touch screen keypad/touch screen	touch screen	keypad touch screen keypad/touch screen	keypad touch screen keypad/touch screen	Function keys/touch Touch	touch screen touch screen + 4 keys
Communication								
	EtherNet/IP with DLR support	EtherNet/JP	EtherNet/IP with DLR support Kepware Servet available to support third-party Ethernet protocols.	EtherNet/IP with optional DLR support Kepware Server available to support third-parry Ethernet protocols.	Ethenkeu/IP DF1 (RS-232), and DH-485 (RS-232). Optional communication modules for 7-inch and larger sizes to support DH+, DH-485 (RS-485), and ControlNet. Kepware Server available to support third-party Ethemet and RS-232 protocols (Modbus TCP/RTU).	Ethenker/IP, DF1 (ISS-232), and DH-485 (ISS-232). Repware Server available to support third-party Ethernet and ISS-232 protocols (Modbus TCP/RTU).	EtherNet/IP	Ethenket/IP DF1, and DH-485 Third-party communications: Modus ASCII, Modbus RTU (Master and SlawcUnsolicited), and Modbus TCP.
User storage								
	1 GB RAM and 1 GB user storage	1 GB RAMA and 1 GB user storage	512 MB RAM and 512 MB storage Approx 80 MB nonvolatile storage for applications	512 MB RAM and 512 MB storage Approx. 80 MB nonvolatile storage for applications	400 and 600 only— 256 MB RAM/512 MB nonvolatile memory (appox, 73 MB free user memory) 700 to 1500— 512 MB RAM/512 MB nonvolatile memory (appox, 79 MB free user memory)	400 and 600 only— 2.56 MB MAMS/12 MB nonvalule memory (approx 73 MB free user memory) 100 only— 512 MB RAM/512 MB nonvalule memory (approx 79 MB free Liser memory)	4 GB DRAM/32 GB Flash	256 MB RAM and 256 MB storage
More Information								
	page <u>19</u>	page <u>17</u>	page <u>23</u>	page <u>27</u>	page 29 and page 33	page <u>35</u>	page <u>37</u>	page <u>39</u>

Panel/New 5510 firmware can support up to 4,000 Logix-based alarms if you use Studio 5000 View Designer application, version 5 and Studio 5000 Logix Designer application, version 32 or higher. Earlier versions of the Studio 5000 View Designer or Studio 5000 Uogix Designer application

Windows CE 6.0 operating system supports these features: FTP Server, VNC client/Server, PDF reader, Active X controls, third-party device support. (4) (2) (5)

The ArmorView Plus 7 product is available only with the DC version of the PanelView Plus 7 Performance terminal. Only applies to CompactLogix 5370, excluding L37 and L38.

Industrial Computers and Thin Clients

Rockwell Automation® industrial computers and monitors are built with high-grade components that are critical to the safety and success of applications in demanding industrial environments:

- Seamless integration with the full suite of Rockwell Software® solutions, including the Integrated Architecture® platform and FactoryTalk® View software
- Utilities for system backup and restore, hardware analysis, and troubleshooting
- Unit-level immediate exchange program to reduce downtime

If you need the processing power of an industrial computer with open-desktop and modern operating-system support, choose from the following options:

VersaView 5000 Computers	VersaView 5200 ThinManager® Thin Clients	6181P Integrated- Display Industrial Computers	Hazardous Location Computers	Non-Display Computers	VersaView® 5100 Monitors	Industrial Monitors
Complete line of open architecture industrial PCs, and monitors. The open architecture supports modern operating systems and various software applications. Available in both compact non-display and integrated-display versions. Ideal for standard HMI applications.	Integrated display and non-display ThinManager thin clients that are designed to deliver content in harsh industrial environments.	Select models with and without displays for high performance applications. Ideal for complex and large HMI applications with integrated displays.	Extreme environment computers that combine safety with extended operating temperature ratings. These computers are designed to endure the harsh extremes of heat and cold.	Machine or rack-mount computers for applications where you do not need a display. The focus of these computers is on expandability. Ideal for complex and large HMI applications with external displays.	All widescreen industrial monitors that provide modern connectivity with full HD options. These monitors feature native DisplayPort, DVI, and VGA connectivity to a variety of computing devices.	Standard and Performance options for when you need a Class 1 Div 2 rated industrial monitor to enhance your system.
page <u>61</u>	page <u>59</u>	page <u>63</u>	page <u>69</u>	page <u>71</u>	page <u>73</u>	page <u>75</u>

PanelView HMI Terminals

PanelView™ 5310 terminals, PanelView 5500 terminals, PanelView Plus 7 Performance terminals, PanelView Plus 7 Standard terminals, PanelView Plus 6 terminals, MobileView™ tethered operator terminals, PanelView 800 terminals, Studio 5000 View Designer®, FactoryTalk® View Machine Edition, and FactoryTalk View Site Edition provide premier integration in a number of ways:

- Reduced programming time with Logix native addressing and the ability to browse directly to Logix tags without creating a separate database.
- Simplified interaction of all networks with support for all Core Integrated Architecture® CIP™ networks including EtherNet/IP™, ControlNet, and numerous other drivers.
- Simplified development time with pre-engineered, pre-tested faceplates (not currently available for Panelview 5500 terminals) for specific motion, drives, and process applications.

PanelView HMI terminals are available with the following levels of control:

- Component Class
- Small Control Class
- Integrated Architecture Class

Component Class

This class combines a simple, powerful control core, a full suite of associated components, and a dedicated set of class-leading application development tools. These features provide enough control to meet machine control and end-customer requirements in the shortest possible time.

Typical Configurations

Micro800® with PanelView 800



Small Control Class

This scalable control system helps machine builders and their customers cost-effectively match their application needs and standardize on one control platform while receiving real-time information for smaller applications.

Typical Configurations

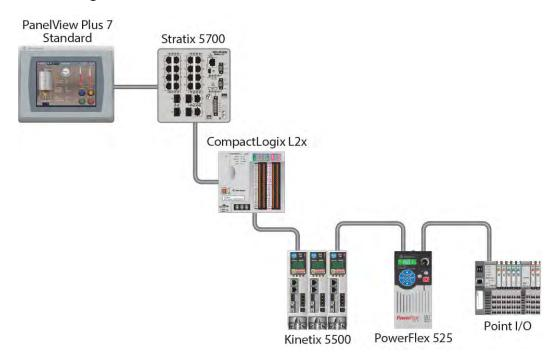
The following configurations are typically used in the midrange class:

- Star configuration
- Linear configuration
- Device Level Ring configuration

Star Configuration

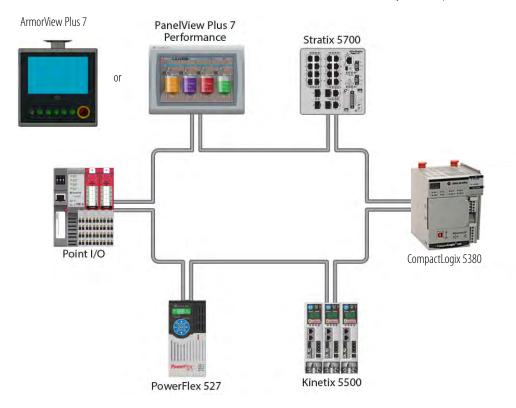


Linear Configuration



Device Level Ring Configuration

The PanelView Plus 7 standard terminal and the CompactLogix™ 5370 controller provide an integrated, Device Level Ring (DLR) capable solution for mid-size applications. Typically, these applications are machine-level control applications that require smaller I/O quantities and benefit from EtherNet/IP communication capabilities. PanelView Plus 7 Performance terminals come with DLR and PanelView Plus 7 Standard terminals have DLR only as an option.



Integrated Architecture Class

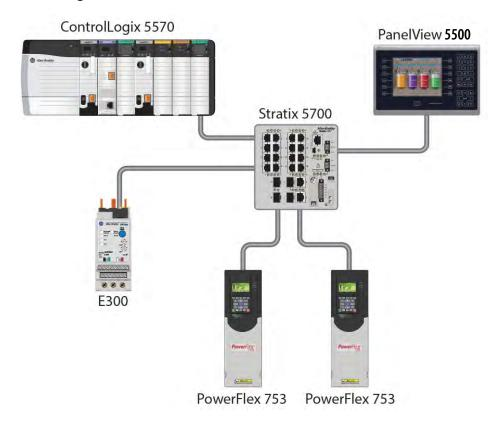
The Integrated Architecture™ system is unique in that it offers scalable, integrated safety, motion control, and visualization capabilities that are ideal for machine builders and end users who want one control and development environment, regardless of the application size or complexity. Large control systems integrate all control disciplines - process batch, discrete, drives, safety, and motion - into one connected and segmented, plant-wide infrastructure that uses a common design environment for all automation disciplines.

Typical Configurations

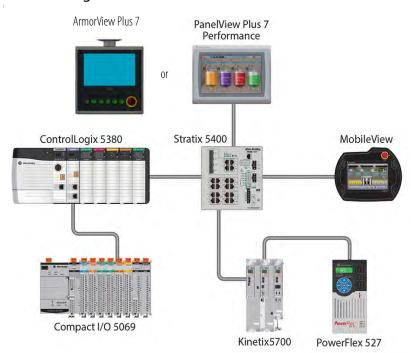
The following configurations are typically used in the integrated architecture class:

- Star configuration
- Linear configuration
- Device Level Ring configuration

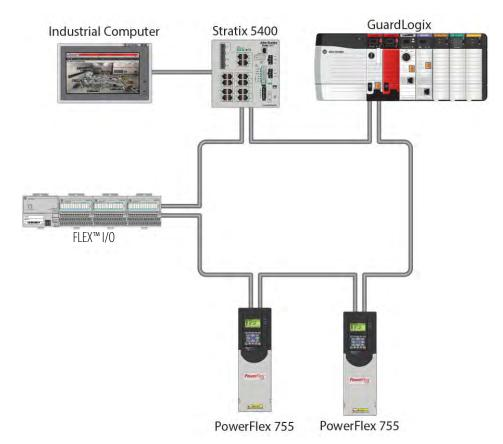
Star Configuration



Linear Configuration



Device Level Ring Configuration



PanelView 5310 Terminals



PanelView[™] 5310 terminals are operator interface terminals for small- to medium-sized applications. They monitor and control devices that are attached to ControlLogix[®] 5570, ControlLogix 5580, CompactLogix[™] 5370, and CompactLogix 5380 series controllers over an EtherNet/IP network. Animated graphic and text displays provide operators a view into the operating state of a machine or process. Operators interact with the control system by using the touch screen.

Features include the following:

- •Tightly-integrated control and design environment for information sharing between the terminal and the Logix platforms
- Studio 5000° environment provides one point of access for both Studio 5000 View Designer° and Studio 5000 Logix Designer° applications
- Connection to one ControlLogix 5570, ControlLogix 5580, CompactLogix 5370, CompactLogix 5380, and CompactLogix 5480 series controller running V27 firmware or later
- Supports up to 100 displays in the application
- Supports up to 1000 Logix-based alarms

Terminal Features

Features	Description	
High memory capacity	1 GB RAM and 1 GB user storage	
Power input	DC	
Communication ports	One 10/100Base-T, Auto MDI/MDI-X, Ethernet/IP port for controller communication	
USB ports	One USB high-speed 2.0 host port (type A) support removable flash drive for external storage	
Secure Digital (SD) card slot	One SD card slot	
Software	Studio 5000 environment provides single portal to View Designer and Logix Designer applications	
Preferred controller	ControlLogix 5570, ControlLogix 5580, CompactLogix 5370, 5380 series controllers, and CompactLogix 5480 series controllers	

For complete technical specifications, certifications, and environmental specifications on the PanelView 5310 terminals, refer to the PanelView 5310 Specifications Technical Data, publication <u>2713P-TD001</u>.

Terminal Selection

Model	Cat. No.	Color I	Display	Input	Brandless
Model	Cat. No.	Size	Input	Power	Dialiuless
6 in.	2713P — T6CD1	6 in.			
o III.	2713P — T6CD1-B	0111.			Х
7 in. (wide)	2713P — T7WD1	7 in. (wide)	·		
7 III. (Wide)	2713P — T7WD1-B	/ III. (WIGE)	Touch	DC	Х
9 in. (wide)	2713P — T9WD1	9 in. (wide)	loucii	DC.	
9 III. (Wide)	2713P — T9WD1-B	9 III. (Wide)			Х
12 in. (wide)	2713P — T12WD1	12 in. (wide)			
12 III. (Wide)	2713P — T12WD1-B	12 III. (WIUC)			Х

For information about accessories that are available for these terminals, see page 41.

	`	I\ /·	F 2 4	\sim	_	
ı	בחבי	lView	5 4 1	()	ıΔrm	ınaıc

Notes:

PanelView 5510 Terminals



The PanelView™ 5510 terminals are operator interface devices that monitor and control devices attached to ControlLogix® L7 or L8 controllers, and CompactLogix™ L1, L2, or L3 controllers over an EtherNet/IP™ network. Animated graphic and text displays provide a view to operators into the operating state of a machine or process. Operators interact with the control system by using the touch screen or keypad of the terminal.

Features include the following:

- •Tightly integrated control and design environment allows information to be shared between the PanelView 5510 terminal and the Logix platforms.
- The Studio 5000° environment provides one point of access for the Studio 5000 View Designer® and Studio 5000 Logix Designer® applications. (1)
- Connection up to four ControlLogix L7 or L8 controllers, or CompactLogix L1, L2, or L3 controllers. (2)
- Supports a maximum of 100 user-defined screens.
- Supports a maximum of 4,000 Logix-based alarms. (1)
- Ethernet communication that supports Device Level Ring (DLR), linear, or star network topologies.
- High-speed human machine interface (HMI) button control and easily configured navigation menu.

Terminal Features

Features	Description
High memory capacity	1 GB RAM and 1 GB nonvolatile storage for projects
Power input	DC
Communication ports	Two 10/100Base-T, Auto MDI/MDI-X Ethernet ports that support (Device Level Ring) DLR, linear, or star network topologies.
USB ports	Two USB 2.0 high-speed (type A) host ports to support removable USB drives for external storage. One USB 2.0 high-speed (type B) device port to connect to a host computer that is software-feature dependent.
Software	Studio 5000 environment provides single portal to View Designer and Logix Designer applications
Preferred controller	ControlLogix® 5570, ControlLogix 5580, CompactLogix™ 5370, CompactLogix 5380, and Compact 5480 series controllers

For complete technical specifications, certifications, and environmental specifications on the PanelView 5510 terminals, see the PanelView 5510 Terminals Specifications Technical Data, publication <u>2715P-TD001</u>.

⁽¹⁾ PanelView 5510 firmware can support up to 4,000 Logix-based alarms if you use Studio 5000 View Designer application version 5 and Studio 5000 Logix Designer application version 32 or higher. Earlier versions of the Studio 5000 View Designer or Studio 5000 Logix Designer applications can support up to 1,000 Logix-based alarms. For more information about the Logic-based alarms, see footnote 2.

⁽²⁾ A combination of up to four of the following Logix controller models: ControlLogix L7 or L8 controller, or CompactLogix L1, L2, or L3 controller with revision 31 firmware or later.

NOTE: If the PanelView 5510 terminal supports up to four Logix controllers, then each controller can use a mix (instruction-based and tag-based) of alarms up to 1,000 alarms per controller. If a single Logix controller is supported, then up to 4,000 alarms can be used but only 1,000 of them can be instruction-based.

Terminal Selection

Model	Cat. No.	Color	Display	Input	Brandless
	Cat. No.	Size	Input	Power	brandless
	2715P-T7CD		Toursh		
6.5-in.	2715P-T7CD-B	6.5-in.	Touch		Х
0.5-111.	2715P-B7CD	0.5-111.	Touch with		
	2715P-B7CD-B		keypad		Х
	2715P-T7WD	7.	T 1		
7-in.	2715P-T7WD-B	7-in.	Touch		Х
0.	2715P-T9WD	9-in.	т. 1	DC DC	
9-in.	2715P-T9WD-B		Touch		Х
	2715P-T10CD	10.4-in.	Toursh		
10.4 :	2715P-T10CD-B		Touch		Х
10.4-in.	2715P-B10CD		Touch with		
	2715P-B10CD-B		keypad		Х
12.1-in.	2715P-T12WD	12.1-in.	Touch		
12.1-IN.	2715P-T12WD-B	12.1-IN.	louch		Х
	2715P-T15CD		Toursh		
45 :	2715P-T15CD-B	15 :	Touch	n with pad	Х
15-in.	2715P-B15CD	15-in.	Touch with		
	2715P-B15CD-B		keypad		Х
10 :	2715P-T19CD	10 :	Toursh		
19-in.	2715P-T19CD-B	19-in.	Touch		Х

For information about accessories that are available for these terminals, see page 41.

ArmorView Plus 7 Terminals



The ArmorView™ Plus 7 terminal, which ships with an arm mount adapter, can be mounted on an arm mount system, a wall, or a pedestal. An optional VESA kit is available for operators who prefer to mount the terminal on a VESA-compatible bracket (purchased separately). If operators choose the VESA mount, they must install an I/O plate (included with the VESA kit) in place of the arm mount adapter.

The ArmorView Plus 7 terminal is based on the PanelView™ Plus 7 Performance terminal. In addition to

the features of the PanelView Plus 7 Performance terminal that are listed on page 23, the ArmorView Plus 7 terminal also includes the features that are listed in the following table.

Terminal Features

Features	Description
Enclosure	Custom cast-aluminum enclosure. Provides NEMA4/IP66 Ingress protection (when properly mounted).
PanelView terminal	Full-function PanelView Plus 7 Performance 12-inch wide-screen terminal with touch interface.
Button plate	Positionable below (standard), above, or to either side of the display.
Display	Landscape (standard) or portrait orientation. (Button plate on either side requires portrait display orientation).
E-stop button (pre-configured options)	Lighted, twist-to release E-stop with N.O., N.C., and self-monitoring contact blocks.
Buttons (pre-configured options)	Mix of momentary pushbuttons, two- and three-position selector switches, and three-position key selector switch with N.O. contact blocks connected to an integrated ArmorBlock Ethernet I/O module.
Buttons (customer configured)	Seven allowable locations for any 22 mm (0.87 in.) buttons, lamps, or connection ports.
Stack light (accessory, customer configured)	Two locations for stack light mounting.
Handle (accessory)	Three locations for stainless steel handle mounting.
Arm mount	Arm mount adapter mates to leading industry arm mount systems or electrical enclosures. Orientations include hanging mount, pedestal (bottom) mount, or side mount.
VESA mount (accessory)	VESA mounting to industry standard (100x100) arms and brackets. (Accessory includes I/O plate with bulkhead power, Ethernet, and E-stop connectors).

For complete technical specifications, certifications, and environmental specifications on the PanelView Plus 7 Performance terminals and the ArmorView Plus 7 terminal, refer to the PanelView Plus 7 Performance Terminals Technical Data, publication 2711P-TD009.

Terminal Selections

			Additional Con	nponents Included v	vith Individual Cata	log Numbers ⁽²⁾				
			Button Plate Components (4)							
			E-stop Button	# Push Buttons ⁽⁵⁾	Two-position Selector	Three-position Selector	Three-position Key Selector			
Cat. No.	Components Included with All Catalog Numbers	Ethernet I/O Module ⁽³⁾ (1732E-8CFGM8R)	Twist-to-release E-stop Button (800F-H-IMT44) Latch (800F-ALP) Self-monitoring Contact Block (800F-X015) Red LED Module (800F-N3R) Dual-circuit Contact Block (800F-X11D)	- Push Button (800FM-F9) - Latch (800F-ALP) - Contact Block, 1 N.O. (800F-X10)	Two-position Selector Switch (800FM-SM22 Latch (800FALP) Contact Block, 1 N.O. (800F-X10)	Three-position Selector Switch (800FM-SM32) Latch (800FALP) Contact Block, 1 N.O. (800F-X10)	Three-position Key-Selector Switch (800FM-KM33 Latch (800F-ALP) Contact Block, 1 N.O. (800F-X10)			
2711P-T12W22D9P-BM001 ⁽¹⁾										
2711P-T12W22D9P-BM002		Х								
2711P-T12W22D9P-BM003			Х							
2711P-T12W22D9P-BM004		Х	Х							
2711P-T12W22D9P-BM005		Х	Х	2						
2711P-T12W22D9P-BM006		Х	Х	2	Х					
2711P-T12W22D9P-BM007	ArmorView Plus 7 terminalPanelView Plus 7 Performance	Х	Х	2		Х				
2711P-T12W22D9P-BM008	module • Arm mount adapter	Х	Х	2			Х			
2711P-T12W22D9P-BM009	Button plate Standard access cover	Х	Х	3						
2711P-T12W22D9P-BM010	Product Information document	Х	Х	3	Х					
2711P-T12W22D9P-BM011	document	Х	Х	3		Х				
2711P-T12W22D9P-BM012		Х	Х	3			Х			
2711P-T12W22D9P-BM013		Х	Х	6						
2711P-T12W22D9P-BM014		Х	Х	5	Х					
2711P-T12W22D9P-BM015		Х	Х	5		Х				
2711P-T12W22D9P-BM016		Х	Х	5			Х			

This catalog number represents the most basic configuration of the ArmorView Plus 7 product. It is shipped with an arm mount adapter, a blank button plate, and a standard access cover. It does not include any extra features.

For information about accessories that are available for these terminals, see page 43.

All catalog numbers come with nine M4 screws (6 for the access cover and 3 for grounding the subassembly chassis) and eight wire routing clips. The Ethernet I/O module is used to interface to the buttons on the button plate. It includes eight ports that can be configured as inputs or outputs.

All button plate components (push buttons, selector switches, and key selector switches) are 22 mm (0.87 in.) in diameter.

Catalog numbers 2711P-T12W22D9P-BM005...2711P-T12W22D9P-BM016 include nine push button key caps (assorted colors) that can be used to customize the button color and location.

PanelView Plus 7 – Performance Terminals



PanelView™ Plus 7 performance terminals are operator interface terminals. They monitor and control devices attached to ControlLogix® and CompactLogix™ controllers on an EtherNet/IP network. Animated graphic and text displays provide operators a view into the operating state of a machine or process. Operators interact with the control system by using touch screen or keypad input.

Features include the following:

- FactoryTalk® View Machine Edition software provides a familiar environment for creating HMI applications.
- Windows CE operating system with desktop access for configuration and third-party applications.
- Connection to ControlLogix or CompactLogix controllers.
- Ethernet communication that can support Device Level Ring (DLR), linear, or star network topologies.
- Web browser, Microsoft file viewers, text editor, PDF viewer, remote desktop connection, and media player on the terminal desktop.
- Conformal-coating available for all DC power, touch-only terminals, and the 15-inch DC power, touch/keypad terminal.
- Stainless steel, hygienic, brandless, DC-power, and conformal-coating are available for the 9-in. wide-screen, touch-only units and the 12-in. wide-screen, touch-only units.
- On-machine mounting available for the 12-inch wide-screen, DC-powered, touch-screen PanelView™ Plus 7 performance terminal. For more information, see <u>ArmorView Plus 7 Terminals on page 21</u>.

Terminal Features

Features	Description
High memory capacity	512 MB RAM and 512 MB storage Approx. 80 MB nonvolatile storage for applications
Power input	DC or AC
Communication ports	Two 10/100Base-T, Auto MDI/MDI-X, built-in DLR Ethernet port for controller communication
USB ports	Two USB 2.0 high-speed host port (type A) support removable flash drives for storage One high-speed 1.0 device port (type B) supports future connection to host computer
Secure Digital (SD) card slot	One SD card slot
Operating system	All terminals run the Windows CE 6.0 operating system (OS) which provides OS functionality that meets the needs of most users: • FTP server • VNC client/server • PDF reader • Active X controls • Third-party device support • FactoryTalk® ViewPoint
Software	FactoryTalk® View Machine Edition Station (runtime) software, version 8.0 or later, is preloaded and activated on each terminal Single license support for FactoryTalk ViewPoint software, version 1.2 or later, gives remote users access to terminal displays via a standard web browser HMI applications are developed with FactoryTalk View Studio for Machine Edition software, which is purchased separately
Preferred controller	ControlLogix

For complete technical specifications, certifications, and environmental specifications on the PanelView Plus 7 Performance terminals, refer to the PanelView Plus 7 Performance Terminals Technical Data, publication <u>2711P-TD009</u>.

Terminal Selection

Model	TFT Color I	Input	Brandles		
mouci	Cat No.	Size	Input	Power	Dianaic
	2711P-T7C22D9P				
	2711P-T7C22D9PK ⁽¹⁾			DC	
	2711P-T7C22D9P-B		Touch		Х
	2711P-T7C22A9P			AC	
700	2711P-T7C22A9P-B	7-in.		AC	Х
	2711P-B7C22D9P			DC	
	2711P-B7C22D9P-B		Touch with	DC	Х
	2711P-B7C22A9P		keypad	AC	
	2711P-B7C22A9P-B			///	Х
	2711P-T9W22D9P			DC	
	2711P-T9W22D9PK ⁽¹⁾				
000111	2711P-T9W22D9P-B	9-in.	Touch		Х
900W	2711P-T9W22D9P-BSHK ⁽²⁾	(Wide)	louch		
	2711P-T9W22A9P			AC	
	2711P-T9W22A9P-B				Х
1000	2711P-T10C22D9P			DC	
	2711P-T10C22D9PK ⁽¹⁾	1			
	2711P-T10C22D9P-B	1	Touch		Х
	2711P-T10C22A9P	1		AC	
	2711P-T10C22A9P-B	10-in.			Х
	2711P-B10C22D9P			DC	
	2711P-B10C22D9P-B		Touch with keypad		Х
	2711P-B10C22A9P	1		AC	
	2711P-B10C22A9P-B				Х
	2711P-T12W22D9P ⁽³⁾			DC	
	2711P-T12W22D9PK ⁽¹⁾	1			
	2711P-T12W22D9P-B	12-in.			Х
1200W	2711P-T12W22D9P-BSHK ⁽²⁾	(Wide)	Touch		
	2711P-T12W22A9P	-		AC	
	2711P-T12W22A9P-B	-			Х
	2711P-T15C22D9P			DC	
	2711P-T15C22D9PK ⁽¹⁾				
	2711P-T15C22D9P-B		Touch		Х
	2711P-T15C22A9P	-		AC	
	2711P-T15C22A9P-B	-			Х
1500	2711P-B15C22D9P	15-in.		DC	-
	2711P-B15C22D9PK ⁽¹⁾	1			
	2711P-B15C22D9P-B	4	Touch with		Х
	2711P-B15C22A9P	-	keypad	AC	^
	2711P-B15C22A9P-B	4		110	Х

Terminal Selection (Continued)

Model	TFT Color D	Input	Brandless		
Model	Cat No.	Size Input		Power	Dianuless
	2711P-T19C22D9P			DC	
	2711P-T19C22D9PK ⁽¹⁾				
1900	2711P-T19C22D9P-B	19-in.	Touch		Х
	2711P-T19C22A9P			AC	
	2711P-T19C22A9P-B				Х

⁽¹⁾ This model includes conformal coating.

For information about accessories that are available for these terminals, see page 44.

⁽²⁾ No brand identity, stainless steel, hygienic, conformal coat.

⁽³⁾ This model is included with the ArmorView Plus 7 product.

D 11.7		_	D (_	
Paneiview	Plus	/ –	Performance	Term	ınaıs

Notes:

PanelView Plus 7 – Standard Terminals



PanelView™ Plus 7 Standard terminals are operator interface devices. They monitor and control devices that are attached to ControlLogix® and CompactLogix™ controllers on an EtherNet/IP network. Animated graphic and text displays provide operators a view into the operating state of a machine or process. Operators interact with the control system by using touch screen input.

PanelView Plus 7 Standard terminals include these features:

- Terminal functionality permits connection to 1 controller, 100 screens, and 500 alarms. This functionality was added with the FactoryTalk® View Machine Edition 11.0 release.
- FactoryTalk View Machine Edition software provides a familiar environment for creating HMI applications.
- Windows CE operating system with desktop access for configuration and third-party applications.
- Ethernet communication that supports linear, star, and ring network topologies.
- PDF viewer to access PDF files that are stored on the terminal.
- More screen options including 4-in., 6-in., 7-in., 9-in., 10-in., 12-in., and 15-in. terminals.
- Widescreen displays in three sizes: 4-in., 9-in., and 12-in. terminals.
- Greater screen resolution.
- Terminals are available with an Allen-Bradley® label, or with no label.
- Certifications including Class 1, Div 2 and ATEX zones 2 and 22.

Terminal Features

Features	Description
High memory capacity	512 MB RAM and 512 MB storage Approx. 80 MB nonvolatile storage for applications
Power input	DC DC
Communication ports	Single 10/100Base-T, Auto MDI/MDI-X, Ethernet port for controller communication, or DLR
USB ports	One USB 2.0 high-speed host port (type A) support removal flash drives for storage One high-speed 1.0 device port (type B) supports connection to host computer
Secure Digital (SD) card slot	One SD card slot.
Operating system	All terminals run the Windows CE 6.0 operating system (OS) which provides OS functionality that meets the needs of most users: • FTP server • VNC client/server • PDF reader • Active X controls • Third-party device support • FactoryTalk® ViewPoint
Software	FactoryTalk® View Machine Edition Station (runtime) software, version 7.0 or later, is preloaded and activated on each terminal Single license support for FactoryTalk ViewPoint software, version 1.2 or later, gives remote users access to terminal displays via a standard web browser HMI applications are developed with FactoryTalk View Studio for Machine Edition software, which is purchased separately
Preferred controller	CompactLogix

For complete technical specifications, certifications, and environmental specifications on the PanelView Plus 7 Standard terminals, refer to the PanelView Plus 7 Standard Terminals Technical Data, publication <u>2711P-TD008</u>.

Terminal Selection

Model	Color Touch Dis	DLR	Brandless	
Model	Cat. No.	Size	Support	Dialitiess
	2711P-T4W21D8S			
400W	2711P-T4W21D8S-B	4 in.		Х
4000	2711P-T4W22D8S	(Wide)	Χ	
	2711P-T4W22D8S-B		Χ	Х
	2711P-T6C21D8S			
600	2711P-T6C21D8S-B	6 in		Х
600	2711P-T6C22D8S	— 6 in.	Х	
	2711P-T6C22D8S-B		Х	Х
	2711P-T7C21D8S			
700	2711P-T7C21D8S-B	7:5		Х
700	2711P-T7C22D8S	7 in.	Х	
	2711P-T7C22D8S-B		Х	Х
	2711P-T9W21D8S			
000W	2711P-T9W21D8S-B	9 in.		Х
900W	2711P-T9W22D8S	(Wide)	Х	
	2711P-T9W22D8S-B		Х	Х
	2711P-T10C21D8S			
1000	2711P-T10C21D8S-B	10 in.		Х
1000	2711P-T10C22D8S	10 111.	Χ	
	2711P-T10C22D8S-B		Х	Х
	2711P-T12W21D8S			
120011	2711P-T12W21D8S-B	12 in.		Х
1200W	2711P-T12W22D8S	(Wide)	Х	
	2711P-T12W22D8S-B		Х	Х
	2711P-T15C21D8S			
1500	2711P-T15C21D8S-B	15 in		Х
1500	2711P-T15C22D8S	— 15 in.	Х	
	2711P-T15C22D8S-B		Х	Х

For information about accessories that are available for these terminals, see page <u>46</u>.

PanelView Plus 6 – 700, 1000, 1250, and 1500 Terminals

This platform uses modular components with value-added options for flexible system configuration. These components are usable across the entire PanelView™ Plus 6 platform and install with minimal effort:

- Color display modules that range from 6.5 inches to 15 inches in size with either key, touch screen, or combination key/touch-screen input
- Windows CE logic modules providing desktop access
- Optional communication modules for network communication



A high-bright display for outdoor use, plus conformal-coated and marine-certified components, extend the ability of this platform to operate in environments with even more stringent and varying requirements.

The core component of this platform is the high-performance logic module that runs a closed or open Windows CE desktop environment with optional, extended features and file viewers. System integrators and OEMs can configure and deploy systems that allow or restrict desktop access.

Terminal Features

Features	Description
High memory capacity	512 MB RAM and 512 MB nonvolatile memory (approx. 79 MB free user memory)
Power input	AC or DC
Network interface	Optional DH+™, DH-485, or ControlNet communication module
Communication ports	Ethernet, RS-232 serial
USB ports	2 USB host ports for connecting a USB mouse, keyboard, printer, and USB drives that are hot swappable 1 USB device port for connecting a host personal computer
Secure Digital (SD) card slot	Hot-swappable card slot supports 1784-SDx SD cards for transferring files, upgrading firmware, or logging data
Operating system	All terminals run the Windows CE 6.0 operating system (OS) which provides OS functionality that meets the needs of most users: • FTP server • VNC client/server • PDF reader • Active X controls • Third-party device support • FactoryTalk ViewPoint Additional functionality is available by ordering terminals with optional, extended features: • Internet Explorer™ web browser • Remote desktop connection • Media player • Microsoft file viewers for PowerPoint, Excel, and Word • WordPad text editor
Software	FactoryTalk® View Machine Edition Station (runtime) software, version 6.0 or later, is preloaded and activated on each terminal Single license support for FactoryTalk ViewPoint software, version 1.2 or later, gives remote users access to terminal displays via a standard web browser HMI applications are developed with FactoryTalk View Studio for Machine Edition software, which is purchased separately
Preferred controller	ControlLogix or CompactLogix

For complete technical specifications, certifications, and environmental specifications on the PanelView Plus 6 terminals, refer to the PanelView Plus 6 Specifications Technical Data, publication 2711P-TD005.

Terminal Selection

Model ⁽¹⁾		Input Type		Color Display Size	Input	Onorating System
Model	Keypad	Touch	Keypad/Touch	Color Display Size	Power	Operating System
	2711P-K7C4D8	2711P-T7C4D8	2711P-B7C4D8		DC	
	_	2711P-T7C4D8K ⁽²⁾	_		DC	Windows CE 6.0
700	2711P-K7C4A8	2711P-T7C4A8	2711P-B7C4A8	7-in.	AC	
	2711P-K7C4D9	2711P-T7C4D9	2711P-B7C4D9		DC	Windows CE 6.0 with extended features
	2711P-K7C4A9	2711P-T7C4A9	2711P-B7C4A9		AC	Williaows CE 0.0 Willi exteriaed leatures
	2711P-K10C4D8	2711P-T10C4D8	2711P-B10C4D8		DC	Windows CF 6.0
1000	2711P-K10C4A8	2711P-T10C4A8	2711P-B10C4A8	10-in	AC	VVIIIdows CL 0.0
1000	2711P-K10C4D9	2711P-T10C4D9	2711P-B10C4D9	10-111	DC	Windows (F.6.0 with extended features
	2711P-K10C4A9	2711P-T10C4A9	2711P-B10C4A9		AC	Williaows CL 0.0 With extended leatures
	2711P-K12C4D8	2711P-T12C4D8	2711P-B12C4D8		DC	
	_	2711P-T12C4D8K ⁽²⁾	-		DC	Windows CE 6.0
1250	2711P-K12C4A8	2711P-T12C4A8	2711P-B12C4A8	12-in	AC	
	2711P-K12C4D9	2711P-T12C4D9	2711P-B12C4D9		DC	Windows CE 6.0 with extended features
	2711P-K12C4A9	2711P-T12C4A9	2711P-B12C4A9		AC	Willianms CE 0.0 Milli extellaed leatures
	2711P-K15C4D8	2711P-T15C4D8	2711P-B15C4D8		DC	Windows CE 6.0
1500	2711P-K15C4A8	2711P-T15C4A8	2711P-B15C4A8		AC	WIIIIUWS CL 0.0
1300	2711P-K15C4D9	2711P-T15C4D9	2711P-B15C4D9	.ווו-כו	DC	Windows CF 6.0 with extended features
	2711P-K15C4A9	2711P-T15C4A9	2711P-B15C4A9		AC	WILLIAMS CE O'O MITH EXTERIAED LEGITIES

⁽¹⁾ These PanelView Plus 6 terminals include Ethernet and RS-232 Communication ports, and two USB ports.

⁽²⁾ This model includes conformal coating.

Modular Components

Display modules, logic modules, and communication modules can be ordered as separate components for field installation.

Display Modules

Model	Cat. No.	Input Type	Display	Marine Certified	Conformal Coated	Built-in Antiglare Overlay
700	2711P-RDK7C	Keypad				
	2711P-RDK7CK	псурац			Х	
	2711P-RDT7C					
	2711P-RDT7CK	Touch	7-in. color		Х	
	2711P-RDT7CM		/ -III. COIOI	Х		
	2711P-RDB7C					
	2711P-RDB7CK	Keypad/Touch			Х	
	2711P-RDB7CM			Х		
	2711P-RDK10C	Keypad	10-in. color			
	2711P-RDT10C	Touch				
1000	2711P-RDT10CM	loucii		Х		
	2711P-RDB10C	Keypad/Touch				
	2711P-RDB10CM	- Reypau/Touch		Х		
	2711P-RDK12C	Vounad	12-in. color			
	2711P-RDK12CK	Keypad			Х	
	2711P-RDT12C					
1250	2711P-RDT12CK	Tarrah			Х	
1250	2711P-RDT12AG	Touch				Х
	2711P-RDT12H ⁽¹⁾					
	2711P-RDB12C	V 1/T 1				
	2711P-RDB12CK	Keypad/Touch			Х	
	2711P-RDK15C	Keypad				
1500	2711P-RDT15C	т	15			
1500	2711P-RDT15AG	Touch	15-in. color			Х
	2711P-RDB15C	Keypad/Touch	1			

⁽¹⁾ This catalog number is a high-bright display module, indicated by the H at end of cat. no., which is designed for outdoor applications. The high-bright display module can be used only with DC-powered logic modules.

Logic Modules

Extended Features	Cat. No.	Power Input	Memory RAM/Nonvolatile	Communication	Marine Certified	Conformal Coated	Included Software
	2711P-RP8A	AC		Ethernet	Х		Windows CE 6.0 operating system without
N-	2711P-RP8D		512 MB/512 MB	RS-232 Network interface for	Х		extended features/file viewersFactoryTalk View Machine Edition Station
No	2711P-RP8DK	DC	(approximately 79 MB free user memory)	communication module	Х	Х	 (runtime), version 6.0 or later FactoryTalk ViewPoint software, version 1.2 or later
	2711P-RP9A	AC		• Ethernet	Х		Windows CE 6.0 operating system with extended
v	2711P-RP9D		512 MB/512 MB	RS-232 Network interface communication module	Х		features/file viewers FactoryTalk View Machine Edition Station
Yes	2711P-RP9DK	DC	(approximately 79 MB free user memory)		Х	Х	 (runtime), version 6.0 or later FactoryTalk ViewPoint software, version 1.2 or later

Communication Modules

C-4 N-		Co	Conformal	Marine		
Cat. No.	Ethernet	DH+	DH-485	ControlNet ⁽²⁾	Coated	Certified
2711P-RN6		Х	Х			
2711P-RN6K		Х	Х		Х	
2711P-RN15S				Х		Х
2711P-RN15SK				Х	Х	
2711P-RN20 ⁽¹⁾	Х					

⁽¹⁾ All terminals have an Ethernet port. The cat. no. 2711P-RN20 module provides an additional Ethernet port.

For information about accessories that are available for these terminals, see page <u>47</u>.

⁽²⁾ Scheduled and unscheduled communication.

PanelView Plus 6 – 400 and 600 Terminals

The smaller PanelView™ Plus 6 - 400 and 600 terminals combine the display, logic, memory, and power into one base unit:

- The 400 model has a 3.5-in. color graphic display with keypad or combination key and touch input, or a grayscale display with keypad input.
- The 600 model has a 5.7-in. color or grayscale graphic display with keypad, touch screen, or combination keypad/touch-screen input.



This new generation of terminals runs the Windows CE 6.0 operating system similar to the PanelView Plus 6 - 700...1500 terminals. The terminals run HMI applications

but also allow access to the desktop. For users with more complex application requirements, the 600 color terminals can be ordered with optional, extended features and file viewers.

Terminal Features

Features	Description
High memory capacity	256 MB RAM and 512 MB nonvolatile memory (approximately 73 MB free user memory)
Power input	AC or DC
Communication ports	Units are available with one of these communication options: RS-232 Ethernet and RS-232 Separate communication modules are not supported.
USB ports	 1 USB host ports for connecting a USB mouse, keyboard, printer, and USB drives that are hot swappable 1 USB device port for connecting a host personal computer
Secure Digital (SD) card slot	Hot-swappable card slot supports 1784-SDx SD cards for transferring files, upgrading firmware, or logging data
Operating system	All terminals run the Windows CE 6.0 operating system (OS) which provides OS functionality that meets the needs of most users: • FTP server • VNC client/server • PDF reader • FactoryTalk Viewpoint • Active X controls • Third-party device support Additional functionality is available for the 600 terminals by ordering terminals with these optional, extended features: • Internet Explorer™ web browser • Media player • Microsoft file viewers for PowerPoint, Excel, and Word • WordPad text editor
 FactoryTalk® View Machine Edition Station (runtime) software, version 6.10 or later, is preloaded and a terminal HMI applications are developed with FactoryTalk View Studio for Machine Edition software, which is presented to the property of the property of the presented and a terminal 	
Reset and default switches	Provide easy access to diagnostic and repair operations
Preferred controller	CompactLogix™ or ControlLogix®

For complete technical specifications, certifications, and environmental specifications on the PanelView Plus 6 terminals, refer to the PanelView Plus 6 Specifications Technical Data, publication 2711P-TD005.

Terminal Selection

Model ⁽¹⁾		Input Type	Dienlay Cino	Comm	Communication		O	
	Keypad	Touch	Keypad/Touch	Display Size	RS-232	Ethernet	Power	Operating System
	2711P-K4M5A8	_	_	4-in. Grayscale	Х		AC	
	2711P-K4M5D8	_	_		Х		DC	
	2711P-K4M20A8	_	_		Х	Х	AC	
400	2711P-K4M20D8	_	_		Х	Х	DC	
400	2711P-K4C5A8	_	2711P-B4C5A8		Х		AC	
	2711P-K4C5D8	_	2711P-B4C5D8	4-in. Color	Х		DC	
	2711P-K4C20A8	_	2711P-B4C20A8	4-III. COIOF	Х	Х	AC	
	2711P-K4C20D8	_	2711P-B4C20D8		Х	Х	DC	Windows CF 6.0
	2711P-K6M5A8	2711P-T6M5A8	2711P-B6M5A8		Х		AC	Willidows CE 0.0
	2711P-K6M5D8	2711P-T6M5D8	2711P-B6M5D8	6-in. Grayscale	Х		DC	
	2711P-K6M20A8	2711P-T6M20A8	2711P-B6M20A8	0-III. Grayscale	Х	Х	AC	
	2711P-K6M20D8	2711P-T6M20D8	2711P-B6M20D8		Х	Х	DC	
	2711P-K6C5A8	2711P-T6C5A8	2711P-B6C5A8		Х		AC	
600	2711P-K6C5D8	2711P-T6C5D8	2711P-B6C5D8		Х		DC	
000	2711P-K6C20A8	2711P-T6C20A8	2711P-B6C20A8		Х	Х	AC	
	2711P-K6C20D8	2711P-T6C20D8	2711P-B6C20D8	6-in. Color TFT	Х	Х	DC	
	2711P-K6C5A9	2711P-T6C5A9	2711P-B6C5A9	0-111. COIOI 171	Х		AC	
	2711P-K6C5D9	2711P-T6C5D9	2711P-B6C5D9		Х		DC	Windows CE 6.0 with extended features and file
	2711P-K6C20A9	2711P-T6C20A9	2711P-B6C20A9		Х	Х	AC	viewers
	2711P-K6C20D9	2711P-T6C20D9	2711P-B6C20D9		Х	Х	DC	

 $^{(1) \}quad \text{These PanelView}^{\text{\tiny{M}}} \, \text{Plus 6 terminals include one USB port.}$

For information about accessories available for these terminals, see page <u>47</u>.

PanelView Plus 6 – Compact Terminals

The next generation PanelView[™] Plus 6 Compact 400, 600, and 1000 terminals offer just the right hardware and software functionality to meet the needs of mid-size applications. Any application that is created for a compact terminal is also compatible with other PanelView Plus 6 terminals. Key features include the following:

- 25 displays and 200 alarm messages supported in the FactoryTalk® View Compact Machine Edition application
- Fixed hardware configurations without the addition or replacement of modular components



Terminal Features

Features	Description				
High memory capacity	256 MB RAM and 512 MB nonvolatile memory (approximately 73 MB free user memory) ⁽¹⁾				
Power input	DC				
Communication ports	RS-232 serial and Ethernet				
USB ports	1 USB device port for connecting a host personal computer				
Secure Digital (SD) card slot	Hot-swappable card slot supports 1784-SDx SD cards for transferring files, upgrading firmware, or logging data				
Operating system	All terminals run the Windows CE 6.0 operating system (OS) providing OS functionality needed for most users needs: • FTP server • VNC client/server • PDF reader • FactoryTalk Viewpoint • Active X controls • Third-party device support				
 FactoryTalk® View Machine Edition Station (runtime) software, version 6.10 or later, is preloaded and activated on each Single license support for FactoryTalk ViewPoint software, version 1.2 or later, gives remote users access to a terminal d web browser HMI applications are developed with FactoryTalk View Studio for Machine Edition software, which is purchased separal Connection to single controller by using either RSLinx® Enterprise software, version 5.51 or later, or KEPServer software 					
Preferred controller	CompactLogix™				

⁽¹⁾ The 10.4 in. terminal comes with 512 MB RAM and 512 MB nonvolatile memory (approximately 79 MB free user memory).

For complete technical specifications, certifications, and environmental specifications on the PanelView Plus 6 terminals, refer to the PanelView Plus 6 Specifications Technical Data, publication 2711P-TD005.

Terminal Selection

Model		Display				
Model	Keypad	Touch	Keypad/Touch	Size	Туре	
	2711PC-K4M20D8	_	_	4-in.	Grayscale	
400	_	_	2711PC-B4C20D8		Color	
	_	_	2711PC-B4C20D8-LR		Low Reflective	
600	_	2711PC-T6M20D8	_	6-in.	Grayscale	
000	_	2711PC-T6C20D8	_		Color	
1000	_	2711PC-T10C4D8	_	10-in.	COIOI	

For information about accessories that are available for these terminals, see page 49.

PanelView Plus 6 – 0	Compact Terminals
----------------------	-------------------

Notes:

MobileView Tethered Operator Terminals

The MobileView™ 2711T family of human machine interface (HMI) devices have a rugged design with Microsoft® Windows® 7 Embedded Standard. The MobileView 2711T terminal features include a 3-position enable switch, touch and function keys, and stop push buttons. These features allow operator access to the safety system of the machine and the general interface to its control system.



The MobileView 2711T terminal is ideal for various applications, including:

- Operator panel for machines and plants
- Teach and programming panel for robots
- Test, maintenance, and startup

The MobileView 2711T terminal easily adapts to specific applications by using configurable operating and control elements. A cable and junction box are required for the operation of a MobileView terminal.

Terminal Features

Features	Description
Display size	10 in.
Enabling Switch	Yes
High memory capacity	4 GB RAM/32 GB SSD
Power input	DC
Communication ports	10/100 Ethernet
USB ports	One USB host port
Secure Digital (SD) card slot	Internal SD card
Operating system	All terminals run the Windows® 7 Embedded Standard operating system (OS).
Software	FactoryTalk® View Studio for Machine Edition
Preferred controller	ControlLogix®

For complete technical specifications, certifications, and environmental specifications on the MobileView tethered operator terminals, refer to the MobileView Tethered Operator Terminals and Junction Boxes Technical Data, publication <u>2711T-TD001</u>.

Terminal Selection – First Generation MobileView Terminals

							2-circuit F	ush Button
Cat. No.	Display Size (in.)	Touch Screen	Function Keys	3-position Enabling Switch	3-position Key Switch	Momentary Button	E-stop (red/yellow)	Stop (gray)
2711T-B10R1K1					Yes	No	Yes	No
2711T-B10R1M1			Yes			Yes	163	NO
2711T-F10G1N1	10.1	Yes		Yes	No		No	Yes
2711T-T10G1N1			No		INU	No	NO	ies
2711T-T10R1N1			INU				Yes	No

Terminal Selection – Second Generation MobileView Terminals

							2-circuit Pu	sh Button
Cat. No.	Display Size (in.)	Touch Screen	Function Keys	3-position Enabling Switch	3-position Key Switch	Momentary Button	Illuminated E-stop (red/yellow)	Stop (gray)
2711T-B10I1N1	10.1	Yes	Yes	Yes	No	No	Yes	No
2711T-T10I1N1-TC	10.1	16	No	163	NO	INU	163	NO

MobileView	Tethered	Operator	Terminals

Notes:

PanelView 800 Terminals

When you need an essential component but with a reduced cost, look to the PanelView™ 800 family of operator interface devices. The PanelView 800 platform features a full line of 4-inch, 7-inch, and 10-inch displays (PanelView Component terminals maintain their 2-inch and 3-inch displays). Preferred integration with Allen-Bradley® MicroLogix™, Micro800®, CompactLogix™ 5370, and SLC™ 500 families of logic controllers offers a control and visualization solution for various applications. The PanelView 800 platform includes the Connected Components Workbench™ software as the common programming software.



Other key features include the ability to do the following:

- Secure information on screens with user name and password protection.
- Remote monitoring with Virtual Network Computing (VNC) server.
- Display information in languages including Chinese, Portuguese, French, Italian, German, Spanish, and Korean.
- Alert operators with alarm messages that include embedded variables and an alarm status/history.
- Upload and download groups of data or parameter settings within the recipe feature.
- Use Connected Components Workbench software, the integrated design and configuration software that offers HMI programming and controller programming within the same common platform.

Terminal Features

Features	Description
High memory capacity	256 MB RAM and 256 MB storage
Power input	24V DC
Communication ports	Serial ⁽¹⁾ and Ethernet
USB ports	One USB high-speed 2.0 host port
Software	Connected Components Workbench with DesignStation
Preferred controller	MicroLogix, Micro800, and CompactLogix 5370 controllers (2)

⁽¹⁾ Serial refers to RS-232 (DF1), RS-232 (DH-485), RS-485 communication.

For complete technical specifications, certifications, and environmental specifications on the PanelView 800 terminals, refer to the PanelView 800 Terminals Technical Data, publication <u>2711R-TD001</u>.

For complete technical specifications, certifications, and environmental specifications on the PanelView Component terminals, refer to the PanelView Component Specifications Technical Data, publication <u>2711C-TD001</u>.

⁽²⁾ CompactLogix 5370, excluding L37 and L38.

Terminal Selection

Model	Cat. No.		Display	lanut Tuna	
Model	Cat. No.	Size	Туре	Input Type	
	2711R-T4T	4 in.		Analog touch and function keys	
PanelView 800	2711R-T7T	7 in.	Color transmissive TFT	Andreadough	
	2711R-T10T	10 in.		Analog touch	
PanelView	2711C-F2M	2-in.		Four function keys	
Component C200	2711C-K2M	2-111.	Monochrome transflective STN	Ten function keys and numeric keypad	
PanelView Component C300	2711C-T3M	2 in	- Mionochrome transflective 51 N	Touch screen	
	2711C-K3M	3-in.		Ten function keys and numeric keypad	

PanelView Terminal Accessories

The tables in this chapter list accessories and communication cables available for PanelView™ terminals.

PanelView 5000 Accessories

The following tables list accessories for PanelView 5000 terminals. For information about keyboards and pointing devices that are compatible with the PanelView 5000 terminals, see page <u>83</u>.

Protective Overlays

Cat. No.	PanelView 5000 Terminal Model	Input	Display	Quantity
2711P-RGT7SP		Touch		
2711P-RGB7P	7 in.	Touch with key- pad	_	
2711P-RGT7W]	Touch	Wide	
2711P-RGT9SP	9 in.	Touch	wide	3
2711P-RGT10SP		loucii	_	
2711P-RGB10P	10 in.	Touch with key- pad		
2711P-RGT12SP	12 in.	Touch	Wide	
2711P-RGT15SP		loucii		
2711P-RGB15P	15 in.	Touch with key- pad	_	
2711P-RGT19P	19 in.	Touch		

Power Supplies and Power Terminal Blocks

Cat. No.	Description	Quantity
1606-XLP95E	DIN-rail power supply, 2428V DC output voltage, 95 W	
1606-XLP100E	DIN-rail power supply, 2428V DC output voltage, 100 W	1
2711P-RSACDIN	DIN-rail power supply, AC-to-DC, 85265V AC, 4763 Hz	
2711P-RTBDSP	3-pin DC power terminal block	10

USB Programming Cable

Cat. No.	Description	Length
6189V-USBCBL2	Programming cable that connects the device port of the terminal to a USB host port of a computer	1.8 m (5.9 ft)

Mounting Hardware

Cat. No.	Description	Quantity
2711P-RMCP	Mounting levers	16

Battery Replacement

Cat. No.	Description	Quantity
2711P-RY2032	Lithium coin cell battery, CR2032 equivalent	1

Secure Digital (SD) Cards⁽¹⁾

Cat. No.	Description
1784-SD1	1 GB SD card
1784-SD2	2 GB SD card
1784-SDHC8	8-GB SDHC card
1784-SDHC32	32-GB SDHC card
2711C-RCSD	USB to SD adapter for SD card

To help reduce the chance of corruption when you use SD Cards or USB drives with the terminal, Rockwell Automation recommends that you use only the above SD card catalog numbers.

The SD™ and SDHC™ accessory cards in the above table have been designed to meet industrial robustness and environmental requirements. Rockwell Automation recommends that you use these accessory cards with the terminal to help reduce the chances of corruption. Studio 5000 View Designer software requires the following for SD cards that are inserted into the HMI device:

- 4 GB of free space
- A supported SDHC card type, preferably one listed in the <u>Secure Digital (SD) Cards</u> table
- An environmental rating for the PanelView 5000 environment
- A supported format of either FAT32 or ext3

ArmorView Plus 7 Accessories

The following tables list accessories for ArmorView Plus 7 terminals.

Mounting Hardware

Cat. No.	Description	Quantity
2711P-RVESA01	VESA kit (VESA access cover and I/O plate)	1

Handle

Cat. No.	Description	Quantity
2711P-RHNDL01 ⁽¹⁾	Handle (83.1 x 345 x 50.7 (3.27 x 13.58 x 2.0))	1

⁽¹⁾ Operators can install one, two, or three handles to the ArmorView Plus 7 terminal. Indentations for installing the handle are located opposite the arm mount adapter (or the I/O plate), and on both sides. To install more than one handle, order multiple handle kits.

Stack Light

Cat. No.	Description	Quantity
854J-BVMC (vertical mount) ⁽¹⁾	40 mm (1.57 in.) control tower stack light, black base, vertical mount, cap included	1

⁽¹⁾ The stack light can be installed on the right, left, or both sides of the ArmorView Plus 7 terminal. If it is attached on the left side, it faces upward, and if it is attached on the right side, it faces downward. To install more than one stack light, order multiple stack lights.

Cables

Cat. No.	Description	Quantity
2711P-RIOIN3M	Input point cable for customer-installed switch (3-pin male Pico™ style connector for Ethernet I/O module)	1
2711P-RIOUT3M	Output point cable for customer-installed indicator light (3-pin male Pico style connector for Ethernet I/O module)	1

PanelView Plus 7 Accessories – Performance Terminals

The following tables list accessories for PanelView Plus 7 Performance terminals. For information about keyboards and pointing devices that are compatible with the PanelView Plus 7 Performance terminals, see page <u>83</u>.

Protective Overlays

Cat. No.	PanelView Plus 7 Terminal Model	Input	Quantity
2711P-RGT7SP	7 in.	Touch	
2711P-RGB7P	7 111.	Touch with keypad	
2711P-RGT9SP	9 in. (wide)	Touch	
2711P-RGT10SP	10 in.	loucii	
2711P-RGB10P	IU IN.	Touch with keypad	3
2711P-RGT12SP	12 in. (wide)	Touch	
2711P-RGT15SP	15 in.	loucii	
2711P-RGB15P	ווו כו.	Touch with keypad	
2711P-RGT19P	19 in.	Touch	

Mounting Hardware

Cat. No.	Description	Quantity
2711P-RMCP ⁽¹⁾	Mounting levers	16
2711P-RTMC ⁽²⁾	Mounting clips	8

⁽¹⁾ These levers are also used with the PanelView 5510 terminals.

Battery Replacement

Cat. No.	Description	Quantity
2711P-RY2032	Lithium coin cell battery, CR2032 equivalent	1

Battery Cover

Cat. No.	Description	Quantity
2711P-RYKS	Replacement cover for the battery compartment.	3

Cables

Cat. No.	Description	Quantity
9300-USBCBL-CP3	USB-A, 9 pin D-sub connector, serial, 2 m (6.56 ft)	1
9300-USBCBL-PM02	USB-A, 8-pin MicroLogix, serial, 2 m (6.56 ft)	1

⁽²⁾ Catalog number 2711P-RTMC mounting clips are used for stainless steel terminals, catalog numbers 2711P-T9W22D9P-BSHK, or 2711P-T12W22D9P-BSHK. Catalog number 2711P-T12W22D9P-BSHK requires 10 mounting clips. If you need more than eight clips, order two 2711P-RTMC mounting clip kits.

Secure Digital (SD) Cards

Cat. No.	Description	Quantity
1784-SD1	1 GB SD card	1
1784-SD2	2 GB SD card	!

Power Supplies

Cat. No.	Description	Quantity
1606-XLP95E	DIN-rail power supply, 2428V DC output voltage, 95 W	
1606-XLP100E	DIN-rail power supply, 2428V DC output voltage, 100 W	1
2711P-RSACDIN	DIN-rail power supply, AC-to-DC, 85265V AC, 4763 Hz	

Terminal Blocks

Cat. No.	Description	Quantity
2711P-RTBAP	3-pin AC power terminal block	10
2711P-RTBDSP	3-pin DC power terminal block	10

IMPORTANT

Before you select the appropriate replacement gasket, you must identify the series of the PanelView Plus 7 Performance Stainless Steel terminal. The terminal's series information is located on the terminal's product nameplate label. In the following table, gaskets that are listed for use on Series B terminals are not certified for use on Series A terminals, and gaskets that are listed for use on Series A terminals are not certified for use on Series B terminals.

Gaskets

Cat. No.	Description	Trminal Series		
2711P-RGST9W	Hygienic gasket, blue silicone For 9-in. Series A Stainless Steel Terminals	A 1		
2711P-RGST12W	Hygienic gasket, blue silicone For 12-in. Series A Stainless Steel Terminals	A 1		
2711P-RGST9WB	Hygienic gasket, blue, silicone, with ribs For 9-in. Series B Stainless Steel Terminals	B 1		
2711P-RGST9WB	Hygienic gasket, blue, silicone, with ribs For 12-in. Series B Stainless Steel Terminals	В	1	

PanelView Plus 7 Accessories – Standard Terminals

The following tables list accessories for PanelView Plus 7 standard 4, 6, 7, 9, 10. 12, and 15-inch terminals. Display modules, logic modules, and communication modules can be ordered as separate components for field installation. For information about keyboards and pointing devices that are compatible with the PanelView Plus 7 standard terminals, see page 83.

Protective Overlays

Cat. No.	PanelView Plus 7 Terminal Model		Quantity
2711P-RGT4S	4 in. (Wide)		
2711P-RGT6S	5 in.		
2711P-RGB7SP	6 in.		
2711P-RGT9SP	9 in. (Wide)	Touch 3	
2711P-RGT10SP	10 in.		
2711P-RGT12SP	12 in. (Wide)		
2711P-RGT15SP	15 in.		

Mounting Hardware

Cat. No.	Description	Quantity
2711P-RMCS	Mounting levers	12

Battery Replacement

Cat. No.	Description	Quantity
2711P-RY2032	Replacement battery CR2032 coin-cell equivalent battery	1

Battery Cover

Cat. No.	Description	Quantity
2711P-RYKS	Replacement cover for the battery compartment.	3

Cables

Cat. No.	Description Quan	
9300-USBCBL-CP3	JSB-A, 9 pin D-sub connector, serial, 2 m (6.56 ft)	
9300-USBCBL-PM02	USB-A, 8-pin MicroLogix, serial, 2 m (6.56 ft)	

Secure Digital (SD) Cards

Cat. No.	Description	
1784-SD1	1 GB SD card	
1784-SD2	2 GB SD card	

SD Cover

Cat. No.	Description	Quantity
2711P-RCKS	Replacement cover for the SD compartment.	3

Power Supplies

Cat. No.	Description	
1606-XLP95E	DIN-rail power supply, 2428V DC output voltage, 95 W	
1606-XLP100E	DIN-rail power supply, 2428V DC output voltage, 100 W	
2711P-RSACDIN	DIN-rail power supply, AC-to-DC, 85 265V AC, 47 63 Hz	

Terminal Blocks

Cat. No.	Description	Quantity
2711P-RTBAP	DC power terminal block	10

PanelView Plus 6 Accessories

The following tables list accessories for PanelView Plus 6-400, 600, 700, 1000, 1250, and 1500 terminals. For information about keyboards and pointing devices that are compatible with the PanelView Plus 6 terminals, see page 83.

Programming Cables

Cat. No.	Terminal Model	Description	Length
6189V-USBCBL2	400,600	Programming cable that connects the USB device port of the terminal to a USB host	1.8 m (6 ft)
2711C-CBL-UU02	700, 1000, 1250, 1500	port of a computer	2 m (6.5 ft)

Function Key Legend Inserts

Cat. No.	Terminal Model ⁽¹⁾	Description
2711P-RFK6	600 keypad and keypad/ touch	
2711P-RFK7	700 keypad	
2711P-RFK10	1000 keypad	Blank legend inserts and software
2711P-RFK12	1250 keypad	7
2711P-RFK15	1500 keypad	7

⁽¹⁾ Applies to keypad and keypad/touch-screen terminals.

Secure Digital (SD) Cards

Cat. No.	Terminal Model	Description
1784-SD1	400, 600, 700, 1000,	1 GB Secure Digital (SD) card
1784-SD2	1250, 1500	2 GB Secure Digital (SD) card

Antiglare Overlays

Cat. No. ⁽¹⁾	Terminal Model	Туре
2711P-RGB4	400 grayscale or color	Keypad, Key/Touch
2711P-RGK6	600 grayscale or color	Reypau, Ney/Toucii
2711P-RGT6	- 000 grayscale of color	Touch
2711P-RGK7	700	Keypad, Key/Touch
2711P-RGT7	700	Touch
2711P-RGK10	1000	Keypad, Key/Touch
2711P-RGT10	1000	Touch
2711P-RGK12	1250	Keypad, Key/Touch
2711P-RGT12	1230	Touch
2711P-RGK15	1500	Keypad, Key/Touch
2711P-RGT15	1000	Touch

⁽¹⁾ Three overlays are shipped with each catalog number.

Mounting Hardware

Cat. No.	Terminal Model	Description	Quantity
2711P-RTFC	400,600	Mounting levers	0
2711P-RTMC	700, 1000, 1250, 1500	Mounting clips	O

Battery Replacement

Cat. No.	Terminal Model	Description	Quantity
2711P-RY2032	400, 600, 700, 1000, 1250, 1500	Replacement battery CR2032 coin-cell equivalent battery	1

Power Supply and Power Terminal Blocks

Cat. No.	Terminal Model	Description	Quantity
2711P-RSACDIN	400, 600, 700, 1000, 1250, 1500	DIN-rail power supply, AC-to-DC, 85265V AC, 4763 Hz	1
2711P-6RSA		AC power module converts a DC-powered terminal to AC power	
2711P-RVAC	400, 600	AC power terminal block	
2711P-TBDC		DC power terminal block	10
2711P-RTBAC3	700 1000 1350 1500	AC power terminal block	10
2711P-RTBDC2	700, 1000, 1250, 1500	2-pin DC power terminal block	

Solar Visor

Cat. No.	Terminal Model	Description
2711P-RVT12	1250	Solar visor for 1250 high-bright display module, cat. no. 2711P-RDT12H

Backlight Replacements

Cat. No.	Terminal Model	Series	Number of Backlights
2711P-RL7C	700	A and B	
2711P-RL7C2		C and D	1
2711P-RL10C2	1000	B and C	
2711P-RL12C	1250	A and B	2
2711P-RL12C2		C	1
2711P-RL15C	1500	В	2

Bezel Replacements

Cat. No.	Terminal Model	Туре
2711P-RBK7		Keypad
2711P-RBT7	700	Touch
2711P-RBB7		Key/Touch
2711P-RBK10		Keypad
2711P-RBT10	1000	Touch
2711P-RBB10		Key/Touch
2711P-RBK12		Keypad
2711P-RBT12	1250	Toursh
2711P-RBT12H ⁽¹⁾	1250	Touch
2711P-RBB12		Key/Touch
2711P-RBK15		Keypad
2711P-RBT15	1500	Touch
2711P-RBB15		Key/Touch

⁽¹⁾ Applies to the cat. no. 2711P-RDT12H 1250 high-bright display module.

PlusView Plus 6 Compact Accessories

The tables list accessories for PanelView Plus 6 Compact terminals.

Secure Digital (SD) Cards

Cat. No.	Description
1784-SD1	1 GB SD card
1784-SD2	2 GB SD card

Antiglare Overlays

Cat. No. ⁽¹⁾	Terminal Model	Input Type		
Cat. No.	Terminal Model	Keypad	Touch	Key/Touch
2711P-RGB4	400 grayscale or color	Χ		Х
2711P-RGT6	600 grayscale or color		Х	
2711P-RGT10	1000 color		Х	

⁽¹⁾ Three overlays are shipped with each catalog number.

Mounting Hardware

Cat. No.	Description	Quantity
2711P-RTFC	Mounting levers (600 only)	Q
2711P-RTMC	Mounting levers for (1000 only)	O

Power Supply and Power Terminal Blocks

Cat. No. Description		Quantity
2711P-RSACDIN	DIN-rail power supply, AC-to-DC, 85265V AC, 4763 Hz	
2711P-6RSA	AC power module converts a DC-powered terminal to AC power (400 and 600 only)	1
2711P-TBDC	DC power terminal block (400 and 600 only)	10
2711P-RTBDC2	2-pin DC power terminal block (1000 only)	10

Cables

Cat. No.	Description	Length
6189V-USBCBL2	Programming cable that connects the USB device port of the terminal to a USB host port of a computer (400 and 600 only)	1.8 m (6 ft)
2711C-CBL-UU02	Programming cable that connects the USB device port of the terminal to a USB host port of a computer (1000 only)	2 m (6.5 ft)

Battery Replacement

Cat. No.	Description	Quantity
2711P-RY2032	Replacement battery CR2032 coin-cell equivalent battery	1

MobileView Tethered Operator Terminal Accessories

The tables list accessories for the 2711T tethered operator terminals.

For First Generation MobileView Terminals (cat. nos. 2711T-B10R1K1, -B10R1M1, -F10G1N1, -T10G1N1, and -T10R1N1)

Cat. No.	Description	
2711T-5MCABLE	Connection cable 5 m (16.4 ft) with silver connector to connect a 20-pin MobileView™ terminal to an IP20 junction box.	
2711T-10MCABLE	Connection cable 10 m (32.8 ft) with silver connector to connect a 20-pin MobileView terminal to an IP20 junction box.	
2711T-15MCABLE	Connection cable 15 m (49.2 ft) with silver connector to connect a 20-pin MobileView terminal to an IP20 junction box.	
2711T-JBIP20DC	A 24V DC powered, IP20 junction box that includes a junction box cap.	
2711T-JUMP	A silver, 20-pin bridge connector to bypass emergency stop (E-stop) contactors in an IP20 MobileView junction box. (1)	

⁽¹⁾ For applications where the customer plans to move one MobileView terminal between many MobileView junction boxes.

For Second Generation MobileView Terminals (cat. nos. 2711T-B10I1N1 and -T10I1N1-TC)

Cat. No.	Description	
2711T-5MCABLE2	Connection cable 5 m (16.4 ft) with black connector to connect a 22-pin MobileVilew terminal to an IP65 junction box.	
2711T-10MCABLE2	Connection cable 10 m (32.8 ft) with black connector to connect a 22-pin MobileView terminal to an IP65 junction box.	
2711T-15MCABLE2	Connection cable 15 m (49.2 ft) with black connector to connect a 22-pin MobileView terminal to an IP65 junction box.	
2711T-JBIP65DC1 ⁽¹⁾	A 24V DC powered, IP65 junction box with cord grips, and Box ID and E-stop bypass functionality.	
2711T-JBIP65DM1 ⁽¹⁾	A 24V DC powered, IP65 junction box with M12 on-machine connectors, and Box ID and E-stop bypass functionality.	
2711T-JBBKCOVER	A back cover accessory plate for the 2711T-JBIP65DC1 and 2711T-JBIP65DM1 junction boxes.	
2711T-22JUMP	A black, 22-pin bridge connector to bypass emergency stop (E-stop) contactors in an IP65 MobileView junction box. (2)	

⁽¹⁾ First generation MobileView terminals 2711T-T10G1N1 and 2711T-F10G1N1 can be used with IP65 junction boxes and 22-pin connection cables.

For All MobileView Terminals

Cat. No.	Description	
2711T-BRACKET	Mounting bracket for stationary operation or to store the terminal.	
2711T-VMBRACKET	VESA Mounting bracket for stationary operation, to store the terminal, or to lock the terminal for security reasons.	

⁽²⁾ For applications where the customer plans to move one MobileView terminal between many MobileView junction boxes.

PanelView 800 Terminal Accessories

The tables list accessories for PanelView 800 and PanelView Component terminals.

Antiglare Overlays

Cat. No. ⁽¹⁾	PanelView Component Model	Input Type		
		Function Key	Numeric Keypad	Touch
2711C-RG2F	C200	Х		
	C300			Х
2711C-RG2K	C200		Х	
	C300		Х	
2711C-RG6T ⁽²⁾	C600			Х
2711C-RG10T ⁽²⁾	C1000			Х

⁽¹⁾ Three overlays are shipped with each catalog number.

Power Terminal Blocks

Cat. No.	Description	Quantity
2711C-RJ422	RS-422/RS-485 connector with resistor ⁽¹⁾	10
2711R-TBDC	DC power terminal block	

⁽¹⁾ This power terminal block is also used with PanelView 800 terminals.

Power Supply

Cat. No.	Description	Quantity
2711P-RSACDIN	DIN-rail mount AC-to-DC power supply, 85265V AC, 4763 Hz ⁽¹⁾	1

⁽¹⁾ This power supply is also used with PanelView 800 terminals.

Adapter Plate Kit

Cat. No.	Description	Quantity
2711R-APK7	PanelView 800 Adapter Plate Kit for 7-Inch Terminal	1
2711R-APK10	PanelView 800 Adapter Plate Kit for 10-Inch Terminal	1

⁽²⁾ This product is scheduled to reach end-of-life (EOL) status in December 2017.

PanelView Terminal Communication Cables

The following tables list communication cables available for the PanelView family of terminals.

PanelView Plus 7 Terminals

The following tables list runtime communication cables for PanelView Plus 7 Standard (400W, 600, 700, 900W, 1000, 1200W, 1500) and PanelView Plus 7 Performance (700, 900W, 1000, 1200W, 1500, and 1900) terminals.

All PanelView Plus 7 terminals use a standard Ethernet 1585J-M type or 2711P-CBL-EX04 (4m/14 ft) cable for application transfers between a computer and the terminal and between the terminal and the Ethernet connection of the controller. There are two optional cables to use when serial communication is a must: 9300-USBCBL-CP3 and 9300-USBCBL-PMO2 for USB-to-serial connections.

Communication Cables: PanelView Plus 7 Terminals to PLC-5® Controllers

	PLC-5®E
PanelView Plus 7 Standard (400W, 600, 700, 900W, 1000, 1200W, 1500)	Port: CH2 Ethernet RJ45 Protocol: EtherNet/IP
PanelView Plus 7 Performance (700, 900W, 1000, 1200W, 1500, and 1900)	1585J-M type cable or 2711P-CBL-EX04 (4 m/14 ft)

Communication Cables: PanelView Plus 7 Terminals to SLC Controllers

	SLC™ 5/05
PanelView Plus 7 Standard (400W, 600, 700, 900W, 1000, 1200W, 1500))	Port: CH1 - Ethernet - RJ45 Protocol: EtherNet/IP
PanelView Plus 7 Performance (700, 900W, 1000, 1200W, 1500, and 1900)	1585J-M type cable or 2711P-CBL-EX04 (4 m/14 ft) 9300-USBCBL-CP3 cable for USB-to-serial communication

Communication Cables: PanelView Plus 7 Terminals to MicroLogix Controllers

	MicroLogix™ 1100, 1400
PanelView Plus 7 Standard (400W, 600, 700, 900W, 1000, 1200W, 1500)	Port: Ethernet – RJ45 Protocol: EtherNet/IP
PanelView Plus 7 Performance (700, 900W, 1000, 1200W, 1500, and 1900)	1585J-M type cable or 2711P-CBL-EX04 (4 m/14 ft) 9300-USBCBL-PM02 for USB-to-serial communication

Communication Cables: PanelView Plus 7 Terminals to CompactLogix Controllers

	CompactLogix™ L35E, L23E, L32E, 1768- ENBT, and 5370 L1, L2, L3
PanelView Plus 7 Standard (400W, 600, 700, 900W, 1000, 1200W, 1500)	Port: Ethernet – RJ45 Protocol: EtherNet/IP
PanelView Plus 7 Performance (700, 900W, 1000, 1200W, 1500, and 1900)	1585J-M type cable or 2711P-CBL-EX04 (4 m/14 ft) 9300-USBCBL-CP3 cable for USB-to-serial communication

Communication Cables: PanelView Plus 7 Terminals to ControlLogix Controllers

	ControlLogix®
PanelView Plus 7 Standard (400W, 600, 700, 900W, 1000, 1200W, 1500)	Communication Module: 1756-ENBT, 1756-ENXT Protocol: EtherNet/IP
PanelView Plus 7 Performance (700, 900W, 1000, 1200W, 1500, and 1900)	1585J-M type cable or 2711P-CBL-EX04 (4 m/14 ft) 9300-USBCBL-CP3 cable for USB-to-serial communication

PanelView Plus 6 Terminals

The following tables list runtime communication cables for PanelView Plus 6 (400, 600, 700, 1000, 1250, 1500) terminals. PanelView Plus 6 Compact terminals use the same cables as PanelView Plus 6 (400 and 600) terminals.

All PanelView Plus 6 terminals use a standard Ethernet 1585J-M type or 2711P-CBL-EX04 (4m/14 ft) cable for application transfers between a computer and the terminal.

Communication Cables: PanelView Plus 6 Terminals to PLC-5 Controllers

	PLC-5, PLC-5C, PLC-5E	PLC-5, PLC-5C, PLC-5E	PLC-5E	PLC-5C
	Port: CH0 - 25-pin RS-232	Port: CH1/CH2 DH+™	Port: CH2 Ethernet RJ45	Port: ControlNet Port
	Protocol: DF1	Protocol: DH+™	Protocol: EtherNet/IP	Protocol: ControlNet
PanelView Plus 6 Compact 400, 600, 1000	2744 11542 (5 1456) 2744	_		_
PanelView Plus 6 400, 600	2711-NC13 (5 m/16 ft) or 2711- NC14 (10 m/32 ft) cable	_	1585J-M type cable or 2711P-CBL-	_
PanelView Plus 6 700, 1000, 1250, 1500	(Requires DB9 to DB25 adapter)	Requires 2711P-RN6 or 2711P-RN6K module, with shielded twinaxial cable (1770-CD)	EX04 (4 m/14 ft)	Requires 2711P-RN15S or 2711P- RN15SK module, and 1786 ControlNet media

Communication Cables: PanelView Plus 6 Terminals to SLC Controllers

	SLC 5/01, 5/02, 5/03	SLC 5/03, 5/04, 5/05	SLC 5/04	SLC 5/05
	Port: CH1 - RJ45 Protocol: DH-485	Port: CH0 - 9-pin RS-232 Protocol: DF1 or DH-485 (point-to- point)	Port: CH1 Protocol: DH+	Port: CH1 – Ethernet – RJ45 Protocol: EtherNet/IP
PanelView Plus 6 Compact 400, 600, 1000	Requires 1761-NET-AIC module, and 2711-NC13 (5 m/16 ft) or 2711-	2711-NC13 (5 m/16 ft) 2711-NC14 (10 m/32 ft)	_	1585J-M type cable or 2711P-CBL- EX04 (4 m/14 ft)
PanelView Plus 6 400, 600	NC14 (10 m/32 ft) cable		_	
PanelView Plus 6 700, 1000, 1250, 1500	Requires 2711P-RN6 module, with 1761-CBL-ASO3 (3 m/10 ft) or 1761-CBL-ASO9 (9 m/30 ft) cable		Requires 2711P-RN6 or 2711P-RN6K module, with shielded twinaxial cable (1770-CD)	

Communication Cables: PanelView Plus 6 Terminals to MicroLogix Controllers

MicroLogix 1400, 1500LRP		MicroLogix 1000, 1100, 1200, 1400, 1500LSP	MicroLogix 1100, 1400
	Port: CH1/CH2 - 9-pin RS-232 Protocol: DF1 or DH-485 (point-to-point)	Port: CH0 – 8-pin Mini-DIN Protocol: DF1 or DH–485 (point-to-point)	Port: Ethernet – RJ45 Protocol: EtherNet/IP
PanelView Plus 6 Compact 400, 600, 1000			
PanelView Plus 6 400, 600	2711-NC13 (5 m/16 ft) or2711-NC14 (10 m/ 32 ft) cable (Requires DB9 to DB25 adapter)	2711-NC21 (5 m/16 ft) or 2711-NC22 (15 m/ 49 ft)	1585J-M type cable or 2711P-CBL-EX04 (4 m/ 14 ft)
PanelView Plus 6 700, 1000, 1250, 1500	, (,	,	,

Communication Cables: PanelView Plus 6 Terminals to CompactLogix Controllers

	CompactLogix	CompactLogix L35E, L23E, L32E, 1768- ENBT	CompactLogix L35CR, L32C, 1768-CNB, 1768-CNBR
	Port: CH0 - 9-pin RS-232 Protocol: DF1 or DH-485 (point-to-point)	Port: Ethernet - RJ45 Protocol: EtherNet/IP	Port: ControlNet Port Protocol: ControlNet
PanelView Plus 6 Compact 400, 600, 1000	2744 NG42 /F - /47 (V)		
PanelView Plus 6 400, 600	2711-NC13 (5 m/16 ft) 2711-NC14 (10 m/32 ft)	1585J-M type cable or 2711P-CBL-EX04 (4 m/ 14 ft)	1786 ControlNet media
PanelView Plus 6 700, 1000, 1250, 1500	2711 11011 (10111/3210)	,	

Communication Cables: PanelView Plus 6 Terminals to ControlLogix Controllers

	ControlLogix	ControlLogix	ControlLogix	ControlLogix
	Port: CH0 – 9-pin RS-232 Protocol: DF1 or DH-485 (point-to- point)	Communication Module: 1756- ENBT, 1756-EN2T Protocol: EtherNet/IP	Communication Module: 1756-CNB Protocol: ControlNet	Communication Module: 1756- DHRIO Protocol: DH+
PanelView Plus 6 Compact 400, 600, 1000				_
PanelView Plus 6 400, 600	2711-NC13 (5 m/16 ft) 2711-NC14 (10 m/32 ft)	1585J-M type cable or 2711P-CBL- EX04 (4 m/14 ft)	1786 ControlNet media	_
PanelView Plus 6 700, 1000, 1250, 1500	2711 11611 (10111) 321()	,,		Shielded twinaxial cable (1770-CD)

Communication Cables: PanelView Plus 6 Terminals to Interface Modules

Protocol	PanelView Plus 6 Comm Port	1747-AIC	1761-NET-AIC			1761-NET-ENI
	400, 600 700, 1000, 1250, 1500		Port 1 (9-pin)	Port 2 (8-pin Mini DIN)	Port 3 (DH-485)	Port 2 (8-pin Mini DIN)
DF1	RS-232 port All terminals	_	2711-NC13 (5 m/16 ft) 2711-NC14 (10 m/32 ft)	2711-NC21 (5 m/16 ft) 2711-NC22 (15 m/49 ft) Null modem required	_	1761-CBL-AP00 (5 m) 1761-CBL-PM02 (2 m) 2711-CBL-PM05 (5 m) 2711-CBL-PM10 (10 m)
DH-485	RS-232 port All terminals	_	2711-NC13 (5 m/16 ft) 2711-NC14 (10 m/32 ft)	2711-NC21 (5 m/16 ft) 2711-NC22 (15 m/49 ft) Null modem required		
	DH-485 port 7001500 terminals only Requires 2711P-RN6 or 2711P-RN6K	Direct connection to single AIC with Belden 9842 cable ⁽¹⁾	_	_	Direct connection to single AIC+ with Belden 9842 cable ⁽¹⁾	_

⁽¹⁾ Use the serial port on the PanelView Plus 6 terminal with an AIC+ module for a DH-485 network solution.

PanelView 800 and PanelView Component Terminals

This section lists the cables that can be used to connect PanelView 800 and PanelView Component terminals to various controllers.

Cables for PanelView 800 and PanelView Component Terminals

Cat. No.	Description	For Use With	
2711C-CBL-UU02	USB-A host to USB-B device cable, 2 m (6.5 ft)	C200, C300	
2711P-CBL-EX04	Ethernet crossover CAT5 cable, 4.3 m (14 ft)	PanelView 800: 4-in, 7-in., and 10-in.	
1747-CP3	Serial 9-pin D-shell to 9-pin D-shell null modem cable, 3 m (10 ft)	C200, C300 PanelView 800: 4-in, 7-in., and 10-in.	
1761-CBL-PM02	Serial 9-pin D-shell to 8-pin mini DIN cable, 2 m (6.5 ft)		
2711C-CBL-AB03	RS-485 5-pin to RJ45 cable		
1763-NC01 series A	8-pin Mini DIN to 6-pin RS-485 terminal block	PanelView 800: 4-in, 7-in., and 10-in.	

$Communication \ Cables: Panel View\ 800\ and\ Panel View\ Component\ Terminals\ to\ MicroLogix\ Controllers \ {}^{(1)}$

Protocol	Port	MicroLogix (8-pin Mini DIN) 1000, 1100, 1400, 1200LSP, 1500LSP (CH0)	MicroLogix (9-pin D-shell) 1500LRP (CH1)	MicroLogix 1100/1400 RS-485 (1763-NC01)	MicroLogix 1100, 1400 Ethernet
DF1				_	
DH-485	RS-232	1761-CBL-PM002	1747-CP3	Use AIC+ module (1761-NET-AIC) connect to port 3	
	RS-485 ⁽²⁾	_	_	Belden 3106A or #9842 or equivalent	_
Modbus	RS-232	1761-CBL-PM002	1747-CP3	Use AIC+ module (1761-NET-AIC) connect to port 3	
Ethernet (MicroLogix/ENI)2	Ethernet	_	_	_	CAT5 Etherne

⁽¹⁾ The communication cables that are listed in this table are also used to connect PanelView 800 terminals to MicroLogix controllers.

Communication Cables: PanelView 800 Terminals to Micro800 Controllers

Protocol	PanelView 800 Port	Micro820	Micro830	Micro850	Micro800 Plug-in Module (2080-SERIALISOL)
Modbus (RTU) (HD)	RS-232		1761-CBL-PM02	1761-CBL-PM02	(2)
	RS-485 ⁽¹⁾	(2)	(2)	(2)	
Modbus unsolicited (HD)	RS-232		1761-CBL-PM02	1761-CBL-PM02	
	RS-485 ⁽¹⁾		(2)	(2)	
Ethernet (AB CIP)	Ethernet	2711P-CBL-EX04 (CAT5	N/A ⁽³⁾	2711P-CBL-EX04 (CAT5	N/A ⁽³⁾
Modbus TCP		Ethernet)		Ethernet)	
Serial (AB CIP)	RS-232	(2)	1761-CBL-PM02	1761-CBL-PM02	(2)

 $^{(1) \}quad \text{RS-485 is isolated and is recommended for connecting to only one device with an isolated port.}$

Communication Cables: PanelView 800 Terminals to CompactLogix 5370 Controllers

Protocol (CIP)	PanelView 800 Port	CompactLogix 5370 L1
Ethernet	2711P-CBL-EX04	2711P-CBL-EX04
(CompactLogix)	(CAT5 Ethernet)	(CAT5 Ethernet)

⁽²⁾ RS-485 is isolated and is recommended for connecting to only one device with an isolated port.

⁽²⁾ This controller includes a terminal block and requires wiring.

⁽³⁾ This connectivity is not available for this controller.

Dana	11/1014/	Inrm	ınal	Access	Ariac
ганс		161111	IIIIai	UCCE33	ones

Notes:

VersaView 5000 Computers



The Allen-Bradley® VersaView® 5000 portfolio is a complete line of open architecture industrial PCs, thin clients, and monitors. Offerings include integrated modern edge-to-edge all-glass displays and compact non-display models. The VersaView 5000 platform can be used for both standalone machine level and distributed HMI applications. The open architecture supports modern operating systems and various software applications, but the ideal deployment is to use FactoryTalk® View SE software for distributed applications. The line is completely fanless and maintenance free to reduce costly machine downtime.

VersaView 5200 Compact Non-display Thin Manager Thin Clients

The VersaView 5200 compact non-display computers offer a small footprint, dual video output, and a light-weight, fanless design. In addition, they provide multiple mounting options, including DIN Rail.

Terminal Features

Features	Description
Processor	Intel single core Atom E3815; 1.46Ghz
RAM	1 GB
Storage	None
Optical Storage	None
Expansion Slots	None
I/O Ports	1 GB None None None 1x DisplayPort 1x VGA 2x USB 2.0 1x USB 3.0 1x RS-232 2x 1Gb Ethernet
	1x VGA
	2x USB 2.0
	1x USB 3.0
	1x RS-232
	2x 1Gb Ethernet
Power	24V DC
Operating System	ThinManager Ready

Terminal Selection

Cat. No.	Display Size	Aspect Ratio	Bezel Type	Storage	Windows Operating System	Power
6200T-NA				None	ThinManager Ready	1224V DC
6200T-BA ⁽¹⁾	_		_	None	Tillilivialiaget heady	12241 DC

⁽¹⁾ This model provides single video output.

For complete technical specifications, certifications, and environmental specifications on the VersaView computers, see the Industrial Computers and Monitors Specifications Technical Data, publication <u>IC-TD001</u>.

VersaView 5200 Integrated Display Thin Manager Thin Clients

The VersaView 5200 integrated-display computers provide an edgeless, all-glass, ten-point, multi-touch screen. This design keeps the computers cleaner and helps them respond better to users. Additional features include:

- Dual external-display support
- Available in 12 in., 15 in., 19 in., 22 in. sizes, all in wide-screen orientation
- Full, high-definition resolution available at 1920 x 1080
- Plant PAx and FactoryTalk View SE templates perfectly fit the 1080p screen, allowing identical screens to be shared between the control room and the machine

Terminal Features

Features	Description
Processor	Intel single core Atom E3815; 1.46Ghz
RAM	2 GB
Storage	None
Optical Storage	None
Expansion Slots	None
I/O Ports	1x DisplayPort 2x USB 2.0 1x USB 3.0 1x RS-232 2x 1Gb Ethernet
Power	24V DC
Operating System	ThinManager Ready

Terminal Selection

Cat. No.	Display Size	Aspect Ratio	Bezel Type	Storage	Windows Operating System	Power
6200T-12WA	12.1 in.		Glass front			
6200T-15WA	15.6 in.	16:9 Widescreen	and	None	ThinManager Ready	24V DC
6200T-19WA	18.5 in.	10.5 WIGESCIECTI	aluminum ring	None	Tillilivialiagel Neauy	247 DC
6200T-22WA	21.5 in.		illig			

For complete technical specifications, certifications, and environmental specifications on the VersaView computers, see the Industrial Computers and Monitors Specifications Technical Data, publication <u>IC-TD001</u>.

VersaView 5400 Compact Non-display Computers

The VersaView 5400 compact non-display computers offer a small footprint, dual video output, and a light-weight, fanless design. With the same performance as the integrated display computers and the flexibility to load a variety of software applications, the non-display computers are well-suited for many applications. In addition, they provide multiple mounting options, including DIN Rail.

Terminal Features

Features	Description
Processor	Intel quad core Atom E3845; 1.91Ghz
RAM	4 GB
Storage	128GB MLC SSD
Optical Storage	None
Expansion Slots	None
I/O Ports	1x DisplayPort
	1x VGA
	2x USB 2.0
	1x USB 3.0
	1x RS-232
	2x 1Gb Ethernet
Power	24V DC
	Windows 7 SP1 (64bit)
Operating System	Windows Embedded Standard 7 (64bit)
	Windows 10 IoT Enterprise (64bit)

Terminal Selection

Cat. No.	Display Size	Aspect Ratio	Bezel Type	Storage	Windows Operating System	Power
6200P-NS3A1					Windows 7 SP1 (64-bit)	
6200P-NS3B1	_	_	_	128 GB MLC SSD	Windows Embedded Standard 7 (64-bit)	1224V DC
6200P-NS3C1					Windows 10 IoT Enterprise (64-bit)	

For complete technical specifications, certifications, and environmental specifications on the VersaView computers, see the Industrial Computers and Monitors Specifications Technical Data, publication <u>IC-TD001</u>.

VersaView 5400 Integrated Display Computers

The VersaView 5400 integrated-display computers provide an edgeless, all-glass, ten-point, multi-touch screen. This design keeps the computers cleaner and helps them respond better to users. Additional features include:

- Boots quickly into your application
- 128 GB SSD offers plenty of capacity for applications
- Windows 7/WES 7/Windows 10 IoT Enterprise 32 bit and 64 bit operating systems

Terminal Features

Features	Description
Processor	Intel quad core Atom E3845; 1.91Ghz
RAM	4 GB
Storage	128GB MLC SSD
Optical Storage	None
Expansion Slots	None
I/O Ports	1x DisplayPort
	2x USB 2.0
	1x USB 3.0
	1x RS-232
	2x 1Gb Ethernet
Power	24V DC
	Windows 7 Pro SP1 (64 bit)
Operating System	Windows Embedded Standard 7 (64 bit)
	Windows 10 IoT Enterprise (64 bit)

Terminal Selection — Integrated-display Computers

Cat. No.	Display Size	Aspect Ratio	Bezel Type	Storage	Windows Operating System	Power
6200P-12WS3A1					Windows 7 SP1 (64-bit)	
6200P-12WS3B1	12.1 in.				Windows Embedded Standard 7 (64-bit)	1
6200P-12WS3C1					Windows 10 IoT Enterprise (64-bit)	1
6200P-15WS3A1					Windows 7 SP1 (64-bit)	
6200P-15WS3B1	15.6 in.				Windows Embedded Standard 7 (64-bit)	
6200P-15WS3C1		16:9 Widescreen	Glass front and 128 GB MI C SSD	Windows 10 IoT Enterprise (64-bit)	24V DC	
6200P-19WS3A1		— 10.9 Widescreen	aluminum ring	120 GD WILC SSV	Windows 7 SP1 (64-bit)	247 DC
6200P-19WS3B1	18.5 in.				Windows Embedded Standard 7 (64-bit)	1
6200P-19WS3C1					Windows 10 IoT Enterprise (64-bit)	1
6200P-22WS3A1					Windows 7 SP1 (64-bit)	1
6200P-22WS3B1	21.5 in.				Windows Embedded Standard 7 (64-bit)	1
6200P-22WS3C1					Windows 10 IoT Enterprise (64-bit)	1

For complete technical specifications, certifications, and environmental specifications on the VersaView computers, see the Industrial Computers and Monitors Specifications Technical Data, publication <u>IC-TD001</u>.

6181P Integrated Display Computers



When you require a view into your operations, Rockwell Automation® integrated display computers serve as the foundation for visualization control of processes and machinery by using information displays to repair, maintain, or start a process. Industrially rated components are selected to ensure continuous operation in the most demanding environments. Fanless designs are available for mission-critical applications. Integrated display computers provide seamless integration with the full suite of Rockwell Software® solutions, including the Integrated Architecture® platform and FactoryTalk® View software.

Performance Models (Series F)

Performance models are equipped with features designed to meet the most demanding integrated display computer needs:

- MLC or SLC solid-state drives with both AC and DC power input options
- 12-, 15-, 17-, or 19-inch display options
- Stainless steel NEMA 4X options
- Non-display options are available
- Lockable front-accessible USB 3.0 port
- Core i3 processor and expandable memory up to 16 GB
- Expansion options through a PCle slot and an accessory kit for adding PCl or additional PCle
- CompactFlash Type II slot with cover
- Rated to 55 °C (131 °F) for 12-, 15-, and 17-inch displays, and 50 °C (122 °F) for 19-inch displays
- Flush panel design minimizes debris buildup
- Single-touch resistive touch screens
- Front user interface button

Advanced Models (Series F)

Advanced models offer many of the same features as the Performance models, but the Advanced models include greater computing capacity:

- MLC or SLC solid-state drives with both AC and DC power input options
- 15-, 17-, or 19-inch display options, including 15-inch and 19-inch wide screen versions
- Core i7 processor and expandable memory up to 16 GB
- CompactFlash Type II slot with cover
- Expansion options through a PCIe slot and an accessory kit for adding PCI or additional PCIe
- Rated to 0...50 °C (32...122 °F) for 15-inch and 19-inch widescreen models and 19-inch non-widescreen models
- Rated 0...55 °C (32...131 °F) for 15-inch and 17-inch non-widescreen models
- Multi-touch capacitive touch screens
- Front user interface button
- RAID server model available

Terminal Features

Features	Desc	Description					
reatures	Performance	Advanced					
Processor	Intel i3-4102E; two cores; 1.6 GHz	Intel i7-4700EQ; four cores; 2.4 GHz					
RAM	4 GB (2x 2 GB) ⁽¹⁾	8 GB (2 x 4 GB) ⁽¹⁾					
Storage	Solid State – 1x 32 GB SLC, 2.5 in. SATA SSD Solid State – 1x 256 GB MLC, 2.5 in. SATA SSD	Solid State – 1x 32 GB SLC, 2.5 in. SATA SSD Solid State – 1x 256 GB MLC, 2.5 in. SATA SSD RAID – 2x 256 GB, 2.5 in. SATA SSD					
Optical Storage	None supplied, but can be added via the 6189V-ODD kit	ed via the 6189V-ODD kit					
Expansion Slots	1 PCI Express x8 (upgradable to 1 PCI, 2PCI, 2 PCIe x4, or 1 PCIe x4+ 1 PCI with Separate PCI riser kits)	1 PCI Express x8 (upgradable to 1 PCI, 2PCI, 2 PCIe x4, or 1 PCIe x4+ 1 PCI with Separate PCI riser kits)					
Power	AC	or DC					
Operating System	Windows 7 SP1 (64-bit) or Windows 7 SP1 (64-bit)	dows 10 IoT Enterprise LTSB (64-bit)					
Operating System	Windows Embedded Standard 7	Windows Server 2008 R2 SP1					

⁽¹⁾ Can be upgraded to 16 GB RAM.

For complete technical specifications, certifications, and environmental specifications on the industrial computers and monitors, refer to the Industrial Computers and Monitors Specifications Technical Data, publication <u>IC-TD001</u>.

Terminal Selection — 6181P Integrated Display Computers - Performance Models (Series F)

Model	Cat. No.	Display Size	Aspect Ratio	Bezel Type	Storage	Windows Operating System	Power
	6181P-00N2MW71AC				Windows 7 SP1 (64-bit)	AC	
	6181P-00N2MW71DC	-			256 GB MLC SSD	WIIIuuws / SPT (04-DIL)	DC
	6181P-00N2MWX1AC				230 GD MILC 33D	Windows 10 loT Enterprise LTCD (CA hit)	AC
	6181P-00N2MWX1DC		Windows 10 IoT Enterprise LTSB (64-bit)	DC			
Non diaglass	6181P-00N2SW71AC	_		- 22 CB CI C CCD		Windows 7 SP1 (64-bit)	AC
Non-display	6181P-00N2SW71DC				32 GB SLC SSD		DC
	6181P-00N2SE71AC			32 db 3LC 33b	Windows Embedded Standard 7	AC	
	6181P-00N2SE71DC					Williams Ellipeanen Stallagia /	DC
	6181P-00N3MWX1AC				256 GB MLC SSD	Windows 10 IoT Enterprise LTSB (64-bit)	AC
	6181P-00N3MWX1DC	-					DC

Terminal Selection — 6181P Integrated Display Computers - Performance Models (Series F)

Model	Cat. No.	Display Size	Aspect Ratio	Bezel Type	Storage	Windows Operating System	Power
	6181P-12A2MW71AC					Windows 7 SP1 (64-bit)	AC
	6181P-12A2MW71DC				256 GB MLC SSD	Williaows / SPT (04-DIL)	DC
	6181P-12A2MWX1AC				230 AD MILC 330	Windows 10 IoT Enterprise LTSB (64-bit)	AC
12-inch	6181P-12A2MWX1DC	12.1 in.				Willidows to for Effetplise LISB (04-bit)	DC
12-inch	6181P-12A2SW71AC	12.1111.				Windows 7 SP1 (64-bit)	AC
	6181P-12A2SW71DC			Aluminum	32 GB SLC SSD	Willidows 7 St 1 (04-bit)	DC
	6181P-12A2SE71AC			Alullillulli	32 GD 3LC 33D	Windows Embedded Standard 7	AC
	6181P-12A2SE71DC					Windows Embedded Standard /	DC
	6181P-15A2MW71AC					Windows 7 SP1 (64-bit)	AC
	6181P-15A2MW71DC					VVIIIdows 7 St 1 (OT-bit)	DC
	6181P-15A2MWX1AC		4:3		- 256 GB MLC SSD	Windows 10 IoT Enterprise LTSB (64-bit)	AC
	6181P-15A2MWX1DC						DC
	6181P-15C2MW71AC			Stainless Steel		Windows 7 SP1 (64-bit)	AC
	6181P-15C2MW71DC						DC
	6181P-15C2MWX1AC					Windows 10 IoT Enterprise LTSB (64-bit)	AC
	6181P-15C2MWX1DC	-					DC
15-inch	6181P-15A2SW71AC	15 in.				Windows 7 SP1 (64-bit)	AC
13-11101	6181P-15A2SW71DC	- 15111.			32 GB SLC SSD		DC
	6181P-15A2SE71AC				32 db 3LC 33b	Windows Embedded Standard 7	AC
	6181P-15A2SE71DC			Aluminum		Willdows Embedded Stalldaid /	DC
	6181P-15A3MWX1AC			Alullillulli			AC
	6181P-15A3MWX1DC				256 GB MLC SSD	Windows 10 IoT Enterprise LTSB (64-bit)	DC
	6181P-15B3MWX1AC				730 AD MILC 33D	יייוועטיייז וט וטו בוונכוףווזכ בוסט (04-טונ)	AC
	6181P-15B3MWX1DC						DC
	6181P-15C2SW71AC			Stainless Steel	32 GB SLC SSD	Windows 7 SP1 (64-bit)	AC
15-inch	6181P-15C2SW71DC				27 AD 2FC 23D	WIIIUUWS / JI I (UT-DIL)	DC

Terminal Selection — 6181P Integrated Display Computers - Performance Models (Series F)

Model	Cat. No.	Display Size	Aspect Ratio	Bezel Type	Storage	Windows Operating System	Power
	6181P-17A2MW71AC					Windows 7 SP1 (64-bit)	AC
	6181P-17A2MW71DC			Aluminum		vviiluovvs / Ji i (U4-Dit/)	DC
	6181P-17A2MWX1AC			Alullillulli		Windows 10 IoT Enterprise LTSB (64-bit)	AC
	6181P-17A2MWX1DC				256 GB MLC SSD	Willidows to for Efficienciae Elod (04-bit)	DC
	6181P-17C2MW71AC				730 AB IMITC 33N	Windows 7 SP1 (64-bit)	AC
	6181P-17C2MW71DC			Stainless Steel		Willidows 7 St 1 (04-bit)	DC
	6181P-17C2MWX1AC			Stailliess Steel		Windows 10 IoT Enterprise LTSB (64-bit)	AC
17-inch	6181P-17C2MWX1DC	17 in.				Williaows to for Efficienciae E130 (04-bit)	DC
17-IIICII	6181P-17A2SW71AC	17 111.				Windows 7 CD1 (64 hit)	AC
	6181P-17A2SW71DC				32 GB SLC SSD	Windows 7 SP1 (64-bit)	DC
	6181P-17A2SE71AC		5:4	Aluminum	32 dD 3LC 33D	Windows Embedded Standard 7	AC
	6181P-17A2SE71DC			Alullillulli		Williaows Ellibeadea Stalladia /	DC
	6181P-17A3MWX1AC				256 GB MLC SSD	Windows 10 IoT Enterprise LTSB (64-bit)	AC
	6181P-17A3MWX1DC				230 AD INITE 330		DC
	6181P-17C2SW71AC			Stainless Steel	32 GB SLC SSD		AC
	6181P-17C2SW71DC					Windows 7 SP1 (64-bit)	DC
	6181P-19A2MW71AC			Aluminum	- 256 GB MLC SSD	**************************************	AC
	6181P-19A2MW71DC						DC
	6181P-19A2MWX1AC					Windows 10 IoT Enterprise LTSB (64-bit)	AC
	6181P-19A2MWX1DC						DC
	6181P-19C2MW71AC			Stainless Steel		Windows 7 SP1 (64-bit)	AC
	6181P-19C2MW71DC						DC
	6181P-19C2MWX1AC					Windows 10 IoT Enterprise LTSB (64-bit)	AC
	6181P-19C2MWX1DC						DC
10 : J	6181P-19A2SW71AC	10 :			00 60 616 660	Windows 7 SP1 (64-bit)	AC
19-inch	6181P-19A2SW71DC	19 in.					DC
	6181P-19A2SE71AC				32 GB SLC SSD	Mindows Fook added Caradoud 7	AC
	6181P-19A2SE71DC			A1 .		Windows Embedded Standard 7	DC
	6181P-19A3MWX1AC			Aluminum			AC
	6181P-19A3MWX1DC				JEC CD MIC CCD		DC
	6181P-19B3MWX1AC				256 GB MLC SSD	Windows 10 IoT Enterprise LTSB (64-bit)	AC
	6181P-19B3MWX1DC						DC
	6181P-19C2SW71AC			6 1 . 6 1	32 GB SLC SSD	Wr. 1 7 CD4 (CA 1 tr)	AC
	6181P-19C2SW71DC	1		Stainless Steel		Windows 7 SP1 (64-bit)	DC

Terminal Selection — 6181P Integrated Display Computers - Advanced Models (Series F)

odel	Cat. No.	Display Size	Aspect Ratio	Bezel Type	Storage	Windows Operating System	Power
	6181P-00N3MW71AC				256 GB MLC SSD	Windows 7 SP1 (64-bit)	AC
	6181P-00N3MW71DC					VVIIIdows 7 St 1 (OT-bit)	DC
	6181P-00N3MWX1AC				230 GD MILC 33D	Windows 10 IoT Enterprise LTSB (64-bit)	AC
Non-display	6181P-00N3MWX1DC					Willidows to for Effective Libb (04-bit)	DC
Non-uispiay	6181P-00N3SW71AC				32 GB SLC SSD	Windows 7 SP1 (64-bit)	AC
	6181P-00N3SW71DC				22 (ID 3EC 33D	VVIIIdows / 31 1 (O4-Dit)	DC
	6181P-00N3MS81AC				RAID ⁽¹⁾	Windows Server 2008 R2 SP1	AC
	6181P-00N3MS81DC				KAID	Williaows Server 2006 R2 SFT	DC
	6181P-15A3MW71AC					Windows 7 CD1 /64 hit)	AC
	6181P-15A3MW71DC				3ECCD MICCED	Windows 7 SP1 (64-bit)	DC
	6181P-15A3MWX1AC	15:-	4.3		256 GB MLC SSD	Windows 10 Lat Factors in LTCD (CA his)	AC
	6181P-15A3MWX1DC	15 in.	4:3			Windows 10 IoT Enterprise LTSB (64-bit)	DC
	6181P-15A3SW71AC				22 CD CLC CCD		AC
45	6181P-15A3SW71DC				32 GB SLC SSD	W: 1 7 CD4 (C4 1::)	DC
15-inch	6181P-15B3MW71AC	15.6 in	16:9	1	256 GB MLC SSD	- Windows 7 SP1 (64-bit)	AC
	6181P-15B3MW71DC			Aluminum			DC
	6181P-15B3MWX1AC					Wh. 401.75 1750./4111	AC
	6181P-15B3MWX1DC					Windows 10 IoT Enterprise LTSB (64-bit)	DC
	6181P-15B3SW71AC				32 GB SLC SSD	W: 1 7 CD4 (CA 1:x)	AC
	6181P-15B3SW71DC					Windows 7 SP1 (64-bit)	DC
	6181P-17A3MWX1AC	- 17 in.	4.3		256 GB MLC SSD	Windows 10 IoT Enterprise LTSB (64-bit)	AC
	6181P-17A3MWX1DC						DC
	6181P-17A3MW71AC		5:4			Windows 7 SP1 (64-bit)	AC
17-inch	6181P-17A3MW71DC						DC
	6181P-17A3SW71AC				32 GB SLC SSD		AC
	6181P-17A3SW71DC						DC
	6181P-19A3MW71AC						AC
	6181P-19A3MW71DC						DC
	6181P-19A3MWX1AC	†			256 GB MLC SSD	Windows 10 IoT Enterprise LTSB (64-bit)	AC
	6181P-19A3MWX1DC	19 in.	4.3				DC
	6181P-19A3SW71AC			1	22.60.616.66		AC
40.1	6181P-19A3SW71DC		5:4		32 GB SLC SSD	Mr. 1 - 700 (61 11)	DC
19-inch	6181P-19B3MW71AC			1		Windows 7 SP1 (64-bit)	AC
	6181P-19B3MW71DC				054 60 : 11 5 5 1		DC
	6181P-19B3MWX1AC	1	,		256 GB MLC SSD		AC
	6181P-19B3MWX1DC	18.5 in.	16:9			Windows 10 IoT Enterprise LTSB (64-bit)	DC
	6181P-19B3SW71AC						AC
	6181P-19B3SW71DC				32 GB SLC SSD	Windows 7 SP1 (64-bit)	DC

⁽¹⁾ RAID = Redundant Array of Independent Disks

6181P	Integrated	Display	y Computers
-------	------------	---------	-------------

Notes:

Hazardous Location Computers



This extreme environment computer combines safety with extended operating temperature ratings. Industries from oil and gas to chemicals and mining must regularly work with potentially explosive materials, in locations where hardware often takes a beating. These computers are designed to endure the harsh extremes of heat and cold.

With Class 1 Division 2, ATEX, and IECEx hazardous location certification, the extreme environment computer can be safely used globally in areas where explosive materials may be present. The display version of this computer is panel

mounted while the non-display version mounts within an enclosure or cabinet. Both can withstand temperatures between -20...70 °C (-4...158 °F) inside a cabinet or enclosure. The surface temperature of the front of the display computer can withstand ambient temperatures in the range -20...55 °C (-4...131 °F).

Terminal Features

Features	Description						
	Series F/G	Series H					
Processor	Core Duo U2500, 1.2GHz	i3-5010u 2.1 GHz					
RAM	2 GB (4 GB max)	8 GB (16 GB max)					
Optical Storage	16 GB SSD	128 GB SSD					
Display	12-in. touch screen, 800 x 600, resistive anti-glare, sunlight readable (non-display option available)	12-in. touch screen, 1024 x 768, resistive anti-glare, sunlight readable (non-display option available)					
Expansion Slots	1 half-length PCI	PCI-Express (1 slot)					
1/0	4 USB 2.0, 2x RS-232, 2x Gigabit Ethernet, CompactFlash, DVI (single video output)	4 USB 3.0, 2x RS-232, 2x Gigabit Ethernet, CompactFlash, DVI & DisplayPort (dual video output)					
Power	DC	DC					
Operating System	Windows 7 Professional (32-bit), Service Pack 1	Windows 7 Professional (64-bit) or Windows 10 IoT Enterprise LTSB (64-bit)					

Terminal Selection

Model	Cat. No.	Display Size	Storage Drive	Operating System	Power	Mounting
1200XT Series F/G	6181X-12TPW7DC	12.1-in. TFT display	16 GB SSD ⁽¹⁾	Windows 7 Professional (32-bit),	DC	Panel
	6181X-NPW7DC	Non-display	10 00 3307.	Service Pack 1		Wall
1200XT Series H	6181X-12A2SW71DC	12.1-in. TFT display		Windows 7 Professional (64-bit)		Panel
	6181X-00N2SW71DC	Non-display	128 GB SSD ⁽¹⁾	Williauws / Fluiessional (04-bit)		Wall
	6181X-12A2SWX1DC	12.1-in. TFT display	120 00 330	Windows 10 IoT Enterprise LTSB		Panel
	6181X-00N2SWX1DC	Non-display		(64-bit)		Wall

⁽¹⁾ CompactFlash Type 2 slot available.

Hazardous	Location	Computers
-----------	----------	-----------

Notes:

Non-display Computers



6177R non-display computers take advantage of the Intel second-generation core processors to provide powerful, highly-reliable platforms suited for industrial environments. These computers are available in rugged machine-mount (750R) and rack-mount (1450R) form factors and offer powerful remote management, onboard backup/restore, and integrated diagnostic capabilities. Numerous expansion slots extend the versatility of these computers.

Terminal Features

Features	De	escription				
reatures	750R Model	1450R Model				
Processor	Intel Core	Intel Core i3-2120, 3.3 GHz				
		0r				
	Intel Core	e i5-2400, 3.1 GHz				
RAM	4 GB	(32 GB max)				
		Or				
	8 GB	(32 GB max)				
Optical Storage		DVD-RW				
Expansion Slots	1 PCI 1 PCI Express x16 1 PCI Express x4 1 PCI Express x1	4 PCI 1 PCI Express x16 1 PCI Express x4 1 PCI Express x 1				
Power		AC				
Operating System	Windows 10 lo ¹ Windows 7 Pr Windows Serv Windows 8.1	erating System Enterprise LTSB (64-bit) rofessional (64 bit) SP1 er 2008 R2 (64 bit) SP1 I Industry Pro (64 bit) 2012 Standard R2 (64 bit)				

For complete technical specifications, certifications, and environmental specifications on the industrial computers and monitors, refer to the Industrial Computers and Monitors Specifications Technical Data, publication IC-TD001.

Terminal Selection — 750R Machine-mount Non-display Computers

Model	Cat. No.	Package Features	Windows Operating System	Processor	RAM	Hard Disk Drive
	6177R-MMPWX		Windows 10 IoT Enterprise LTSB (64-bit)		4 GB 32 GB max	
	6177R-MMPXP	Performance	Windows XP Professional SP (32 bit)	Intel Core i3-2120		
	6177R-MMPW7	renormance	Windows 7 Professional (64 bit) SP1	3.3 GHz		1TB
	6177R-MMPN0		No Operating System			
750R	6177R-MMAW7	Advanced	Windows 7 Professional (64 bit) SP1			
/5UK	6177R-MMSS8	Server	Windows Server 2008 R2 (64 bit) SP1	Intel Core i5-2400 3.1 GHz	8 GB 32 GB max	1 TB ⁽¹⁾
	6177R-MMSN0	Server	No Operating System			
	6177R-MMAWX	A.I I.	Windows 10 IoT Enterprise LTSB (64-bit)			1 TD
	6177R-MMAW8	Advanced	Windows 8.1 Industry Pro (64 bit)			1TB
	6177R-MMS12	Server	Windows Server 2012 Standard R2 (64 bit)			1 TB ⁽¹⁾

⁽¹⁾ Enabled for RAID 1 operation.

Terminal Selection — 1450R Rack-mount Non-display Computers

Model	Cat. No.	Mounting	Package Features	Windows Operating System	Processor	RAM	Hard Disk Drive
	6177R-RMPWX	4U Rack		Windows 10 IoT Enterprise LTSB (64-bit)	1.16 12.2420	4 GB	
1450R	6177R-RMPW7		Performance	Windows 7 Professional (64 bit) SP1	Intel Core i3-2120 3.3 GHz	32 GB max	1 TB
	6177R-RMPN0			No Operating System	3.5 driz		TID
	6177R-RMAW7		Advanced	Windows 7 Professional (64 bit) SP1	Intel Core i5-2400 3.1 GHz	8 GB 32 GB max	
	6177R-RMSS8		Server	Windows Server 2008 R2 (64 bit)SP1			1 TB ⁽¹⁾
	6177R-RMSN0			No Operating System			I ID.
	6177R-RMAW8		Advanced	Windows 8.1 Industry Pro (64 bit)			1TB
	6177R-RMAWX			Windows 10 IoT Enterprise LTSB (64-bit)			
	6177R-RMS12		Server	Windows Server 2012 Standard R2 (64 bit)			1 TB ⁽¹⁾

⁽¹⁾ Enabled for RAID 1 operation.

VersaView 5100 Monitors



The VersaView® 5100 industrial monitors provide edgeless, all-glass, tenpoint, multi-touch screens. This design keeps the computers cleaner and helps them respond better to users.

Additional features include:

- •Native support for DisplayPort, DVI, and VGA video connections
- •Widescreen 16:9 displays for modern application content
- •Pre-calibrated, ten-point multi-touch screend that never require recalibration
- •Tempered-glass and stainless-steel construction suitable for NEMA 4X and IP66 applications

Terminal Selection

Cat. No.	Display Size	Resolution	Bezel Type	Mounting	Projected Capacitive Touchscreen
6200M-12WBN	12.1 in.	1280 x 800			
6200M-15WBN	15.6 in.	1366 x 768	Tempered glass with stainless	Panel (IP66/ NEMA 4X)	Yes
6200M-19WBN	18.5 in.	1300 X 700	steel ring	VESA (IP20)	Ten-point multi-touch
6200M-22WBN	21.5 in.	1920 x 1080	=		

For complete technical specifications, certifications, and environmental specifications on the industrial computers, see the Industrial Computers and Monitors Specifications Technical Data, publication <u>IC-TD001</u>.

١	/ersa\	/iew	51	l nn	М	onitors
v	CISAV			UU.	IVI	OHILOIS

Notes:

Industrial Monitors

Industrial monitors deliver the latest in LCD technology for rugged industrial environments. Combine these monitors with any of the Rockwell Automation® non-display computers to create a powerful visualization, maintenance, control, or information computing solution:

- The performance monitors are ideal for special purpose environments such as UL Class I Division II, and food and beverage areas, providing excellent protection against heat, shock, and vibration. Combine with the 6181X hazardous location computer for a complete system solution.
- The standard monitors are suited for control-room and non-hazardous location use.
- Cables and power supplies are included with these monitors.

For complete technical specifications, certifications, and environmental specifications on the industrial computers and monitors, refer to the Industrial Computers and Monitors Specifications Technical Data, publication IC-TD001.





Terminal Selection — 6176M Standard Monitors

Model	Cat. No.	Display Size	Mounting	Resistive Touch Screen	Bezel
	6176M-15PN		Panel		Aluminum
1550M	6176M-15PT	15-in.	rallel	Х	Alullillulli
1330M	6176M-15VN	TFT LCD display	VESA		Plastic
	6176M-15VT		VESA	Х	ridSUC
1750M	6176M-17PN	17-in. TFT LCD display	Panel		Aluminum
	6176M-17PT			Х	
1730W	6176M-17VN		VESA		Plastic
	6176M-17VT			Х	
1950M	6176M-19PN		Panel		Aluminum
	6176M-19PT	19-in.	rallel	Х	
1930101	6176M-19VN	TFT LCD display	VESA		Plastic
	6176M-19VT			Х	ridStic

Terminal Selection — 6186M Performance Monitors

Model	Cat. No.	Display Size	Mounting	Resistive Touch Screen	Bezel
1200M	6186M-12PN	12.1-in.			
1200W	6186M-12PT	TFT LCD display		Х	Aluminum
	6186M-15PN				Alullillulli
1500M	6186M-15PT	15-in.		Х	
IOUUN	6186M-15PNSS	TFT LCD display			Stainless Steel
	6186M-15PTSS		Panel	Х	Stallifess Steel
	6186M-17PN				Aluminum
1700M	6186M-17PT	17-in.		Х	
1700M	6186M-17PNSS	TFT LCD display			Stainless Steel
	6186M-17PTSS			Х	- Stainless Steel
	6186M-19PN		1		Aluminum
1900M	6186M-19PT	19-in.		Х	Aluillinum
	6186M-19PNSS	TFT LCD display			Stainless Steel
	6186M-19PTSS			Х	- Stallilezz Steel

For information about accessories that are available for these terminals, see page <u>81</u>.

VersaView 5000 Computers and VersaView 5100 Monitors

The following tables list accessories for the VersaView® 5000 computers and the VersaView 5100 monitors.

Power Supply

Cat. No.	Description	For Use With
6200V-MPS4	90W External AC or DC Power Supply	VersaView 5100 Monitors VersaView 5200 Compact Non-display Computers VersaView 5200 Integrated-display Compouters VersaView 5400 Compact Non-display Computers VersaView 5400 Integrated-display Computers

Mounting Hardware

Cat. No.	Description	For Use With
6200V-MCLPS4	Replacement Mounting Clips, 14	VersaView 5100 Monitors VersaView 5200 Integrated-display Computers VersaView 5400 Integrated-display Computers
6200V-BXDIN	DIN Rail Mounting Bracket Kit	
6200V-BXWALL	Wall Mounting Bracket Kit	V 15 5222 C V 15 1 C
6200V-BXMACH	Machine Mounting Bracket Kit	VersaView 5200 Compact Non-display Computers VersaView 5400 Compact Non-display Computers
6200V-BXLGCY	6155R Legacy Mounting Bracket Kit	. esseries size compaction display compacts
6200V-BXVESA	VESA Mounting Bracket Kit	

Cables

Cat. No.	Description	For Use With
6200V-DPCBL2M	DisplayPort Cable, 2 m (6.5 ft)	VersaView 5100 Monitors
6200V-DVICBL2M	DVI Cable, 2 m (6.5 ft)	VersaView 5200 Compact Non-display Computers VersaView 5200 Integrated-display Compouters
6200V-VGACBL2M	VGA Cable, 2 m (6.5 ft)	Versa View 5200 Integrated - display Computers Versa View 5400 Compact Non-display Computers
6200V-USBCBL2M	USB Cable, 2 m (6.5 ft)	VersaView 5400 Integrated-display Computers

Adapters

Cat. No.	Description	For Use With
6189V-DVIVGA	DVI-I to VGA Adapter	VersaView 5100 Monitors
6200V-DPVGA2	DisplayPort to VGA Adapter	VersaView 5200 Compact Non-display Computers
6200V-DPDVI2	DisplayPort to DVI Adapter	VersaView 5200 Integrated-display Compouters VersaView 5400 Compact Non-display Computers VersaView 5400 Integrated-display Computers

Housing Kits

Cat. No.	Description	For Use With
6200V-DCCONN	DC Power Connector Housing Kit	VersaView 5100 Monitors VersaView 5200 Compact Non-display Computers VersaView 5200 Integrated-display Compouters VersaView 5400 Compact Non-display Computers VersaView 5400 Integrated-display Computers

Integrated Display Computers

The following tables list accessories for the 6181P integrated display computers.

Storage Drives

Cat. No.	Description	For Use With
6189V-CFSSD8GB	CompactFlash 8 GB solid-state drive	
6189V-CFSSD16GB	CompactFlash 16 GB solid-state drive	
6189V-6181TRAY	Empty 2.5" HDD Tray	
6189V-6181HDD100GB	Replacement 2.5-in. 100 GB HDD mounted in HDD Tray	6181P (Series F)
6189V-6181SSD32GB	Replacement 2.5-in. 32 GB SLC SSD mounted in SSD Tray	
6189V-6181SSD64GB	Replacement 2.5-in. 64 GB SLC SSD mounted in SSD Tray	
6189V-6181SSD256GB	Replacement 2.5-in. 256 GB MLC SSD mounted in SSD Tray	

Memory Modules

Cat No.	Description	For Use With
6189V-8GSODDR3	Replacement DDR3 Memory 2 x 4 GB SO-DIMM	6181P (Series F)
6189V-16GSODDR3	Upgrade DDR3 Memory 2 x 8 GB SO-DIMM	טוטוו (סכווכנדו)

Add-in Cards and Modules

Cat No.	Description	For Use With
6189V-PCIENET	Ethernet PCI card, 10/100/1000Mbps	
6189V-EXTPCI2	PCIe Slot Expansion Kit: Contains extended back panel and three riser cards total: 1 PCIe 4x and 1 PCI 2 PCIe 4x 2 PCI	6181P (Series F)
6189V-PCIR	PCIe Slot Legacy Kit: Riser card for 1 PCI	

Power Supply

Cat. No.	Description	For Use With
6189V-PSU6181DC	Replacement DC Power Supply	6181P (Series F) ⁽¹⁾
6189V- PSU6181AC	Replacement AC Power Supply	6181P (Series F) ⁽²⁾

⁽¹⁾ Must only be used with DC units.

Protective Screen Covers

Cat. No.	Description	Quantity	For Use With
6189V-SCRNCOVER12			6181P/F, 6181P (Series F)
6189V-SCRNCOVER15	Protective Screen Cover	10	6181P/F, 6181P (Series F) ⁽¹⁾
6189V-SCRNCOVER17			6181P/F, 6181P (Series F)

⁽¹⁾ Excludes 16:9 wide screen models.

Mounting Hardware

Cat. No.	Description	For Use With
6189V-MCLPS3	14 Replacement Mounting Clips	6181P (Series F)
6189V-BOOKBRKT	Bookshelf Bracket for Non-Display Model	6181P Non-Display (Series F)

Cables

Cat. No.	Description	For Use With	
6189V-DVICBL2	Digital video cable, 2 m (6.5 ft)	6181D (Carias E)	
6189V-DVICBL5	Digital video cable, 5 m (16.4 ft)	- 6181P (Series F)	

Adapters

Cat. No.	Description	For Use With	
6189V-DPDVI	Display Port to DVI-D Adapter	6191D (Spring E)	
6189V-DPVGA	Display Port to VGA Adapter	- 6181P (Series F)	

Replacement Parts

Cat No.	Description	For Use With
6189V-0DD	Replacement and Upgrade Kit - CD/DVD	
6189V-USBKEY	Key for front USB port	6181P (Series F)
6189V-ACCESSBOX6181	Replacement accessory box	

⁽²⁾ Must only be used with AC units.

Hazardous Location Computers

The following tables list accessories for hazardous location computers.

Memory Modules

Cat. No.	Description	For Use With
6189X-8GDDR3	8 GB DDR3 memory	6181X — Series H
6189X-16GDDR3	16 GB DDR3 memory	01017 – 2016211
6189X-4GDDR2	4 GB DDR2 memory	6181X — Series F/G

Mounting Hardware

Cat. No.	Description	Quantity
6189X-MCLPS	Mounting clips	10

Storage Drives

Cat. No.	Description	For Use With	
6189X-128GBSSD	128 GB solid-state drive	6181X — Series H	
6189X-256GBSSD	256 GB solid-state drive	01017 — 2616211	
6189V-CFSSD8GB	CompactFlash 8 GB solid-state drive	6181X — Series F/G	
6189V-CFSSD16GB	CompactFlash 16 GB solid-state drive	01017 — 261163170	

Non-display Computers

The following tables list accessories for the 6177R non-display computers.

Storage Drives

Cat. No.	Description	For Use With
6189V-35HDD500GB	3.5-in. 500 GB SATA hard disk drive	
6189V-35HDDTRAY	Empty hard disk drive tray	750R, 1450R (6177R Series C)
6189V-35HDD1TB	3.5-in 1 TB SATA hard disk drive	

Memory Modules

Cat. No.	Description	For Use With
6189V-4GDDR3	4 GB RAM upgrade, 2 x 2 GB DDR3	
6189V-8GDDR3	8 GB RAM upgrade, 2 x 4 GB DDR3	750R, 1450R (6177R Series C)
6189V-16GDDR3	16 GB RAM upgrade, 2 x 8 GB DDR3	

Add-in Cards and Modules

Cat No.	Description	For Use With
6189V-PCIENET	Ethernet PCI card, 10/100/1000 Mbps	6177R
6189V-PCIBARMM	I/O card retention bracket	6177R Machine Mount
6189V-PCIBARRM	I/O card retention bracket	6177R Rack Mount

Mounting Hardware

Cat. No.	Description	For Use With
6189V-RACKSLIDES	Rackslides for mounting computer in rack cabinet	6177R Rack Mount

Cables

Cat. No.	Description	For Use With
6189V-DVIVGA	DVI-I to VGA adapter	6177R

Industrial Monitors

The following tables list accessories for the 6176M and 6186M industrial monitors.

Power Supply

Cat. No.	Description	For Use With
6189V-MPS3	AC-to-DC power adapter	6176M, 6186M

Protective Screen Covers

Cat. No.	Description	Quantity	For Use With
6189V-SCRNCOVER12			6186M-12
6189V-SCRNCOVER15	Protective screen cover	10	6176M-15, 6186M-15
6189V-SCRNCOVER17			6176M-17, 6186M-17

Mounting Hardware

Cat. No.	Description	Quantity	For Use With
6189V-MCLPS2	Mounting Clips	12	6176M
6189V-MCLPS3	· intounting clips	14	6186M

Cables

Cat No.	Description	For Use With
6189V-DVICBL2	Digital video cable, 2 m (6.5 ft)	
6189V-DVICBL5	Digital video cable, 5 m (16.4 ft)	
6189V-TCHCBL2	Serial touch screen cable, 2 m (6.5 ft)	6176M, 6186M
6189V-VGACBL2	Analog VGA video cable, 1.8 m (6 ft)	
6189V-USBCBL2	USB touch screen cable, 1.8 m (6 ft)	

Operating System Upgrade

Cat No.	Description	For Use With
6189V-WIN10UPG	Windows 10 IoT Enterprise LTSB (64-bit) Upgrade License	6181P — Series F Only 6177R — Series C Only

Industrial Keyboards and Pointing Devices

The following table lists the keyboards and pointing devices that are available for the industrial computers.

Industrial Keyboards and Pointing Devices

Cat. No.	Description (Connection Port)	For Use With
6189V-HPMOUSE	Pointing device, SS ⁽¹⁾ (PS/2™)	
6189V-HPMOUSEP	Panel-mount pointing device, SS (PS/2)	
6189V-HPMOUSEPU	Panel-mount pointing device, SS (USB)	2 117 21 4
6189V-HPMOUSEU	Desktop mouse, SS (USB)	PanelView Plus 6, PanelView Plus 7,
6189V-KBDEPC1U	Desktop keyboard with pointing device, PC ⁽²⁾ (USB)	PanelView 5000,
6189V-KBDEPP1UC	Desktop keyboard with pointing device, PC (USB)	6181P,
6189V-KBDEPS1	Desktop keyboard with pointing device, SS (PS/2)	6181X,
6189V-KBDEPS1U	Desktop keyboard with pointing device, SS (USB)	6177R, VersaView
6189V-KBPEPS1	Panel-mount keyboard with pointing device, SS (PS/2)	Veisurien
6189V-KBPEPS1U	Panel-mount keyboard with pointing device, SS (USB)	
6189V-MOUSEU	Fully sealed, waterproof optical mouse, PC (USB)	

⁽¹⁾ SS = stainless steel

⁽²⁾ PC = polycarbonate



	_	
Industrial	(ombuter	Accessories

Notes:

ThinManager Software

ThinManager® provides software solutions for automation networks that enable secure, centralized configuration and deployment of applications and content to every PC, thin client, mobile device and user. ThinManager increases safety and security through powerful visualization and authentication features allowing you to reduce your maintenance and downtime by simplifying the management of all devices and users.

You can also go mobile with ThinManager's built-in mobility solution, Relevance®—the only location-based mobile management platform that allows applications and content to be securely delivered to specific locations within your facility and nowhere else.

FactoryTalk HMI Software

FactoryTalk® View performance and visibility HMI software, including FactoryTalk View Machine Edition, FactoryTalk View Site Edition, FactoryTalk ViewPoint, and FactoryTalk View Studio are designed with a common look, feel, and navigation to help speed HMI development and training time.

Supporting the Rockwell Automation® Integrated Architecture® platform, FactoryTalk View software is part of the scalable and unified suite of monitoring and control solutions that are designed to span machine-level applications through supervisory-level HMI applications across a network. This suite of HMI software products offers you a common development environment, application reuse, and architecture to increase productivity, reduce operation costs, and improve quality.

Combining Rockwell Automation hardware with its software provides comprehensive application support from an industry leader. For a complete list of available HMI software, visit http://www.rockwellautomation.com/rockwellsoftware.

FactoryTalk View Machine Edition Software



FactoryTalk View Machine Edition (ME) software supports both open and embedded operator interface solutions for monitoring and controlling individual machines or small processes. This software features a consistent operator interface across multiple platforms, including Microsoft Windows 8.1, 7, XP, Server, and Embedded Compact solutions. Factory Talk View ME software consists of a design and runtime environment.

FactoryTalk View Studio Software

FactoryTalk View Studio software is the design environment for creating and testing HMI applications, including graphic displays, trends, alarms, and real-time animation. Runtime files can be generated to run on a PanelView™ Plus terminal or industrial computer.

FactoryTalk View ME Station

FactoryTalk View ME Station is the runtime environment for HMI applications. FactoryTalk View ME Station is automatically installed and activated on PanelView Plus terminals. FactoryTalk View ME Station activation is required when running HMI applications on industrial computers.

FactoryTalk View ME software offers many advantages:

- Alarms to alert operators to conditions that require immediate action
- Security to restrict operator access to specific displays
- RecipePlus for machine or process recipe management
- Runtime language switching supports up to 20 languages per runtime application⁽¹⁾
- Global and predefined objects are time and memory savers
- RSLogix 5000® and Studio 5000 Logix Designer® process faceplates
- Ability to convert runtime application to design application
- Parameter passing to facilitate reuse of displays and design efficiency

FactoryTalk View Site Edition Software

FactoryTalk® View Site Edition (SE) is a supervisory-level HMI software for monitoring and controlling distributed-server/multi-user applications. It provides a comprehensive and accurate picture of operations, meeting the demands of multiple stakeholders including engineering, maintenance, operations, and production Information Technology (IT).

FactoryTalk View SE provides robust and reliable functionality in a single software package that scales from a stand-alone HMI system to a distributed visualization solution. As our customers have experienced over the past few years, FactoryTalk View SE enables you to take advantage of mobility, virtualization, and other new technologies, meeting HMI challenges in process, batch and discrete applications and delivering critical visibility when and where you need it.



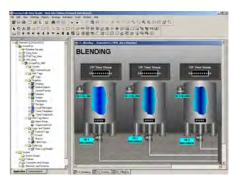
FactoryTalk View SE applications are created and tested within the FactoryTalk View Studio design environment:

- Share data and seamless integration with other FactoryTalk enabled products. The FactoryTalk Services Platform provides common services such as security, alarming, and diagnostics across products.
- Optimize plant communication with FactoryTalk Live Data and premier connectivity to Rockwell Automation controllers.
- Access tag information directly in the controller, which eliminates the need to create HMI tags.
- Configure an application from anywhere on the network and make changes to a running system with a remote, multiuser configuration capability.
- Define graphic displays once and reference them throughout a distributed system.
- Provide an audit trail of operator and alarm information in a centralized log database.
- Customize the operator experience by using client-side VBA and the exposed graphics object model.
- Maximize system availability with online creation and editing of graphics and optional server redundancy.
- TrendPro, a new trending tool, helps operators to access real time data with built-in analysis tools. The tool showcases contextualized production data by pulling from a variety of sources that were once difficult to access: FactoryTalk View SE data logs, FactoryTalk Live Data and FactoryTalk Historian data. The latest release provides operators easy, ad-hoc, drag-and-drop capabilities that bring trends front and center.

⁽¹⁾ An application can support up to 40 languages, but only 20 languages are allowed in the runtime application.

- With new tag-extended properties, developers have direct access to tag descriptions, engineering units, and min/max settings from the controller. This leaves less room for duplication errors and streamlines the design process. Additionally, the new tag-extended properties enable simplified language switching. Instead of requiring a developer to program language strings within the HMI, translated content can now be directly accessed from the controller, further saving design time.
- The new recipe manager offers an easy way to download and upload multiple machine parameters at once. The
 RecipePro+ editor includes a user-friendly interface to create and edit recipe files, and allows for importing and
 exporting files. For Rockwell Software RSView® 32 users looking to modernize their HMI SCADA, RecipePro+ will greatly
 streamline migration to FactoryTalk View SE software

FactoryTalk View Studio Software



FactoryTalk View Machine Edition and FactoryTalk View Site Edition share a common design environment called FactoryTalk View Studio for creating applications. The ability to edit and reuse projects in FactoryTalk View Studio improves portability between embedded machine and supervisory HMI systems.

With FactoryTalk View software, all products in the suite are built on the same integrated, scalable architecture. Application developers can import entire machine-level applications into supervisory-level applications or drag individual components and drop them right into supervisory projects, which saves development time and reduces engineering and training costs.

Plus, you can protect your current HMI investments by importing PanelBuilder® 32 (PanelView™) applications into FactoryTalk View ME software and RSView® 32 applications into FactoryTalk View SE software.

With FactoryTalk View Studio software, you can do the following:

- Configure one operator station or an entire distributed application from one location.
- Access tags from OPC servers throughout the system via a tag browser that presents direct controller tags and HMI tags in a logical hierarchy.
- Remotely configure RSLinx® and FactoryTalk View SE servers.
- Create displays by using a full-featured graphics editor.
- Define display test in multiple languages, allowing operators to switch the language at runtime.
- Use pre-engineered faceplates to interface with the process control functions in the Logix controllers.

FactoryTalk ViewPoint Software



An add-on to FactoryTalk View SE software and PanelView Plus 6 or 7 terminals, FactoryTalk ViewPoint software provides on-demand access to important information about your plant or process from a web browser. Plant managers, supervisors, OEMs, system integrators, and other key stakeholders can now access, monitor, and interact with plant floor operations from virtually any location. The thin-client configuration means no client software to install and maintain, which lowers the total cost of ownership:

- •Fully scalable, animated web applications viewable in the office, at home, or on the road.
- •Gives managers, OEMs, and system integrators read and write capability to both view and control real-time plant floor operations by logging in via an internet browser.
- Gain fast access to real-time information by using a standard web browser.
- Supports multiple browsers and client devices for increased flexibility.
- Lets FactoryTalk View projects be web-enabled without requiring application changes.

- Monitor and control HMI applications, perform diagnostics, and provide remote support without having to be at customer sites.
- As part of a continued focus on the mobile workforce, <u>FactoryTalk ViewPoint mobile HMI software</u> offers yet another layer of improved productivity in version 9.0. Operators are now able to acknowledge or shelve an alarm notification directly from a mobile device.

Software Comparison

Technology

Customer Requirements	FactoryTalk View Site Edition (SE)	FactoryTalk View Machine Edition (ME		
Operating systems (32-bit)	• Windows 8.1 Professional			
	Windows 8.1 Enterprise			
	- Window	ws 8 Professional		
	- Windo	ows 8 Enterprise		
		or Professional SP1 both supported		
		SP2 and 2008 R2 Standard SP2 supported		
		XP Professional SP3		
		er 2003 R2 Standard SP2		
Operating systems (64-bit)		vs 10 Professional		
		vs 10 Enterprise		
		s 8.1 Professional		
	Windows 8.1 Enterprise			
	• Windows 8 Professional			
	Windows 8 Enterprise Windows 7 Professional SP1			
	Windows / Professional SP1 Windows 7 Enterprise SP1			
	Windows 7 Ultimate SP1			
	•Windows Server 2016			
	Windows Server 2012 Standard			
	• Windows Server 2012 R2 Standard			
	• Windows Server 2008 Standard SP2			
	Windows Server 2008 R2 Enterprise SP1 or 2008 Server R2 Standard SP1			
	XP Professional 32-bit SP3 supported only, not 64 bit			
	• Windows Serve	er 2008 R2 Standard SP1		
Embedded platforms		X		
Windows domain security	х	X		
OPC/ActiveX	Х	Х		
FactoryTalk enabled	Х	Х		
Server-side VBA				
Client-side VBA	Х			

Architecture

Customer Requirements	FactoryTalk View	Site Edition	FactoryTalk View Machine Edition Machine level: single-station	
Primary application	Supervisory level: si server, multiple-clie	ngle-station or multiple- ent		
Tag-based HMI		Х	Х	
Direct referencing		Х	Х	
	Network (Distributed)	Local		

Architecture

Customer Requirements	FactoryTalk View S	ite Edition	FactoryTalk View Machine Edition
Max number of servers/clients	10/50		
FactoryTalk ViewPoint	Х	Х	x ⁽¹⁾
Thin clients (terminal services)	Х		
Multi-user development	Х		
Remote configuration at runtime	Х		
Redundancy - data server	Х		
Redundancy - HMI server	Х		

⁽¹⁾ Supported only on PanelView™ Plus 6 and PanelView™ Plus 7 terminals.

Features

Customer Requirements	FactoryTalk View Site Edition	FactoryTalk View Machine Edition
Animation ⁽¹⁾	And touch	No touch animation
Alarms	 FactoryTalk Alarms and Events HMI alarms Digital and analog Defined alarm severities Alarm log 	Tag-based (from controller) Alarm log
Data logging	 20 data log models per project Each with up to 10,000 tags Log to ODBC or proprietary database 	1 data log model per project With up to 100 tags 1,000 K records max Export to dbf
Trend version	TrendX 4.0 TrendPro	TrendX 4.0 subset
Security	Security assigned to tags, graphic displays, macros, commands, OLE objects Local or Windows security	Display-based Local or Windows security
Other features	Test run macrosDerived tagsEvent detector	Test run macros Derived tags S/BTest RunMacrosDerived Tags
Price model	Display-based pricingMultiple levels	Included with PanelView Plus 6 or display- based pricing Multiple levels for FactoryTalk View ME Station

⁽¹⁾ Includes visibility, color, fill, horizontal and vertical position, width, height, rotation, horizontal and vertical slider, and more.

Studio 5000 View Designer HMI Software

Studio 5000 View Designer® is the development environment for PanelView 5500 operator interface terminals, and is included as part of the Studio 5000 Automation Engineering and Design Environment™. This integrated environment allows engineers to enter configuration information only once and leverage it across the entire automation design system. The integration of the PanelView 5500 with Studio 5000® can help you build modern applications more easily and make data-driven decisions faster.

Using Studio 5000 View Designer with ControlLogix® controllers provides enhanced integration with features such as:

- Logix-based alarms that are automatically available on the PanelView 5500 platform. No alarm configuration is necessary in the HMI application.
- Pre-configured system banner, alarm summary, and diagnostic displays that reduce design time and offer a consistent user experience.
- High-speed HMI buttons that provide quick response and feedback for machine-jogging applications.
- Logix tag extended-property support that helps to develop richer content.
- An intuitive View Designer environment that reduces configuration time.
- Scalable vector graphics that automatically adjust objects and screens to any terminal size.
- A searchable toolbox of graphic elements with built-in animations that simplify configuration.
- Create custom, re-usable add-on graphics to more efficiently build your applications.
- Multi-language support with a language switching feature enables users to switch between languages on the PanelView 5500 to support global user needs.

Operating System and Service Pack Compatibility

This version of the Studio 5000 View Designer application has been tested on the following operating systems:

- Microsoft® Windows® 7 Professional (64-bit) with Service Pack 1
- Microsoft 7 Home Premium (32-bit) with Service Pack 1
- Microsoft Windows Server 2008 R2 Standard Edition with Service Pack 1
- Microsoft Windows 8 Professional (64-bit)
- Microsoft Windows 8.1 Professional (64-bit)
- Windows 10 Professional
- Windows 10 Enterprise
- Microsoft Windows Server 2012 Standard Edition (server version of Windows 8)

Note: While the Windows 8 and Windows 8.1 operating systems run on many touch-enabled devices, various features of the View Designer application may not be touch-enabled. Most functions are expected to work with touch, but the software has only been tested with a keyboard and mouse.

This version of the Studio 5000 View Designer application is expected to operate correctly on all other editions and service packs of the following operating systems, but has not been tested:

- Microsoft Windows 7
- Microsoft Windows Server 2008 R2
- Microsoft Windows 8
- Microsoft Windows Server 2012
- Microsoft Windows Server 2012 R2
- Windows Server 2016

Software Selection

The tables in this section provide catalog numbers and descriptions for the available HMI software.

ThinManager Software

The table lists the available configurations of ThinManager software.

ThinManager Software

Cat. No.	Description
9541-TM-005-XLR	ThinManager 5 Pack S/W
9541-TM-010-XLR	ThinManager 10 Pack S/W
9541-TM-025-XLR	ThinManager 25 Pack S/W
9541-TMM-005-XLR	ThinManager 5 Mirrored Pack S/W
9541-TMM-010-XLR	ThinManager 10 Mirrored Pack S/W
9541-TMM-025-XLR	ThinManager 25 Mirrored Pack S/W
9541-TMR-005-XLR	ThinManager 5 Redun Pack S/W
9541-TMR-010-XLR	ThinManager 10 Redun Pack S/W
9541-TMR-025-XLR	ThinManager 25 Redun Pack S/W
9541-TM-025-MPXLR	ThinManager 25 Muni-Pack S/W
9541-TMR-025-MPXLR	ThinManager 25 Redun Muni-Pack S/W

FactoryTalk HMI Software

To choose your preferred language, replace the xx in the catalog number with EN for English, DE for German, FR for French, JP for Japanese, or ZH for Chinese.

FactoryTalk View Machine Edition (ME) Software

Cat. No.	Description	
9701-VWSTMxxE	FactoryTalk View Studio for Machine Edition - Configuration software to develop and test machine level HMI applications. FactoryTalk View Machine Edition includes RSLinx® Enterprise and KEPServer Enterprise software.	

To choose your preferred language, replace the xx in the catalog number with EN for English, DE for German, FR for French, JP for Japanese, or ZH for Chinese.

FactoryTalk View Machine Edition (ME) Station

Cat. No.	Description (1) (2)		
9701-VWMR015AxxE	FactoryTalk View ME Station runtime 15 displays		
9701-VWMR030AxxE	FactoryTalk View ME Station runtime 30 displays		
9701-VWMR075AxxE	FactoryTalk View ME Station runtime 75 displays		
9701-VWMR250AxxE	FactoryTalk View ME Station runtime 250 displays RS-232 operating cable, 9-pin D-shell to 8-pin Mini DIN		

⁽¹⁾ FactoryTalk View Machine Edition Station is the Runtime environment where FactoryTalk View ME projects created with FactoryTalk View Studio software are run on any computer with a Windows operating system.

⁽²⁾ FactoryTalk View ME Station Runtime is included with all PanelView Plus 6 or PanelView Plus 7 terminals.

To choose your preferred language, replace the xx in the catalog number with EN for English, DE for German, FR for French, JP for Japanese, or ZH for Chinese.

FactoryTalk View Site Edition (SE) Software

Cat. No.	Description ⁽¹⁾		
9701-VWSTxxE	FactoryTalk View Studio for FactoryTalk View Enterprise - configuration software to develop and test machine level and supervisory level HMI applications		
9701-VWSCWAxxE	FactoryTalk View SE Client – software to view and interact with FactoryTalk View SE Servers (2)		
9701-VWSCRAxxE	FactoryTalk View SE View Client - provides read-only capabilities		
9701-VWSB015AxxE	FactoryTalk View SE Station 15 display		
9701-VWSB025AxxE	FactoryTalk View SE Station 25 display		
9701-VWSB100AxxE	FactoryTalk View SE Station 100 display		
9701-VWSB250AxxE	FactoryTalk View SE Station 250 display		
9701-VWSB000AxxE	FactoryTalk View SE Station unlimited display		
9701-VWSS025LxxE	FactoryTalk View SE Server 25 display with RSLinx® Enterprise		
9701-VWSS100LxxE	FactoryTalk View SE Server 100 display with RSLinx Enterprise		
9701-VWSS250LxxE	FactoryTalk View SE Server 250 display with RSLinx Enterprise		
9701-VWSS000LxxE	FactoryTalk View SE Server unlimited display with RSLinx Enterprise		

⁽¹⁾ FactoryTalk View Station and FactoryTalk View SE Server include RSLinx Enterprise and RSLinx Classic software, version 3.70.

FactoryTalk ViewPoint Software

Cat. No. ⁽¹⁾	Description ⁽²⁾
9522-VWP01RENE	FactoryTalk ViewPoint 1-client system
9522-VWP03RENE	FactoryTalk ViewPoint 3-client system
9522-VWP05RENE	FactoryTalk ViewPoint 5-client system
9522-VWP10RENE	FactoryTalk ViewPoint 10-client system
9522-VWP25RENE	FactoryTalk ViewPoint 25-client system
9522-VWP50RENE	FactoryTalk ViewPoint 50-client system

⁽¹⁾ Order any of these catalog numbers to use FactoryTalk ViewPoint software with FactoryTalk View SE network or local applications.

Third-party Connectivity

Cat. No.	Description
9301-OPCSRVENE	KEPServer Enterprise FactoryTalk View Site Edition and FactoryTalk View Machine Edition

⁽²⁾ FactoryTalk View SE Server stores HMI project components and serves to clients, for example, graphic displays.

⁽²⁾ FactoryTalk ViewPoint server and one client access license is included with the purchase of a PanelView Plus 6 or PanelView Plus 7 terminal. No other catalog numbers are required to use FactoryTalk ViewPoint software with PanelView Plus 6 or PanelView Plus 7 terminals.

Studio 5000 View Designer HMI Software

The table describes the available Studio 5000 View Designer software.

Studio 5000 HMI Software

Cat. No.	Description
9324-RLD200ENE	ESD – Studio 5000 Mini, English
9324-RLD200ENM	MEDIA - Studio 5000 Mini, English
9324-RLD250ENE	ESD – Studio 5000 Lite Edition, English
9324-RLD250ENM	MEDIA - Studio 5000 Lite Edition, English
9324-RLD300ENE	ESD - Studio 5000 Standard, English
9324-RLD300ENM	MEDIA - Studio 5000 Standard, English
9324-RLD600ENE	ESD - Studio 5000 Full Edition, English
9324-RLD600ENM	MEDIA - Studio 5000 Full Edition, English
9324-RLD700NXENE	ESD – Studio 5000 Professional Edition, English
9324-RLD700NXENM	MEDIA - Studio 5000 Professional Edition, English

н	IN.	ΛI	Sof	t+ι/	1/2	rΔ

Notes:

Additional Resources

These documents contain more information about related products from Rockwell Automation.

Resource	Description
PanelView 5500 Terminal Specifications Technical Data, publication <u>2715-TD001</u>	Provides technical specifications, certifications, and environmental specifications for the PanelView 5500 terminals.
ArmorView Plus 7 Installation Instructions, publication <u>2711P-IN013</u>	Provides instructions on how to install and configure the ArmorView Plus 7 components.
PanelView Plus 7 Performance Terminals Technical Data, publication <u>2711P-TD009</u>	Provides technical specifications, certifications, and environmental specifications for the PanelView Plus 7 Performance terminals.
PanelView Plus 7 Standard Terminals Technical Data, publication <u>2711P-TD008</u>	Provides technical specifications, certifications, and environmental specifications for the PanelView Plus 7 Standard terminals.
PanelView Plus 6 Specifications Technical Data, publication <u>2711P-TD005</u>	Provides technical specifications, certifications, and environmental specifications for the PanelView Plus 6 terminals.
MobileView Tethered Operator Terminal Technical Data, publication <u>2711T-TD001</u>	Provides technical specifications, certifications, and environmental specifications for the MobileView tethered operator terminals.
PanelView 800 Terminals Technical Data, publication <u>2711R-TD001</u>	Provides technical specifications, certifications, and environmental specifications for the PanelView 800 terminals.
Industrial Computers and Monitors Specifications Technical Data, publication <u>IC-TD001</u>	Provides technical specifications, certifications, and environmental specifications for the industrial computers and monitors.
PanelView Plus 6 Terminals to PanelView Plus 7 Terminals Catalog Number Conversions Migration Guide, publication <u>2711P-AP004</u>	Provides information on how to convert PanelView Plus 6 terminals to the new generation terminals: PanelView Plus 7 Performance terminals and PanelView Plus 7 Standard terminals.
Industrial Automation Wiring and Grounding Guidelines, publication 1770-4.1	Provides general guidelines on how to install a Rockwell Automation industrial system.
Product Certifications website, rok.auto/certifications	Provides declarations of conformity, certificates, and other certification details.

You can view or download publications at http://www.rockwellautomation.com/global/literature-library/overview.page.

Rockwell Automation Support

Use the following resources to access support information.

Technical Support Center	Knowledgebase Articles, How-to Videos, FAQs, Chat, User Forums, and Product Notification Updates.	www.rockwellautomation.com/knowledgebase
Local Technical Support Phone Numbers	Locate the phone number for your country.	www.rockwellautomation.com/global/support/get-support- now.page
Direct Dial Codes	Find the Direct Dial Code for your product. Use the code to route your call directly to a technical support engineer.	www.rockwellautomation.com/global/support/direct-dial.page
Literature Library	Installation Instructions, Manuals, Brochures, and Technical Data.	www.rockwellautomation.com/literature
Product Compatibility and Download Center (PCDC)	Get help determining how products interact, check features and capabilities, and find associated firmware.	www.rockwellautomation.com/global/support/pcdc.page

Documentation Feedback

Your comments will help us serve your documentation needs better. If you have any suggestions on how to improve this document, complete the How Are We Doing? form at http://literature.rockwellautomation.com/idc/groups/literature/ documents/du/ra-du002 -en-e.pdf.

Rockwell Automation maintains current product environmental information on its website at http://www.rockwellautomation.com/rockwellautomation/about-us/sustainability-

All en-Bradley, ArmorView, Compact Logix, Connected Components Workbench, Control Logix, DH+, Factory Talk, Integrated Architecture, LISTEN. THINK. SOLVE., Micro800, DH+, Factory Talk, Integrated Architecture, LISTEN. THINK. SOLVE., Micro800, DH+, Factory Talk, Integrated Architecture, LISTEN. THINK. SOLVE., Micro800, DH+, Factory Talk, Integrated Architecture, LISTEN. THINK. SOLVE., Micro800, DH+, Factory Talk, Integrated Architecture, LISTEN. THINK. SOLVE., Micro800, DH+, Factory Talk, Integrated Architecture, LISTEN. THINK. SOLVE., Micro800, DH+, Factory Talk, Integrated Architecture, LISTEN. THINK. SOLVE., Micro800, DH+, Factory Talk, Integrated Architecture, LISTEN. THINK. SOLVE., Micro800, DH+, Factory Talk, Integrated Architecture, LISTEN. THINK. SOLVE., Micro800, DH+, Factory Talk, Integrated Architecture, LISTEN. THINK. SOLVE., Micro800, DH+, Factory Talk, Integrated Architecture, LISTEN. THINK. SOLVE., Micro800, DH+, Factory Talk, Integrated Architecture, LISTEN. THINK. SOLVE., Micro800, DH+, Factory Talk, Integrated Architecture, LISTEN. THINK. SOLVE., Micro800, DH+, Factory Talk, Integrated Architecture, LISTEN. THINK. SOLVE., Micro800, DH+, Factory Talk, Integrated Architecture, LISTEN. THINK. SOLVE., Micro800, DH+, Factory Talk, Integrated Architecture, LISTEN. THINK. SOLVE., Micro800, DH+, Factory Talk, Integrated Architecture, LISTEN. THINK. SOLVE., Micro800, DH+, Factory Talk, Integrated Architecture, LISTEN. THINK. SOLVE., Micro800, DH+, Factory Talk, Integrated Architecture, LISTEN. THINK. SOLVE., Micro800, DH+, Factory Talk, Integrated Architecture, LISTEN. THINK. SOLVE., Micro800, DH+, Factory Talk, Integrated Architecture, LISTEN. THINK. SOLVE., Micro800, DH+, Factory Talk, Integrated Architecture, LISTEN. THINK. SOLVE., Micro800, DH+, Factory Talk, Integrated Architecture, LISTEN. THINK. SOLVE., Micro800, DH+, Factory Talk, Integrated Architecture, LISTEN. THINK. SOLVE., Micro800, DH+, Factory Talk, Integrated Architecture, LISTEN. THINK. SOLVE., Micro800, DH+, Factory Talk, IntegratedMicroLogix, MobileView, PLC-5, PanelBuilder, PanelView, RSLinx, RSLogix 5000, RSView, Relevance, Rockwell Automation, Rockwell Software, SLC, Studio 5000, Studio 5000 Logix Designer, Studio 5000 View Designer, ThinManager, and VersaView are trademarks of Rockwell Automation, Inc.

CIP and EtherNet/IP are trademarks of ODVA. Inc.

Microsoft and Windows are trademarks of Microsoft Corporation.

SD and SDHC are trademarks of SD-3C LLC.

Trademarks not belonging to Rockwell Automation are property of their respective companies.

www.rockwellautomation.com

Power, Control and Information Solutions Headquarters

Americas: Rockwell Automation, 1201 South Second Street, Milwaukee, WI 53204-2496 USA, Tel: (1) 414.382.2000, Fax: (1) 414.382.4444 Europe/Middle East/Africa: Rockwell Automation NV, Pegasus Park, De Kleetlaan 12a, 1831 Diegem, Belgium, Tel: (32) 2 663 0600, Fax: (32) 2 663 0640 Asia Pacific: Rockwell Automation, Level 14, Core F, Cyberport 3, 100 Cyberport Road, Hong Kong, Tel: (852) 2887 4788, Fax: (852) 2508 1846



