

**DIGITAL NAVIGATION** 

Ordering Tree nLight Platform SensorSwitch JOT Photometrics Performance Data

## **FEATURES & SPECIFICATIONS**

INTENDED USE — The BLTR Best-Value Low Profile LED Relight Assembly is a cost effective solution for renovating existing fluorescent troffer and parabolic fixtures while providing upgraded aesthetics and outstanding performance. The BLTR's popular center basket design offers a clean, versatile style, and volumetric distribution. The wide range of lumen packages and control and driver options make the BLTR a great choice for many applications including offices, schools, hospitals, retail spaces and other general lighting applications. Certain airborne contaminants can diminish integrity of acrylic. Click here for Acrylic Environmental Compatibility table for suitable uses.

**CONSTRUCTION** — Universal end brackets are constructed of 22-gauge powder-painted steel and are secured to the host fixture with provided TEKS™ screws. The driver and light engine assembly is integrated in the BTLR door assembly making this an extremely simple, time saving, relight solution. The door frame and reflector assembly is a made of cold-rolled steel and is painted after fabrication with a matte white powder paint for improved aesthetics and increased light diffusion. Diffuser trim rings provide an attractive mounting for integral sensors as well as adding a decorative element to the luminaire aesthetics.

LED boards and driver are accessible from below.

**OPTICS** — Volumetric illumination is achieved by creating an optimal mix of light to walls, partitions and vertical and horizontal work surfaces — rendering the interior space, objects and occupants in a more balanced, complimentary luminous environment. High performance extruded acrylic diffusers conceal LEDs and efficiently deliver light in a volumetric distribution. Four diffuser choices available – curved and square designs with linear prisms or a smooth frosted finish.

**ELECTRICAL** — Long-life LEDs, coupled with high-efficiency drivers, provide superior quantity and quality of illumination for extended service life. 80% LED lumen maintenance at 60,000 hours (L80/60,000). Color Variation within 3-step MacAdam ellipse (3SDCM).

Non-Configurable BLTR Relight: Generic 0-10 volt dimming driver. Dims to 10%

**Configurable BLTR Relight:** available in High Efficiency (HE) versions for applications where a lower wattage (over the standard product) is required. High Efficiency versions deliver >130 LPW and can be specified via the Lumen Package designations in the Ordering Information below.

eldoLED driver options deliver choice of dimming range, and choices for control, while assuring flicker-free, low-current inrush, 89% efficiency and low EMI.

Step-level dimming option allows system to be switched to 50% power for compliance with common energy codes while maintaining fixture appearance.

Optional integrated nLight®controls make each luminaire addressable - allowing it to digitally communicate with other nLight enabled controls such as dimmers, switches, nLight AIR RIO, RE57 occupancy sensors and photo controls. Simply connect all the nLight enabled control devices and the BLTR Relight assembly using standard Cat-5 cabling. Unique plug-and-play convenience as devices and luminaires automatically discover each other and self-commission. Lumen Management: Unique lumen management system (option N80) provides on board intelligence that actively manages the LED light source so that constant lumen output is maintained over the system life, preventing the energy waste created by the traditional practice of over-lighting. Driver disconnect provided where required to comply with US and Canadian codes.

**SENSOR**— Integrated sensor (individual control): SensorSwitch MSD7ADCX ((Passive infrared (PIR)) or MSDPDT7ADCX ((PIR/Microphonics Dual Tech (PDT)) integrated occupancy sensor/automatic dimming photocell allows the luminaire to power off when the space is unoccupied or enough ambient light is entering the space. See page 5 for more details on the integrated sensor.

Integrated Sensor (nLight Wired Networking): This sensor is nLight-enabled, meaning it has the ability to communicate over an nLight network. When wired, using CAT-5 cabling, with other nLight-enabled sensors, power packs, or WallPods, an nLight control zone is created. Once linked to a Gateway, directly or via a Bridge, the zone becomes capable of remote status monitoring and control via SensorView software. See page 6 for the nLight sensor options.

Integrated Smart Sensor (nLight Air Wireless Platform): The rES7 sensor is nLight AIR enabled, meaning it has the ability to communicate over the wireless nLight control platform. It is available with an automatic dimming photocell, and either a digital PIR or microphonics (PDT) dual technology occupancy sensor. It pairs to other luminaires and wall switches through our mobile app, CLAIRITY™, which allows for simple sensor adjustment. See page 6 for more details on the Integrated Smart Sensor.

Integrated Wireless Sensor (single room control): SensorSwitch VERTEX JOT or JOTVTX15 luminaire-embedded occupancy and ambient light sensor allows the luminaire to power off when the space is unoccupied or when enough ambient light is entering the space. See page 4 for more details on the integrated wireless sensor.

**INSTALLATION** — After existing fluorescent components are removed from the host housing, universal end brackets are secured in place with TEKS<sup>TM</sup> screws. The BLTR's integrated driver and light engine door assembly can then be hinged to the universal end brackets and will hang in place for completion of assembly plug-in wiring. Rotate the doorframe assembly closed and pivot the cam latches to secure the doorframe in place. Suitable for damp location installations. Damp location not available with sensor versions.

**LISTINGS** — UL/cUL Listed for use in fluorescent light fixtures. Installing Relight assemblies per instructions will not impact existing fixture UL listing. Tested to LM80 standards.

DesignLights Consortium® (DLC) Premium qualified product and DLC qualified product. Not all versions of this product may be DLC Premium qualified or DLC qualified. Please check the DLC Qualified Products List at <a href="https://www.designlights.org/QPL">www.designlights.org/QPL</a> to confirm which versions are qualified.

**BUY AMERICAN ACT** — Product with the BAA option is assembled in the USA and meets the Buy America(n) government procurement requirements under FAR, DFARS and DOT regulations. Please refer to <a href="https://www.acuitybrands.com/buy-american">www.acuitybrands.com/buy-american</a> for additional information.

**WARRANTY** — 5-year limited warranty. This is the only warranty provided and no other statements in this specification sheet create any warranty of any kind. All other express and implied warranties are disclaimed. Complete warranty terms located at: <a href="https://www.acuitybrands.com/support/warranty/terms-and-conditions">www.acuitybrands.com/support/warranty/terms-and-conditions</a>

**NOTE**: Actual performance may differ as a result of end-user environment and application. All values are design or typical values, measured under laboratory conditions at 25 °C. Specifications subject to change without notice.

atalog lumber
lotes
уре

**BLTR Relight Series** 





2' x 4' Relight LED



















Specifications

Length: 47.8 (121.4) Width: 23.9 (60.7) Depth: 2.75 (6.9) Weight: 16.25 (41.2)

All dimensions are inches (centimeters) unless otherwise specified.

## **Embed nLight controls today. Prepare for tomorrow.**

# Now

User-friendly install



Enhanced energy savings



Code compliance

### **Tomorrow**



Scalability



Space configuration



Future-ready

# **\*\*** Capable Luminaire

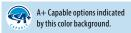
This item is an A+ capable luminaire, which has been designed and tested to provide consistent color appearance and out-of-the-box control compatibility with simple commissioning.

- All configurations of this luminaire meet the Acuity Brands' specification for chromatic consistency
- This luminaire is part of an A+ Certified solution for nLight<sup>®</sup> control networks when ordered with drivers marked by a shaded background\*
- This luminaire is part of an A+ Certified solution for nLight control networks, providing advanced control functionality at the luminaire level, when selection includes driver and control options marked by a shaded background\*

To learn more about A+, visit www.acuitybrands.com/aplus.

\*See ordering tree for details.

COMMERCIAL INDOOR 2BLTR-2X4



**ORDERING INFORMATION** 

Lead times will vary depending on options selected. Consult with your sales representative.

**Example:** 2BLT4R 40L ADP EZ1 LP840

2BLT4R Series	Trim Type/ Air Function	Lumens <sup>2</sup>	Diffuser	Voltage	Driver	Color temperature
2BLT4R 2X4 BLTR	(blank) Standard white two- piece flanged bracket  A Standard two-piece flanged bracket painted black to match parabolic / air-handling reveals  F Flangeless two-piece bracket for installation in drywall / "hard lid" ceilings  LPB One-piece low profile bracket for installation in some obstructed housings (consult factory) (see pg. 4)	Standard efficiency (>125 LPW)         High efficiency ³ (>130 LPW)           30L 3000         30LHE 3000           40L 4000         40LHE 4000           48L 4800         48LHE 4800           60L 6000         60LHE 6000           72L 7200         72LHE 7200           85LHE 8500	ADP Curved, linear prisms ADSM Curved, smooth SDP Square, linear prisms SDSM Square, smooth Diffusers w/ trim rings ADPT Curved, linear prisms ADSMT Curved, smooth SDPT Square, linear prisms SDSMT Square, smooth	(blank) MVOLT 120 120V 277 277V 347 347V <sup>4,5</sup>	EZ1 eldoLED dims to 1% (0-10 volt dimming)  GZ1 Dims to 1% (0-10V dimming) <sup>6</sup> GZ10 Dims to 10% (0-10V dimming) <sup>6</sup> SLD Step-level dimming <sup>7</sup>	LP830 82CRI, 3000 K LP835 82CRI, 3500 K LP840 82CRI, 4000 K LP850 82CRI, 5000 K LP930 90CRI, 3000K LP935 90CRI, 3500K LP940 90CRI, 4000K LP950 90CRI, 5000K

nLight Interface	Control <sup>9</sup>					by Mode	Options	
nLight Wired       (blank)     no nLight* interface       N80     nLight with 80% lumen	nLight Wired (blank) NES7	No sensor control nLight™ nES 7 PIR integral occupancy sensor¹¹	Individual Co MSD7ADCX	ntrol PIR integral occupancy sensor with automatic	NOC	Occupancy sensor disabled 13	BDP EL7L	Disconnect Plug 700 lumen battery pack (Noncompliant with CA T20) <sup>16</sup>
nanagement  N80EMG nLight with 80% lumen management.For use with generator supply EM power <sup>8</sup> N100 nLight without lumen	NESPDT7  NES7ADCX  NESPDT7ADCX	nLight™ nES PDT 7 dual technology integral occupancy control <sup>11</sup> nLight™ nES 7 ADCX PIR integral occupancy sensor with automatic dimming photocell <sup>11</sup> nLight™ nES PDT 7 dual technology integral occupancy sensor with automatic dimming photocell <sup>11</sup>	MSDPDT7ADCX	dimming control photocell <sup>12</sup> PDT integral occupancy sensor with automatic dimming control			EL14L E10WLCP	1400 lumen battery pack (Noncompliant with CA T20) <sup>16</sup> EM Self-Diagnostic battery pack, 10W Constant Power,
management  N100EMG nLight without lumen management. For use with generator supply EM power <sup>8</sup>	nLight Wirel RES7 RES7PDT	nLight Wireless  ES7		photocell <sup>12</sup> Wireless room control with "Just One Touch" pairing <sup>19</sup>			BGTD GLR	(Certified in CA Title 20 MAEDBS) <sup>15</sup> Bodine Generator Transfer Device <sup>14</sup> Fast-blowing fuse <sup>15</sup>
nLight Wireless (blank) no nLight ® interface  NLTAIR2 nLight AIR Generation 2 enabled 9	RIO RES7EM RES7PDTEM	occupancy sensor and automatic dimming photocell <sup>18</sup> nLight AIR radio module without sensor <sup>18</sup> nLight AIR PIR integral occupancy sensor with automatic dimming photocell and UL924 Emergency Operation, via power interrupt detection <sup>18</sup> nLight AIR microphonics dual technology occupancy sensor with automatic dimming photocell and UL924 Emergency Operation, via power interrupt detection <sup>18</sup> nLight AIR radio module less sensor, with UL924	JOTVTX15	Wireless occupancy sensor with "Just One Touch" pairing <sup>19</sup>			GMF NPLT FAO BAA JP2O	Slow-blowing fuse <sup>15</sup> Narrow pallet Field adjustable output <sup>17</sup> Buy America(n) Act Compliant Job Pack

- Consult factory for airflow data.
- Approximate lumen output.
  All versions may not achieve 130+ LPW. Refer to photometry on www.acuitybrands.com.
- Not available with EL7L or EL14L battery packs.
- 347 not available with SLD.
- GZ1, GZ10 not available with any Control or Sensor options. Not available with N80, N80EMG, N100, N100EMG, NLTAIR2, or occupancy control.
- nLight EMG option requires a connection to existing nLight network. Power is provided from a separate N80 or N100 enabled
- Must order with RES7, RES7PDT, or RIO sensor. Only available with EZ1 driver.

- Must specify diffuser with trims rings. See sensor options on page 4.
   Requires N80, N80EMG, N100, or N100EMG.
   Only available with EZ1 driver option. 0-10v dimming wires not accessible via access plate. Not available with Controls options.
- 13 Can only be ordered in conjunction with EZ1, NLTAIR2, RES7/
  RES7PDT. Occupancy sensor disabled at factory but can be reenabled upon commissioning.
  14 Requires BSE labeling. Consult factory for options.
  15 Must specify voltage, 120 or 277 with GLR & GMF fusing.
  16 GZ1 and GZ10 driver not available with battery pack when
  specifying 72LHE for SSLHE lumen options. Must use EZ1 driver.
  17 Consult factory.

- Consult factory.

   See UL924 Sequence of Operation instruction on page 3. When combined with the EZ1 option, can be used as a normal power sensing device for nLight AIR devices and luminaires with EM emergency options.

   West A 10 diameter control not available. Not available with
- 19 Wired 0-10v dimming control not available. Not available with nLight Interface or Controls options. Not available with NOC, SLD, BGTD, or FAO. Must specify diffuser with trim rings.

## **Multiple Diffuser Options**



## **Non-Configurable BLTR**

Non-Configurable BLTR													
Stock	Catalog Description*	UPC	Lumens	Wattage	LPW	Color Temperature	Voltage	Pallet Qty					
Stock	2BLT4R 40L ADP LP835	190887550948	3960	32	124	3500K/80 CRI	120-277	26					
	2BLT4R 40L ADP LP840	190887550979	4023	32	127	4000K/80 CRI	120-277	26					
	2BLT4R 46L ADP LP835	190887550993	4520	38	118	3500K/82 CRI	120-277	26					
	2BLT4R 46L ADP LP840	190887551006	4620	38	121	4000K/82 CRI	120-277	26					

#### **UL924 Sequence of Operation**

The below information applies to all nLight AIR devices with an EM option.

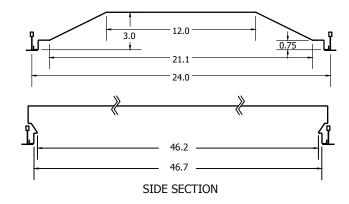
- EM devices will remain at their high-end trim and ignore wireless lighting control commands, unless a normal-power-sensed (NPS) broadcast is received at least every 8 seconds.
- Using the CLAIRITY+ mobile app, EM devices must be associated with a group that includes a normal power sensing device to receive NPS broadcasts.
- Only non-emergency rPP20, rLSXR, rSBOR, rSDGR, and nLight AIR luminaires with version 3.4 or later firmware can provide normal power sensing for EM devices. See specification sheets for control devices and luminaires for more information on options that support normal power sensing.

## **Accessories & Replacement Parts**

Replacement Parts: Order as separate catal	og number.
2DBLTR48 ADP LENS ASSEMBLY	2x4 ft. replacement lens (trims included)
2DBLTR48 SDP LENS ASSEMBLY	2x4 ft. replacement lens (trims included)
2DBLTR48 ADSM LENS ASSEMBLY	2x4 ft. replacement lens (trims included)
2DBLTR48 SDSM LENS ASSEMBLY	2x4 ft. replacement lens (trims included)
2DBLTR48 ADPT LENS ASSEMBLY	2x4 ft. replacement lens (trims included)
2DBLTR48 SDPT LENS ASSEMBLY	2x4 ft. replacement lens (trims included)
2DBLTR48 ADSMT LENS ASSEMBLY	2x4 ft. replacement lens (trims included)
2DBLTR48 SDSMT LENS ASSEMBLY	2x4 ft. replacement lens (trims included)
2DBLTR48 ADPT SENSOR LENS ASSEMBLY	2x4 ft. replacement lens (trims included)
2DBLTR48 SDPT SENSOR LENS ASSEMBLY	2x4 ft. replacement lens (trims included)
2DBLTR48 ADSMT SENSOR LENS ASSEMBLY	2x4 ft. replacement lens (trims included)
2DBLTR48 SDSMT SENSOR LENS ASSEMBLY	2x4 ft. replacement lens (trims included)
U10530A	2x4 ft. replacement troffer trim strip
RK8BDP 2P U	Disconnect Plug (BDP), 2 Pole, Package of 1
RK8BDP 3P U	Disconnect Plug (BDP), 3 Pole, Package of 1
RK8BDP 2P J10	Disconnect Plug (BDP), 2 Pole, Package of 10
RK8BDP 2P J40	Disconnect Plug (BDP), 2 Pole, Package of 40

## **Fit & Compatibility**

The 2BLT4R Relight Assembly was designed to upgrade recessed 2x4 fixtures, including most parabolic and lensed troffers from all major manufacturers. Dimensional requirements are below, but Lithonia Lighting recommends a trial installation prior to purchasing project quantities.



## **Emergency Battery Pack Options - Field Installable**

Battery Model Number	Wattage	Runtime (Minutes)	Lumen Output* @ 120 Lumens/Watt	Other
ILB CP07 2H A	7W	120	840	Storm Shelter / 2 Hour Runtime
ILB CP10 A	10W	90	1200	
ILBLP CP10 HE SD A	10W	90	1200	Title 20, Self Diagnostic
ILB CP10 HE AELR A	10W	90	1200	Title 20; Enabled with Self Testing, Automated Reporting (STAR)
ILBLP CP15 HE SD A	15W	90	1800	Title 20, Self Diagnostic
ILB CP20 HE A	20W	90	2400	Title 20
ILB CP20 HE SD A	20W	90	2400	Title 20, Self Diagnostic

All the above are UL Listed products that are certified for field install external/remote to the fixture.

\*Minimum delivered lumen output to assist in product selection for increased fixture mounting height.

The CP10 delivered emergency illumination outperforms legacy 1400 lumen fluorescent emergency ballast.

Please contact us at <a href="mailto:productsupportemergency@acuitybrands.com">productsupportemergency@acuitybrands.com</a> for any Emergency Battery related questions.





## **Field Installed Emergency LED Driver**



ILB CP10 HE AELR A

#### **Compliance Just Got Easier!**

Emergency Lighting with Self Testing Automated Reporting (STAR), enables self-testing and automated reporting to aid in life safety code compliance. Emergency lighting equipment enabled with STAR, automatically conducts the required monthly and annual tests, logs results within the units, and wirelessly communicates test data on demand to the CLARITY+ mobile app. Leave the ladders, disruptions and written records behind with emergency lighting solutions with STAR!

Life Safety Code (NFPA101)
Testing & Reporting Requirements







## **Application Guide**

**2BLT4R** — Typically used for lensed troffer installations. Assembly contains white end brackets and is supplied with white trim strips for use in closing gaps down fixture sides (installer's choice - not required). \*Note: This kit will fit in Lithonia's Avante non-air fixture.



**2BLT4R A** — Typically used for parabolic installations with black reveal. Assembly contains black end brackets  $to \, match \, black \, reveal \, around \, host \, housing. \, Does \, not \, interfere \, with \, host \, housing \, air \, supply/return \, if \, present \, and \, reveal \, around \, host \, housing. \, Does \, not \, interfere \, with \, host \, housing \, air \, supply/return \, if \, present \, around \, host \, housing \, air \, supply/return \, if \, present \, around \, host \, housing \, air \, supply/return \, if \, present \, around \, host \, housing \, air \, supply/return \, if \, present \, around \, host \, housing \, air \, supply/return \, if \, present \, around \, host \, housing \, air \, supply/return \, if \, present \, around \, host \, housing \, air \, supply/return \, if \, present \, around \, host \, housing \, air \, supply/return \, if \, present \, around \, host \, housing \, air \, supply/return \, if \, present \, around \, host \, housing \, air \, supply/return \, if \, present \, around \, host \, housing \, air \, supply/return \, if \, present \, around \, host \, housing \, air \, supply/return \, if \, present \, around \, host \, housing \, air \, supply/return \, if \, present \, around \,$ (along fixture sides).



#### BLTR Bracket "fit" recommendations

	-15/ <sub>16</sub> 1	9/16*		Corner Clip Side Rali Shalkasi			
Ceiling type	15/16" T-grid	9/16" T-grid	Narrow Screw-slot	Hard Ceiling w/ "Lay-In" style plaster frame (drywall grid adapter)	Hard Ceiling with Integral drywall mounting ('swing gate' housing)	1x1 hard tile ceiling	Deep louver riser ("renovator" parabolic)
Recommended BLTR bracket type	Standard	Standard	F bracket *	Standard	F bracket	F bracket	LPB bracket



## BLTR "F" bracket vs. standard

Because the "F" bracket does not have the standard T-grid return flange, it can be used in many hard ceiling / drywall frame installations where the standard bracket would be obstructed.

This "F" bracket can also often be used in narrow screw-slot grid ceilings.


#### Replacement / Trial parts

 
 To order BLTR "F" 2pc end bracket replacement (shipped as assembled pairs):

 2 xd =
 Cl code "254PVS
 2BLTRF FLANGE BRKT ASSEMBLY (qty 1 req. per kit)

 2 x2 =
 Cl code "254PVS
 2BLTRF FLANGE BRKT ASSEMBLY (qty 1 req. per kit)
 CI code \*255SWN BLTRF FLANGE BRKT ASSEMBLY (qty 1 req. per kit)

#### Differences between standard BLTR 2pc bracket and LPB 1-piece low profile bracket



## **JOT Wireless**



#### SensorSwitch JOT Enabled Wireless Solution

Designed with contractors in mind, the SensorSwitch JOT enabled wireless solution offers a straightforward approach to the installation and pairing of lighting fixtures and controls. Absolutely no 0-10V control wires and no mobile apps are needed with JOT enabled products, allowing for lightning speed installation right out of the box.

- 1. Power: Install JOT enabled fixtures and controls as instructed.
- Pair: Insert the pairing tool into the pinhole on the wall switch; press and hold any button for 6 seconds.
   Play: Once paired, each fixture will individually dim down to 10% brightness. All products will be fully functional.

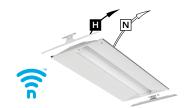


## nLight Platform

nLight embedded fixtures offer:	Customers get:				
Manual Dimming	Convenience and visual comfort for occupants				
Motion Sensing and/or Daylight Harvesting	Energy savings and code compliance				
Fixture or Group Level Control	Ability to configure lighting to the space requirements				
Flexibility	Ease of fixture moves, adds and changes				
Wireless Wall Switch (nLight AIR Only)	Ease and flexibility of placement				
Astronomical and Time of Day Scheduling	Energy savings and building security				
Scalable Solution	nLight controls to grow with your business				
Future-Ready	nLight platform to set foundation for future upgrades and capabilities				

## **nLight Air Wireless**





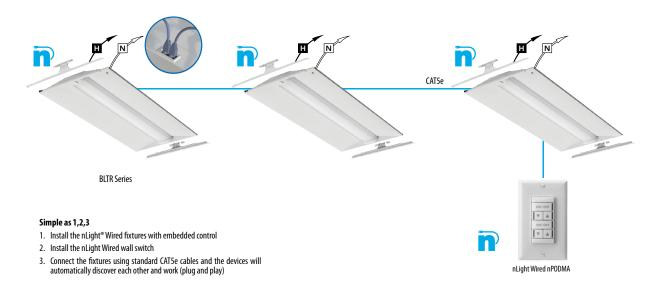
#### Simple as 1,2,3

- 1. Install the nLight® AIR fixtures with embedded smart sensor
- 2. Install the wireless battery-powered wall switch
- 3. With CLAIRITY app, pair the fixtures with the wall switch and if desired, customize the sensor settings for the desired outcome





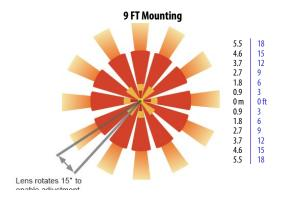
## **nLight Wired Networking**



	Sensor Options										
0	Automatic	Occupano	y Sensing	nLight Wired	nLight AIR						
Option	Dimming Photocell	PIR	PDT	Networking	Networking						
MSD7ADCX	Х	Х									
MSDPDT7ADCX	Х		Х								
NES7		Х		Х							
NES7ADCX	Х	Х		Х							
NESPDT7			Х	Х							
NESPDT7ADCX	Х		Х	Х							
RES7	X	Х			Х						
RESPDT7	Х	Х	Х		Х						

#### Sensor Coverage Pattern Mini 360° Lens

- Recommended for walking motion detection from mounting heights between 8 ft (2.44 m) and 20 ft (6.10 m)
- Initial detection of walking motion along sensor axes at distances of 2x the mounting height up to 15 ft (4.57 m) and
- 1.75x up to 20 ft (6.10 m).
- Provides 12 ft (3.66 m) radial detection of small motion when mounted at 9 ft (2.74 m)
- Initial detection will occur earlier when walking across sensor's field of view than when walking directly at sensor



#### **Integrated Sensor with Individual Control**

The MSD7ADCX PIR occupancy sensor/automatic dimming photocell is ideal for areas without obstructions and where daylight harvesting may be desired. Suggested applications include, but not limited to, hallways, corridors, storage rooms, and breakrooms or other areas where people are typically moving.

The MSDPDT7ADCX PIR/Microphonics Dual Tech occupancy sensor/automatic dimming photocell is ideal for areas with obstructions and where daylight harvesting is desired. Suggested applications include, but not limited to, open offices, private offices, classrooms, public restrooms, and conference rooms.

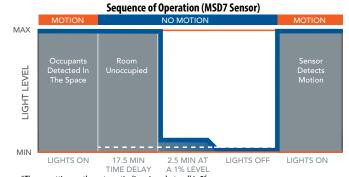
#### nLight AIR Wireless

nLight AIR is the ideal solution for retrofit or new construction spaces where adding additional wiring can be labor intensive and nLight AIR is available with or without an integral sensor. The integrated rES7 or rES7PDT smart sensors are part of each luminaire in the nLight AIR network, which can be grouped to control multiple luminaires. The granularity of control with the digital PIR occupancy detection and daylight sensing makes a great solution for any application.

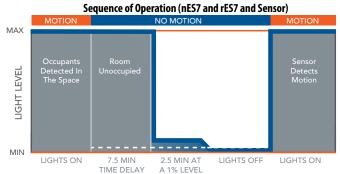
### nLight Wired Networking

The nES 7 is ideal for small rooms without obstructions or areas with primarily walking motion. Ideal areas include hallways, corridors, storage rooms, and breakrooms. Additionally, the nES7ADCX includes an integrated photocell, which enables daylight harvesting controls.

For areas like restrooms, private offices, open offices, conference rooms or any space with obstructions, the nES PDT 7 dual technology sensor is recommended. The nES PDT 7 utilizes both PIR (passive infrared) and Microphonics technologies to detect occupancy. Additionally, the nESPDT7ADCX includes an integrated photocell, which enables daylight harvesting controls which is ideal for areas where windows are present.



\*The presetting on the automatic dimming photocell is 5fc.

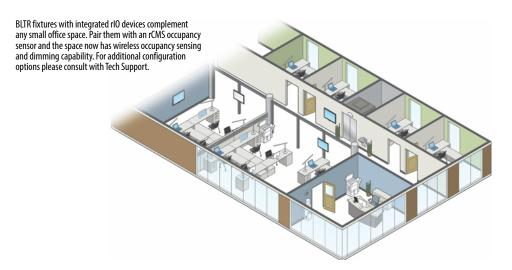


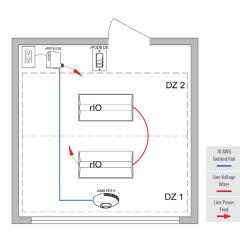
<sup>\*</sup>The presetting on the automatic dimming photocell is 5fc (NES7) and 10fc (RES7).

## **Controls Accessories**

#### **nLight® Wired Control Accessories:**Order as separate catalog number. Visit www.acuitybrands.com/products/controls/nlight. WallPod stations Model number **Occupancy sensors** Model number 0n/0ff nPODMA [Color] Small motion 360°, ceiling (PIR / dual tech) nCM 9 RJB / nCM PDT 9 RJB On/Off & raise/lower nPODMA DX [Color] Large motion 360°, ceiling (PIR / dual tech) nCM10 RJB / nCM PDT 10 RJB Graphic touchscreen nPOD TOUCH [Color] Wall switch with raise/lower nWSX PDT LV DX [color] Photocell controls Model number Cat-5 cable (plenum rated) Model number Full range dimming nCM ADCX RJB 10' cable CAT5 10FT J1 30' cable CAT5 30FT J1

# NLight® AIR Control Accessories: Order as separate catalog number. Visit www.acuitybrands.com/products/controls/nlightair. Wall switches On/Off single pole On/Off two pole On/Off & raise/lower single pole On/Off & raise/lower two pole On/Off & raise/lower two pole On/Off & repode repode





rCMS <sup>1</sup>						Example: RCMS PDT 10 AR G2						
Series / Detection		Power Supply <sup>1</sup>		Occupancy Detection		Lens	Lens (Required)		Operating Mode		ration	
RCMS	nLight AIR occupancy and daylight sensor	[blank] PS 150	Power Supply ordered separately Standard 150 mA Power Supply	[blank] PDT	PIR Detection Dual Tech PIR/ Microphonics	10 9 6	Large Motion/ Extended Range 360° Small Motion/ Extended Range 360° High Bay 360° Lens	[BLANK] AR	None Auxiliary Relay	G2	Generation 2 compatibility	

#### Notes

1 RCMS requires low voltage power from either RPP20 DS 24V G2 or PS150.







nLight WIRED NPOD UNITOUCH



nLight WIRED nPODMA DX



nLight AIR rPODBA



**BLTR with rIO** 





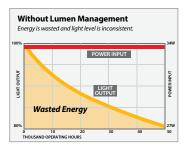


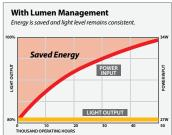
**rPODBA** 

RCMS

## **Constant Lumen Management**

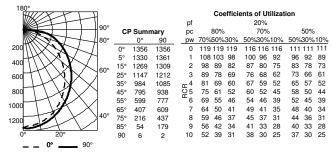
 $Enabled \ by \ the \ embedded \ nLight \ control, the \ BLT \ actively \ tracks \ its \ run-time \ and \ manages \ its \ light \ source \ such \ that$ constant lumen output is maintained over the system life. Referred to as lumen management, this feature eliminates the energy waste created by the traditional practice of over-lighting.





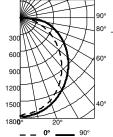
## **PHOTOMETRICS**

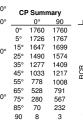
## 2BLT4R 40L ADP LP835, 3945 delivered lumens



Zonal Lumen Summary										
Zone	Lumens	% Lamp	% Fixture							
0° - 30°	1037	26.3	26.3							
0° - 40°	1686	42.7	42.7							
0° - 60°	2970	75.3	75.3							
0° - 90°	3947	100.0	100.0							
90° - 180°	0	0.0	0.0							
0° - 180°	3947	100.0	100.0							

#### 2BLT4R 48L ADP LP835, 5121 delivered lumens





			,,,,,		•						
pf				2	20%						
рс	80% 70%50%30%				70%			50%			
pw				50%	30%	10%	50%	30%	10%		
0	119	119	119	116	116	116	111	111	111		
1	108	103	98	100	96	92	96	92	89		
2	98	89	82	87	80	75	83	78	73		
3	89	78	69	76	68	62	73	66	61		
<del>-</del> 4	81	69	60	67	59	52	65	57	52		
HZ5	75	61	52	60	52	45	58	50	44		
<sup>L</sup> 6	69	55	46	54	46	39	52	45	39		
7	64	50	41	49	41	35	48	40	34		
8	59	46	37	45	37	31	44	36	31		
9	56	42	34	41	33	28	40	33	28		
10	52	39	31	38	30	25	37	30	25		

Coefficients of Utilization

Zor	nal Lumei	n Summa	ry
Zone	Lumens	% Lamp	% Fixture
0° - 30°	1346	26.3	26.3
0° - 40°	2188	42.7	42.7
0° - 60°	3856	75.3	75.3
0° - 90°	5123	100.0	100.0
90° - 180°	0	0.0	0.0
0° - 180°	5123	100.0	100.0

#### FAO SETTINGS (Field Adjustable Output)

	0-10 Voltage Dimmer	% Lumen Output (approximate)	% Wattage (approximate)
Step 8	Full Output	100%	100%
Step 7	9.0 VDC	98%	100%
Step 6	8.0 VDC	88%	86%
Step 5	7.0 VDC	86%	82%
Step 4	6.0 VDC	82%	80%
Step 3	5.0 VDC	76%	75%
Step 2	4.0 VDC	71%	72%
Step 1	3.0 VDC	67%	71%



Simple adjustment of output through the use of a flat head screwdriver.

	Performa	nce Data	
Lumen Package	Lumens	Input Watts	LPW
30L ADP LP830	2832	23	125
30L ADP LP835	2932	23	129
30L ADP LP840	2979	23	131
30L ADP LP850	3064	23	135
40L ADP LP830	3825	31	123
40L ADP LP835	3960	31	128
40L ADP LP840	4023	31	130
40L ADP LP850	4138	31	134
48L ADP LP830	4743	38	126
48L ADP LP835	4910	38	130
48L ADP LP840	4989	38	133
48L ADP LP850	5131	38	136
60L ADP LP830	5753	46	124
60L ADP LP835	5956	46	128
60L ADP LP840	6051	46	130
60L ADP LP850	6224	46	134
72L ADP LP830	6928	59	118
72L ADP LP835	7173	59	122
72L ADP LP840	7287	59	124
72L ADP LP850	7495	59	128

HE Performance Data				
Lumen Package	Lumens	Input Watts	LPW	
30LHE ADP LP830	2971	22	133	
30LHE ADP LP835	3076	22	138	
30LHE ADP LP840	3125	22	140	
30LHE ADP LP850	3214	22	144	
40LHE ADP LP830	3906	29	134	
40LHE ADP LP835	4044	29	138	
40LHE ADP LP840	4109	29	141	
40LHE ADP LP850	4226	29	145	
48LHE ADP LP830	4561	34	135	
48LHE ADP LP835	4722	34	139	
48LHE ADP LP840	4798	34	142	
48LHE ADP LP850	4935	34	146	
60LHE ADP LP830	5636	43	132	
60LHE ADP LP835	5835	43	137	
60LHE ADP LP840	5928	43	139	
60LHE ADP LP850	6098	43	143	
72LHE ADP LP830	6836	52	132	
72LHE ADP LP835	7078	52	137	
72LHE ADP LP840	7191	52	139	
72LHE ADP LP850	7396	52	143	
85LHE ADP LP830	7801	61	127	
85LHE ADP LP835	8076	61	131	
85LHE ADP LP840	8205	61	133	
85LHE ADP LP850	8440	61	137	